


CONSISTENCY

IS THE KEY TO SUCCESS.



FINANCIAL SUMMARY

10 Years' Performance

₹ In lakhs

CAPITAL ACCOUNT

	2008-09	2009-10	2010-11	2011-12	2012-13	2013-14	2014-15	2015-16	2016-17	2017-18
Share Capital	139	139	418	418	418	418	418	1,253	1,253	1,253
Reserves	4,282	5,241	5,716	6,503	7,145	8,171	9,672	10,958	12,802	13,709
Borrowings	43	301	696	702	52	-	-	211	-	244
Gross Block	1,465	1,559	1,786	1,936	2,294	2,387	2,295	3,361	3,364	2,640
Net Block	917	902	1,028	1,095	1,308	1,233	982	1,850	1,759	2,262

REVENUE ACCOUNT

	2008-09	2009-10	2010-11	2011-12	2012-13	2013-14	2014-15	2015-16	2016-17	2017-18
Total Revenue	12,227	17,323	17,903	22,908	24,490	27,055	28,874	32,973	22,454	24,863
Profit before Depreciation & Tax	1,438	1,870	1,861	1,937	1,935	2,722	3,513	4,020	2,955	2,525
Profit before Tax	1,325	1,754	1,751	1,805	1,768	2,548	3,186	3,794	2,759	2,342
Profit After Tax	872	1,255	1,229	1,285	1,253	1,759	2,199	2,580	2,005	1,651
Earnings per Share (₹)	31.31	45.07	14.71	15.38	15.01	21.06	26.00	10.30	8.00	6.59
Dividend per Share (₹)	11.50	10.00	5.00	5.50	6.00	7.75	7.00	2.50	2.50	2.75

Notes:

- 1) EPS & DPS reported w.e.f. FY 2015-16 is after giving effect to Bonus Issue of Shares in the ratio of 2:1 i.e. 2 Bonus Shares for each Equity Share held.
- 2) Figures for the FY 2016-17 and FY 2017-18 is reported as per Ind AS requirements.
- 3) Gross Block reported above for the FY 2017-18 is as per Ind AS transition provision, however comparable value of Gross Block as per old IGAAP is ₹ 4,050/- Lakhs
- 4) Reconciliation of Net Profit and EPS as per Ind AS and IGAAP

Particulars	12 months ended 31/03/2018	12 months ended 31/03/2017	
Profit before tax as per Ind AS (as per above results)	2,341.71	2,758.60	
Add/ less :-			
Mark to market loss/ (gain) on Investment in mutual funds	222.25	(246.71)	
Employee benefit Ind AS	-	(0.50)	
Profit before tax as per old IGAAP	2,563.96	2,511.39	
Provision for Tax as per above results	690.47	753.54	
Profit after Tax as per old IGAAP	1,873.49	1,757.85	
Earning Per Share (as per old IGAAP)	7.48	7.02	
Earning Per Share (as per Ind AS)	6.59	8.00	

CONTENTS

Particulars	Page Nos.
Corporate Information	2
Route Map for AGM Venue	3
List of Board of Directors	4
List of Senior Management and Key Managerial Personnel	6
Notice	7
Directors' Report	16
Management Discussion and Analysis	42
Corporate Governance Report	45
Certificate on Corporate Governance	58
Independent Auditor's Report	59
Balance Sheet as on March 31, 2018	66
Statement of Profit and Loss for the year ended on March 31, 2018	67
Cash Flow Statement	68
Notes to Financial Statements	71
Attendance Slip and Proxy Form	-



ANUH PHARMA LTD.

CIN: L24230MH1960PLC011586

Fifty-Eighth Annual Report of the Board of Directors with the Audited Statement of Accounts for the year ended March 31, 2018

Board of Directors : Mr. Jasvantlal Shah Chairman - Independent and (DIN: 00372600)

Non-Executive Director

Mr. Bipin Shah Managing Director - Executive Director (DIN: 00083244) Mr. Lalitkumar Shah Non-Executive Director (DIN: 00396345) Mr. Bharat Shah Non-Executive Director (DIN: 00083354) Mr. Dilip Shah Independent and Non-Executive Director (DIN: 01989812) Mr. Arun Todarwal Independent and Non-Executive Director (DIN: 00020916) Mr. Sandeep Joshi Independent and Non-Executive Director (DIN: 00516409) Ms. Rajeshree Gor Non-Executive Director (DIN: 06873519) Mr. Samir Shah Non-Executive Director (DIN: 00157396) Mr. Ketan Shah Non-Executive Director (DIN: 00083326) Mr. Ritesh Shah Whole Time Director & CEO (DIN: 02496729) Mr. Vivek Shah Whole Time Director & CEO (R&D) (DIN: 02878724)

Chief Financial Officer : Mr. Darshan Rampariya

Company Secretary : Ms. Ashwini Ambrale & Compliance Officer

Auditors : M/s. Jayantilal Thakkar & Co.

Chartered Accountants.

(Firm Registration No. 104133W)

Bankers : HDFC Bank Ltd.

Registrars and **Transfer Agents** : Bigshare Services Private Limited 1st Floor, Bharat Tin Works Building, Opp. Vasant Oasis Makwana Road, Marol, Andheri East, Mumbai 400059

Tel: +91-22-6263 8200 Fax: +91-22-6263 8299

Email: investor@bigshareonline.com Web: www.bigshareonline.com

Registered Office : 3-A, Shivsagar Estate,

> North Wing, Dr. Annie Besant Road, Worli, Mumbai - 400018 Tel: +91-22-6622 7575 Fax: +91-22-6622 7600 Email: anuh@sk1932.com Web: www.anuhpharma.com

Factory : E-17/3 & 17/4, MIDC,

> Tarapur, Boisar, Dist. Palghar - 401506

Tel: +91-7410055574/75

R & D Division : A-514, TTC Industrial Area,

> MIDC, Mahape, Navi Mumbai - 400701 Tel: +91-22-4119 3333 Fax: +91-22-4119 3300

Email: research@anuhpharma.com

Web: www.aplrnd.com



Route Map for AGM Venue





Board of Directors



Mr. Jasvantlal G. Shah Chairman



Mr. Bipin N. Shah Managing Director



Mr. Lalitkumar P. Shah Director



Mr. Bharat N. Shah Director



Mr. Arun L. Todarwal Director



Mr. Dilip G. Shah Director

Board of Directors



Mr. Sandeep M. Joshi
Director



Ms. Rajeshree T. Gor Director



Mr. Samir J. Shah Director



Mr. Ketan L. Shah Director



Mr. Ritesh B. Shah Whole Time Director



Mr. Vivek B. Shah Whole Time Director

Senior Management & Key Managerial Personnel



Mr. Rajendra C. Kotadia Vice President - Marketing



Dr. Rajendra M. AgrawalVice President - Technical



Mr. Girish P. Mandlekar General Manager - Works



Mr. Ketan N. Shah Senior Marketing Executive



Mr. Kaushal H. Shroff Senior Marketing Executive



Mr. Gaurav S. Shah Head Anti Malarials



Dr. Uday V. Korgaonkar Head of the Department - R & D



Dr. Sushil J. DheerGeneral Manager - R & D



Mr. Nilesh S. Mohare QA Assistant General Manager



Mr. Darshan D. Rampariya
Chief Financial Officer



Ms. Ashwini S. Ambrale
Company Secretary &
Compliance Officer



Mr. Surendra U. RaiQC Assistant General Manager

NOTICE

FIFTY EIGHTH ANNUAL GENERAL MEETING of the Members of ANUH PHARMA LIMITED will be held on Friday, August 03, 2018 at 03.00 PM at Hall of Harmony, Nehru Centre, Dr. Annie Besant Road, Worli, Mumbai - 400018 to transact the following business:

ORDINARY BUSINESS:

- To receive, consider and adopt the Audited Financial Statements of the Company for the financial year ended March 31, 2018, including Audited Balance Sheet as at March 31, 2018 and the Statement of Profit & Loss for the year ended on that date together with the Reports of the Board of Directors and Auditors thereon for the said year.
- 2. To declare a final Dividend on Equity Shares of the Company for the financial year 2017-18.
- 3. To appoint a Director in place of Mr. Samir J. Shah (DIN: 00157396) who retires by rotation and, being eligible offers himself for re-appointment.
- 4. To appoint a Director in place of Mr. Ketan L. Shah (DIN: 00083326) who retires by rotation and, being eligible offers himself for re-appointment.

SPECIAL BUSINESS:

5. To consider and, if thought fit, to pass, with or without modification(s), the following resolution as an **Ordinary Resolution**:

"RESOLVED THAT pursuant to the provisions of Section 148 and other applicable provisions, if any, of the Companies Act, 2013 read with the Companies (Audit and Auditors) Rules, 2014 (including any statutory modification(s) or re-enactment(s) thereof, for the time being in force), the remuneration of ₹ 1,10,000/- plus applicable tax and reimbursement of the out of pocket expenses, if any, payable to Mr. Ankit Kishor Chande, Cost Accountant, (Certificate of Practice No. 34051) being a Cost Auditor, to conduct the audit of the Cost Accounting records related to Bulk Drugs of the Company for the financial year 2018-19, be and is hereby ratified.

RESOLVED FURTHER THAT Mr. Bipin N. Shah, Managing Director (DIN: 00083244), Mr. Bharat N. Shah (DIN: 00083354), Mr. Lalitkumar P. Shah, (DIN: 00396345) Directors or the Company Secretary of the Company be and is hereby severally authorized to take all such necessary steps and actions and authorized to do all the necessary formalities and to sign and submit the necessary papers and forms with required authorities including E-Form with Registrar of Companies to give effect to this resolution."

6. To consider and, if thought fit, to pass, with or without modification(s), the following resolution as an **Special Resolution**:

"RESOLVED THAT pursuant to the provisions of Section 197 read with Part I and Section I of Part II of Schedule V and other applicable provisions, if any, of the Companies Act, 2013 (including any statutory modification or re-enactment thereof for the time being in force), applicable clauses of the Articles of Association of the Company and the recommendation of the Nomination and Remuneration Committee and as agreed by the Board of Directors, approval of the Members be and is hereby accorded for revision in the remuneration of Mr. Bipin N. Shah (DIN: 00083244), Managing Director of the Company w.e.f. 01st April, 2018, on the terms and conditions including remuneration as mentioned below:

- i) Salary ₹ 2,75,000/- per month with such increments as may be decided by the Board subject to a ceiling of ₹ 5,00,000/- per month.
- ii) Commission on net profit before tax at such rate as may be decided by the Board of Directors from time to time subject to a minimum of one percent (1%).

Part A

- 1. Medical Reimbursement Expenses incurred for self and family, including dependent parents subject to a ceiling of one month's salary in a year or three months salary over a period of three years.
- Leave Travel Concession For Self and family once a year incurred in accordance with the rules of the Company.
- 3. Personal Accident Insurance Premium not exceeding ₹ 15,000/- p.a.
- Entertainment Expenses Reimbursement of entertainment expenses actually incurred in the course of business of the Company.

Part B

(a) Provident Fund:

Company's contribution subject to a ceiling as laid down by the Government from time to time.

(b) Gratuity:

Gratuity payable shall not exceed half a month's salary for each completed year of service and which shall be subject to the maximum amount as may be permitted under the company's rules in relation to Gratuity prevailing from time to time.

Part C

The Company shall provide a car with a driver and a telephone at his residence.

The Managing Director shall be entitled to earned privilege leave on full pay and allowances as per rules of the company but not more than one month's leave for every eleven months of service.

The accumulated leaves can be encashed at the end of the service.

RESOLVED FURTHER THAT Mr. Bharat N. Shah (DIN: 00083354), Mr. Lalitkumar P. Shah, (DIN: 00396345) Directors or the Company Secretary of the Company, be and is hereby severally authorised to make necessary application(s) to such authorities, as may be required, for seeking its approval to the said revision in remuneration and to do all such acts, deeds, matters and things as may be necessary, proper or expedient for the purpose of giving effect to this resolution and for matters connected therewith or incidental thereto."

7. To consider and, if thought fit, to pass, with or without modification(s), the following resolution as a **Special Resolution:**

"RESOLVED THAT pursuant to the provisions of Section 197 read with Part I and Section I of Part II of Schedule V and other applicable provisions, if any, of the Companies Act, 2013 (including any statutory modification or re-enactment thereof for the time being in force), applicable clauses of the Articles of Association of the Company and the recommendation of the Nomination and Remuneration Committee and as agreed by the Board of Directors, approval of the Members be and is hereby accorded for revision in the remuneration of Mr. Ritesh B. Shah (DIN: 02496729), Whole Time Director & Chief Executive Officer of the Company w.e.f. 01st April, 2018, on the terms and conditions including remuneration as mentioned below:

I. Remuneration:

- a) Basic Salary: ₹ 2,10,000/- per month
- b) Allowances and Perquisites:
 - i) Telephone
 - ii) Car facility with Driver
 - iii) Leave Travel
 - iv) Contribution to Provident Fund:

Company's contribution to Provident Fund equal to 12% of Basic Salary or up to such an amount permissible under the law and as may be decided by the Board of Directors from time to time.

v) Leave

Leave with full pay or encashment thereof as per the rules of the Company.

vi) Gratuity

Gratuity payable shall not exceed half a month's salary for each completed year of service and which shall be subject to the maximum amount as may be permitted under the company's rules in relation to Gratuity prevailing from time to time.

II. Overall Remuneration

The aggregate of salary and perquisites in any financial year shall not exceed the limits prescribed from time to time under sections 197 and 198 and other applicable provisions of the Companies Act, 2013 read with Schedule V to the said Act, as may for the time being, in force.

RESOLVED FURTHER THAT Mr. Bipin N. Shah, Managing Director (DIN: 00083244), Mr. Bharat N. Shah (DIN: 00083354), Mr. Lalitkumar P. Shah, (DIN: 00396345) Directors or the Company Secretary of the Company, be and is hereby severally authorised to make necessary application(s) to such authorities, as may be required, for seeking its approval to the said revision in remuneration and to do all such acts, deeds,

matters and things as may be necessary, proper or expedient for the purpose of giving effect to this resolution and for matters connected therewith or incidental thereto."

8. To consider and, if thought fit, to pass, with or without modification(s), the following resolution as a **Special Resolution:**

"RESOLVED THAT pursuant to the provisions of Section 197 read with Part I and Section I of Part II of Schedule V and other applicable provisions, if any, of the Companies Act, 2013 (including any statutory modification or re-enactment thereof for the time being in force), applicable clauses of the Articles of Association of the Company and the recommendation of the Nomination and Remuneration Committee and as agreed by the Board of Directors, approval of the Members be and is hereby accorded for revision in the remuneration of Mr. Vivek B. Shah (DIN: 02878724), Whole Time Director & Chief Executive Officer - R&D of the Company w.e.f. 01st April, 2018, on the terms and conditions including remuneration as mentioned below:

- I. Remuneration:
 - c) Basic Salary: ₹ 2,10,000/- per month
 - d) Allowances and Perquisites:
 - i) Telephone
 - ii) Car facility with Driver
 - iii) Leave Travel
 - iv) Contribution to Provident Fund:

Company's contribution to Provident Fund equal to 12% of Basic Salary or up to such an amount permissible under the law and as may be decided by the Board of Directors from time to time.

v) Leave

Leave with full pay or encashment thereof as per the rules of the Company.

vi) Gratuity

Gratuity payable shall not exceed half a month's salary for each completed year of service and which shall be subject to the maximum amount as may be permitted under the company's rules in relation to Gratuity prevailing from time to time.

II. Overall Remuneration

The aggregate of salary and perquisites in any financial year shall not exceed the limits prescribed from time to time under sections 197 and 198 and other applicable provisions of the Companies Act, 2013 read with Schedule V to the said Act, as may for the time being, in force.

RESOLVED FURTHER THAT Mr. Bipin N. Shah, Managing Director (DIN: 00083244), Mr. Bharat N. Shah (DIN: 00083354), Mr. Lalitkumar P. Shah, (DIN: 00396345) Directors or the Company Secretary of the Company, be and is hereby severally authorised to make necessary application(s) to such authorities, as may be required, for seeking its approval to the said revision in remuneration and to do all such acts, deeds, matters and things as may be necessary, proper or expedient for the purpose of giving effect to this resolution and for matters connected therewith or incidental thereto."

For and on behalf of the Board of Directors

Sd/-

Ashwini Ambrale Company Secretary (M. No.: ACS 32456)

Registered Office:

CIN: L24230MH1960PLC011586 3-A, Shiv Sagar Estate, North Wing,

Dr. Annie Besant Road, Worli, Mumbai - 400 018 Tel: +91-22 6622 7575; Fax: +91-22 6622 7600

Email: anuh@sk1932.com; Web: www.anuhpharma.com;

Place: Mumbai Date: May 25, 2018

NOTES:

- 1. The Register of Members and Share Transfer Book of the Company shall remain closed from **Tuesday**, **July 31**, **2018 to Friday**, **August 03**, **2018 (both days inclusive)** for the purpose of payment of Final Dividend and 58th Annual General Meeting of the Company.
- 2. A MEMBER ENTITLED TO ATTEND AND VOTE AT THE ANNUAL GENERAL MEETING IS ENTITLED TO APPOINT ONE OR MORE PROXIES TO ATTEND AND VOTE ON A POLL INSTEAD OF HIMSELF/HERSELF. SUCH A PROXY NEED NOT BE A MEMBER OF THE COMPANY.
- 3. PROXIES IN ORDER TO BE EFFECTIVE MUST BE RECEIVED BY THE COMPANY NOT LESS THAN 48 HOURS BEFORE THE COMMENCEMENT OF THE MEETING. A PROXY FORM IS ANNEXED TO THE ANNUAL REPORT.
- 4. A PERSON CAN ACT AS A PROXY ON BEHALF OF MEMBERS NOT EXCEEDING FIFTY (50) AND HOLDING IN AGGREGATE NOT MORE THAN TEN PERCENT OF THE TOTAL SHARE CAPITAL OF THE COMPANY CARRYING VOTING RIGHTS. A MEMBER HOLDING MORE THAN TEN PERCENT (10%) OF THE TOTAL SHARE CAPITAL OF THE COMPANY CARRYING VOTING RIGHTS MAY APPOINT A SINGLE PERSON AS A PROXY AND SUCH PERSON SHALL NOT ACT AS PROXY FOR ANY OTHER PERSON OR MEMBER.
- Corporate Members intending to send their authorized representatives to attend the Meeting are requested
 to send to the Company a duly certified true copy of the Board Resolution authorizing their representatives to
 attend and vote at the Meeting.
- 6. The Proxy-holder shall prove his/her identity at the time of attending the Meeting.
- 7. During the period beginning 24 hours before the time fixed for the commencement of the Meeting and ending with the conclusion of the Meeting, a Member is entitled to inspect the Proxies lodged, at any time during the business hours of the Company, provided that not less than 3 days of notice in writing is given to the Company by such Member.
- 8. In case of joint holders attending the Meeting, the Member whose name appears as the first holder in the order of names as per the Register of Members of the Company will be entitled to vote.
- 9. For convenience of the Members and for proper conduct of the Meeting, entry to the place of the AGM will be regulated by way of attendance slip, which is annexed to the Annual Report. Members are requested to bring their Attendance Slip, fill up and sign the same at the place provided and hand it over at the entrance of the venue.
- 10. Members holding shares in dematerialized form are requested to intimate all changes pertaining to their bank details such as bank account number, name of the bank and branch details, MICR code and IFSC code, mandates, nominations, power of attorney, change of address, change of name, e-mail address, contact numbers, etc., to their depository participant (DP). Changes intimated to the DP will then be automatically reflected in the Company's records which will help the Company and the Company's Registrars and Transfer Agents, Bigshare Services Private Limited (Bigshare) to provide efficient and better services. Members holding shares in physical form are requested to intimate such changes to Bigshare at the below new address:

By Post / Courier / Hand Delivery	M/s Bigshare Services Pvt. Ltd.
	Unit: Anuh Pharma Ltd.
	1st Floor, Bharat Tin Works Building,
	Opp. Vasant Oasis, Makwana Road,
	Marol, Andheri East Mumbai 400059
	Tel: +91-22-62638200; Fax: +91-22-62638299
	Email: investor@bigshareonline.com

- 11. The Securities and Exchange Board of India ("SEBI") has mandated the submission of Permanent Account Number ("PAN") by every participant in securities market. Members holding shares in electronic form are, therefore, requested to submit their copies of PAN to their depository participants with whom they are maintaining their demat accounts. Members holding shares in physical form can submit their PAN details to Bigshare.
- 12. Members holding shares in physical form are requested to consider converting their holdings to dematerialized form to eliminate all risks associated with physical shares and for ease of portfolio management. Members can contact the Company or Bigshare for assistance in this regard.

- 13. Members desirous of asking any questions at the 58th Annual General Meeting are requested to send in their questions so as to reach the Company at least 7 days before the 58th Annual General Meeting so that the same can be suitably replied.
- 14. Members of the Company are requested to note that as per the provisions of Section 124 of the Companies Act, 2013, dividends not encashed/claimed by the Member of the Company, within a period of Seven (7) years from the date of declaration of dividend, shall be transferred by the Company to the Investor Education and Protection Fund (IEPF).

The details of Dividends paid by the Company and the corresponding due dates for transfer of such unclaimed/unencashed dividend to the aforementioned Fund constituted by the Central Government are furnished hereunder:

Sr. Nos.	Dividend Year	Type of Dividend	Dividend declared on	Tentative Date of Dividend amount to be transferred to IEPF
1.	2010-2011	Final	27/09/2011	02/11/2018
2.	2011-2012	Final	24/08/2012	29/09/2019
3.	2012-2013	Final	02/08/2013	07/09/2020
4.	2013-2014	Interim	14/02/2014	22/03/2021
5.	2014-2015	Interim	25/08/2014	30/09/2021
6.	2013-2014	Final	12/09/2014	18/10/2021
7.	2014-2015	Final	24/07/2015	29/08/2022
8.	2015-2016	Interim	11/03/2016	16/04/2023
9.	2015-2016	Final	23/09/2016	28/10/2023
10.	2016-2017	Final	22/09/2017	27/10/2024

Members who have not encashed/claimed the dividend warrant(s) so far in respect of the above financial years, are therefore, requested to make their claims to Bigshare well in advance of the above tentative due dates.

- 15. The Ministry of Corporate Affairs has notified provisions relating to unpaid / unclaimed dividend under Sections 124 and 125 of Companies Act, 2013 and Investor Education and Protection Fund (Accounting, Audit, Transfer and Refund) Rules, 2016. As per these Rules, dividends which are not encashed / claimed by the shareholder for a period of seven consecutive years shall be transferred an IEPF suspense account (in the name of the Company) within 30 days of such shares becoming due for transfer to the Fund. Hence, the Company urges all the shareholders to encash / claim their respective dividend during the prescribed period. The details of the unpaid / unclaimed amounts lying with the Company are available on the website of the Company www.anuhpharma.com/.
 - The Members/claimants whose shares and/ or unclaimed dividend have been transferred to the Fund, may claim the shares or apply for refund by making an application to IEPF Authority in Form IEPF 5 (available on www.iepf.gov.in) along with requisite fees as decided by the Authority from time to time. The member/claimant can file only one consolidated claim in a financial year as per IEPF Rules. The Company and IEPF Authority shall deal with the application in the manner provided in IEPF Rules.
- 16. In terms of Section 152 of the Companies Act, 2013 and the Articles of Association of the Company, Mr. Samir J. Shah (DIN: 00157396) and Mr. Ketan L. Shah (DIN: 00083326), Directors of the Company retire by rotation and being eligible, offer themselves for re-appointment.
- 17. Information pursuant to Regulation 36(3) of the SEBI (Listing Obligations and Disclosure Requirements) Regulations, 2015 read with Secretarial Standards on General Meeting issued by the Institute of Company Secretaries of India with respect to the Director seeking variation in remuneration / re-appointment at the ensuing Annual General Meeting is annexed to this Notice. The Directors have furnished the requisite declarations for their re-appointment.
- 18. The Register of Directors' and Key Managerial Personnel and their shareholding maintained under Section 170 of the Companies Act, 2013 and the Register of Contracts or Arrangements in which the Directors are interested will be available for inspection by the members at the AGM.
- 19. The Notice of the AGM along with the Annual Report 2017-18 is being sent by electronic mode to those Members whose e-mail addresses are registered with the Company / Depositories, unless any Member has

requested for a physical copy of the same. For Members who have not registered their e-mail addresses, physical copies are being sent by the permitted mode. Members may note that this Notice and the Annual Report 2017-18 will also be available on the Company's website viz. www.anuhpharma.com.

- 20. The Ministry of Corporate Affairs (MCA) has taken a "Green Initiative in Corporate Governance" by allowing companies to send documents to their shareholders in electronic mode. To support this green initiative and to receive communications from the Company in electronic mode, the Members who have not registered their e-mail addresses and are holding shares in physical form are requested to contact the Share Transfer Agents of the Company and register their email-id. Members holding shares in dematerialized form are requested to contact their Depositary Participant. Members, who hold shares in physical form, are requested to register their e-mail addresses by sending E-mail to investor@ bigshareonline.com or anuh@sk1932.com of the Company so as to reach the Company at the earliest.
- 21. In compliance with the provisions of Regulation 44 of SEBI (Listing Obligations and Disclosure Requirements) Regulations, 2015 and Section 108 of the Companies Act, 2013 read with Rule 20 of the Companies (Management and Administration) Rules, 2014, the Company has provided a facility of remote e-voting (e-voting from a place other than venue of the Meeting) to its Members to enable them to exercise their right to vote on the business proposed to be transacted at the 58th AGM. Necessary arrangements have been made by the Company with Central Depository Services (India) Limited (CDSL) to facilitate remote e-voting. The instructions for e-voting services are separately annexed with the Annual Report.

The facility for voting through ballot paper shall also be made available at the venue of the Meeting. The Members attending the Meeting, who have not already cast their vote through remote e-voting shall be able to exercise their voting rights at the Meeting. Voting Rights shall be reckoned on the paid-up value of equity shares registered in the name of the Members as on the cut-off date i.e. Friday, July 27, 2018.

- 22. The route map of the venue of the Meeting is given in the Annual Report. Prominent landmark for easy location of the AGM hall is next to Nehru Planetarium.
- 23. In terms of Section 102 of the Companies Act, 2013 and Secretarial Standard on General Meeting (SS-2), an explanatory statement setting out the material facts concerning Special Business to be transacted at the Meeting is annexed and forms part of this Notice.

STATEMENT ANNEXED TO THE NOTICE AND SETTING OUT THE MATERIAL FACTS CONCERNING EACH ITEM OF SPECIAL BUSINESS PURSUANT TO SECTION 102 OF THE COMPANIES ACT, 2013 AND SECRETARIAL STANDARD 2:

Item No. 5

The Board, on the recommendation of the Audit Committee, has approved the appointment and remuneration of Mr. Ankit Kishor Chande, Cost Accountant, (Certificate of Practice No. 34051) as Cost Auditor to conduct the audit of the cost records of the Company for the financial year 2018-19.

In accordance with the provisions of Section 148 of the Companies Act, 2013 read with the Companies (Audit and Auditors) Rules, 2014, the remuneration payable to the Cost Auditors ₹ 1,10,000/- (Rupees One Lakh Ten Thousand only) has to be ratified by the shareholders of the Company.

Accordingly, consent of the Members is sought for passing an Ordinary Resolution as set out in Item No. 5 of the Notice for ratification of the remuneration payable to the Cost Auditor(s) for the financial year 2018-19.

The Board of Directors recommends the resolution set forth in Item No. 5 for the approval of the Members as an Ordinary Resolution.

None of the Directors and Key Managerial personnel or their relatives is interested in the above resolution.

Item No. 6

Mr. Bipin N. Shah, (DIN 00083244) aged 69 years, was last re-appointed as a Managing Director of the Company by the Shareholders on September 12, 2014, for a period of five years with effect from April 01, 2014. He joined our Company as a Managing Director in September 1987 and is responsible for overall operations of our Company.

In appreciation and recognition of his leadership and phenomenal contribution towards the growth of the Company, the Board of Directors (the 'Board') based on the recommendation of the Nomination and Remuneration Committee of the Board at its Meeting held on May 25, 2018, approved revision in remuneration of Mr. Bipin N. Shah, Managing Director of the Company with effect from April 01, 2018, on the terms and conditions as enumerated in the resolution at Item No. 6 of this Notice, subject to the approval of the Members and such other approvals as may be required.

In case the Company has in any financial year no profits or if its profits are inadequate anytime during the tenure of office of Mr. Bipin N. Shah, as Managing Director, he shall be paid the remuneration as stated in resolution at Item No. 6, with the liberty to the Board to revise, amend, alter and vary the terms and conditions relating to the remuneration payable to the Managing Director in such manner as may be permitted and subject to approval of such authority(ies) as may be required, in accordance with the provisions of the Companies Act, 2013 and Schedule V thereto or any modification thereto and as may be agreed by and between the Board and Mr. Bipin N. Shah, without any further approval of the Members of the Company.

A copy of the resolutions passed by the Nomination and Remuneration Committee and the Board of Directors at their respective Meetings held on May 25, 2018, as referred to above, are available for inspection by the Members of the Company at the registered office of the Company between 10.00 AM to 01.00 PM on all working days (except Saturdays, Sundays and National Holidays) up to and including the date of 58th Annual General Meeting viz. August 03, 2018.

Pursuant to the provisions of Section 197 read with Part I and Section I of Part II of Schedule V and other applicable provisions, if any, of the Companies Act, 2013 (including any statutory modification or re-enactment thereof), applicable clauses of the Articles of Association of the Company, the above revision in remuneration requires approval of the Members of the Company in a General Meeting by way of Special Resolution. Accordingly, the resolution set out at Item No. 6 of the Notice is recommended to be passed as Special Resolution.

Save and except Mr. Bipin N. Shah, Managing Director, Mr. Bharat N. Shah, Director, Mr. Ritesh Shah, Whole Time Director & Chief Executive Officer and Mr. Vivek Shah, Whole Time Director & Chief Executive Officer (R & D), none of the Directors, Key Managerial Personnel or their relatives is interested in the above resolution.

Item No. 7

In appreciation and recognition of Mr. Ritesh Shah's continuous efforts and remarkable contribution towards the growth of the Company, the Board of Directors (the 'Board') based on the recommendation of the Nomination and Remuneration Committee of the Board at its Meeting held on May 25, 2018, approved revision in remuneration of Mr. Ritesh B. Shah, as a Whole Time Director and Chief Executive Officer of the Company with effect from April 01, 2018, on the terms and conditions as enumerated in the resolution at Item No. 7 of this Notice, subject to the approval of the Members and such other approvals as may be required.

In case the Company has in any financial year no profits or if its profits are inadequate anytime during the tenure of office of Mr. Ritesh B. Shah, as Whole Time Director, he shall be paid the remuneration as stated in resolution at Item No. 7, with the liberty to the Board to revise, amend, alter and vary the terms and conditions relating to the remuneration payable to the Whole Time Director in such manner as may be permitted and subject to approval of such authority(ies) as may be required, in accordance with the provisions of the Companies Act, 2013 and Schedule V thereto or any modification thereto and as may be agreed by and between the Board and Mr. Ritesh B. Shah, without any further approval of the Members of the Company.

A copy of the resolutions passed by the Nomination and Remuneration Committee and the Board of Directors at their respective Meetings held on May 25, 2018, as referred to above, are available for inspection by the Members of the Company at the registered office of the Company between 10.00 AM to 01.00 PM on all working days (except Saturdays, Sundays and National Holidays) up to and including the date of 58th Annual General Meeting viz. August 03, 2018.

Save and except Mr. Ritesh Shah, Whole Time Director & CEO, Mr. Bipin N. Shah, Managing Director and Mr. Vivek Shah, Whole Time Director & Chief Executive Officer (R & D), none of the Directors, Key Managerial Personnel or their relatives is interested in the above resolution.

Item No. 8

Considering Mr. Vivek Shah's valuable contribution towards the growth of the Company specially in managing the R & D unit efficiently, the Board of Directors (the 'Board') based on the recommendation of the Nomination and Remuneration Committee of the Board at its Meeting held on May 25, 2018, approved revision in remuneration of Mr. Vivek B. Shah, as a Whole Time Director and Chief Executive Officer – R & D of the Company with effect from April 01, 2018, on the terms and conditions as enumerated in the resolution at Item No. 8 of this Notice, subject to the approval of the Members and such other approvals as may be required.

In case the Company has in any financial year no profits or if its profits are inadequate anytime during the tenure of office of Mr. Vivek B. Shah, as Whole Time Director, he shall be paid the remuneration as stated in resolution at Item No. 8, with the liberty to the Board to revise, amend, alter and vary the terms and conditions relating to the remuneration payable to the Whole Time Director in such manner as may be permitted and subject to approval

of such authority(ies) as may be required, in accordance with the provisions of the Companies Act, 2013 and Schedule V thereto or any modification thereto and as may be agreed by and between the Board and Mr. Vivek B. Shah, without any further approval of the Members of the Company.

A copy of the resolutions passed by the Nomination and Remuneration Committee and the Board of Directors at their respective Meetings held on May 25, 2018, as referred to above, are available for inspection by the Members of the Company at the registered office of the Company between 10.00 AM to 01.00 PM on all working days (except Saturdays, Sundays and National Holidays) up to and including the date of 58th Annual General Meeting viz. August 03, 2018.

Save and except Mr. Vivek Shah, Whole Time Director & CEO (R&D) Mr. Bipin N. Shah, Managing Director, and Mr. Ritesh Shah, Whole Time Director & Chief Executive Officer, none of the Directors, Key Managerial Personnel or their relatives is interested in the above resolution.

For and on behalf of the Board of Directors

Sd/-

Ashwini Ambrale Company Secretary (M. No.: ACS 32456)

Place: Mumbai Date: May 25, 2018

ANNEXURE TO THE NOTICE

Details of Directors seeking variation in remuneration/appointment/re-appointment at the forthcoming Fifty Eighth Annual General Meeting {in pursuance of Regulation 36 (3) of the Listing Regulations, 2015 and Secretarial Standard - 2}.

I. Mr. Samir J. Shah & Ketan L. Shah

Name of the Director	Mr. Samir J. Shah	Mr. Ketan L. Shah
Designation	Director	Director
Director Identification Number	00157396	00083326
Date of Birth	22-10-1966	26-05-1971
Nationality	Indian	Indian
Date of first appointment on the Board	09-08-2016	09-08-2016
Qualifications	B. Com	B. Com
Expertise in functional area	Over 32 years of experience in Pharmaceutical Industry	Over 22 years of experience in Production Planning, Financing Arrangements, Marketing and Raw Material Sourcing.
Number of Equity Shares held in the Company	421251	260100
Directorships and Committee Membership of other Board as on 31.03.2018#	1 (One) Directorship & NIL	1 (One) Directorship & NIL
Number of Board Meetings attended during the year	5	4
Relationship with other Directors, Manager and KMP	Mr. Samir Shah is son of Late Shri. Jayantilal P. Shah	Mr. Ketan Shah is son of Shri. Lalitkumar P. Shah.
Remuneration Last Drawn	N.A.	N.A.

II. Mr. Bipin N. Shah, Mr. Ritesh B. Shah & Mr. Vivek B. Shah

Name of the Director	Mr. Bipin N. Shah	Mr. Ritesh B. Shah	Mr. Vivek B. Shah
Designation	Managing Director	Whole Time Director & Chief Executive Officer	Whole Time Director & Chief Executive Officer (R & D)
Director Identification Number	00083244	02496729	02878724
Date of Birth	07-03-1949	01-01-1981	20-01-1986
Nationality	Indian	Indian	Indian
Date of first appointment on the Board	04-09-1987	09-08-2016	09-08-2016
Qualifications	BE (Chem.)	B.Sc. Chemistry and MBA from Oklahoma City University (USA)	Masters in Biotechnology (M.Sc.)
Expertise in functional area	Over 45 years of experience in the Pharmaceutical Industry.	Over 12 years of experience in Pharmaceutical Industry	Over 8 years of experience in managing the R & D unit of Pharmaceutical Industry.
Number of Equity Shares held in the Company	1559930	577702	585000
Directorships and Committee Membership of other Board as on 31.03.2018#	NIL	1 (One) Directorship & NIL	NIL
Number of Board Meetings attended during the year	6	5	5
Relationship with other Directors, Manager and KMP	Mr. Bipin Shah & Mr. Bharat Shah (Director) are brothers. Mr. Bipin Shah is a father of Mr. Ritesh Shah (Whole Time Director & CEO) & Vivek Shah (Whole Time Director & CEO - R & D)	Mr. Ritesh Shah is son of Mr. Bipin Shah (Managing Director) and brother of Mr. Vivek Shah (Whole Time Director & CEO – R & D)	Mr. Vivek Shah is son of Mr. Bipin Shah (Managing Director) and brother of Mr. Ritesh Shah (Whole Time Director & CEO)
Remuneration Last Drawn	₹ 58,11,133/- p.a.	₹ 24,39,933/- p.a.	₹ 23,19,600/- p.a.

#Excludes Directorships held in private companies, foreign companies and companies under section 8 of the Companies Act, 2013 and Anuh Pharma Ltd. and excludes Committee Memberships / Chairmanships of Anuh Pharma Ltd., private companies, foreign companies and companies under section 8 of the Companies Act, 2013. Only Audit Committees and Stakeholders' Relationship Committees are considered as per the provisions of Regulation 26 of Listing Regulations, 2015.

DIRECTORS' REPORT

To,

The Members.

Your Directors have pleasure in placing before you the 58th Annual Report of the Company along with the Accounts for the year ended March 31, 2018:

FINANCIAL HIGHLIGHTS

(₹ in Lakhs)

		(,
Accounting Year	2017-18	2016-17
Revenue from Operations	24,123	21,695
Other Income	739	759
Profit before interest, depreciation and taxation	2,529	2,960
Interest	4	4
Depreciation	183	197
Provision for taxation (net)	690	754
Profit after tax	1,652	2005
Profit and Loss Account balance B/f	4,299	3,207
Income Tax adjustment of earlier years	4	(11)
Profit available for Appropriation	5,955	5,201
Transfer to General Reserve	500	750
Final Dividend	627	125
Tax on Interim Dividend	128	27
Balance carried to the Balance Sheet	4,700	4,299

DIVIDEND

For the year under review, the Directors have recommended a final Dividend of ₹ 2.75 per share i.e. @ 55% (₹ 2.50/per share i.e. @ 50% for the previous year) on Equity Shares of face value of ₹ 5/- each of the Company. The total dividend outgo shall be ₹ 689.04 lakhs as compared to ₹ 626.40 lakhs during the previous year.

OPERATIONS

The revenue from operations for the year ended March 31, 2018 amounted to ₹ 24,123 lakhs as against ₹ 21,695 lakhs for the previous year. Thus the income from operations of the Company has increased by about 11.19% as compared to last year's revenue from operations.

During the year 2017-18 profit before tax as compared to last year has declined by 15.08 % from ₹ 2,758 lakhs to ₹ 2,342 lakhs and profit after tax has declined by 17.65 % from ₹ 2,005 lakhs to ₹ 1,651 lakhs.

EXPORTS

Exports for the year ended March 31, 2018 have increased by about 30.35 % from ₹8,753 lakhs to ₹11,410 lakhs.

CURRENT OUTLOOK

We are pleased to inform you that European Directorate of Quality Medicine has restored all our regulatory approvals i.e. Erythromycin Base, Erythromycin Ethyl Succinate, & Pyrazinamide. Similarly, WHO PQ Geneva authorities have restored our regulatory status for Pyrazinamide and Sulfadoxine.

In view of the above facts we hope to bounce back in terms of profitability and restore all our regulatory clients.

MATERIAL CHANGES & COMMITMENTS, IF ANY

After acquiring Plot No. E-18 in the Tarapur Industrial Area of MIDC, we have already received Environmental Clerance from Government of Maharshtra and consent to establish from Maharashtra Pollution Control Board and approval of building plans from MIDC authorities.

It may please be noted that the construction for our new project has already started in November 2017.

BOARD OF DIRECTORS

In accordance with the Articles of Association of the Company and pursuant to the provisions of Section 152 of the Companies Act, 2013 and the applicable rules made thereof, Mr. Samir J. Shah and Mr. Ketan L. Shah, Directors of the Company retire by rotation at the ensuing 58th Annual General Meeting and being eligible have offered themselves for re-appointment.

KEY MANAGERIAL PERSONNEL

As on March 31, 2018, Mr. Bipin Shah, Managing Director, Mr. Ritesh Shah, Whole Time Director and CEO, Mr. Vivek Shah, Whole Time Director and CEO (R&D) and Mr. Darshan Rampariya, Chief Financial Officer and Ms. Ashwini Ambrale, Company Secretary & Compliance Officer were the Key Managerial Personnel of the Company under the provisions of Sections 2(51) and 203 of the Companies Act, 2013 read with the Companies (Appointment and Qualifications of Managerial Personnel) Rules, 2014. There was no change in the Key Managerial Personnel during the financial year 2017-18.

DIRECTORS' RESPONSIBILITY STATEMENT

To the best of their knowledge and belief and according to the information and explanations obtained by them, your Directors make the following statements in terms of Section 134(3)(c) read with Section 134(5)of the Companies Act, 2013-

- That in the preparation of the annual financial statements for the year ended March 31, 2018, the applicable
 accounting standards have been followed along with proper explanation relating to material departures, if
 any.
- ii) That the Directors had selected such accounting policies and applied them consistently and made judgments and estimates that are reasonable and prudent so as to give a true and fair view of the state of affairs of the Company at the end of the financial year viz. March 31, 2018 and of the profit or loss of the Company for the year ended on that date.
- iii) That the Directors had taken proper and sufficient care for the maintenance of adequate accounting records in accordance with the provisions of the Companies Act, 2013 for safeguarding the assets of the Company and for preventing and detecting fraud and other irregularities.
- iv) That the Directors had prepared the annual accounts on a going concern basis.
- v) That proper internal financial controls were in place and that the financial controls were adequate and were operating effectively.
- vi) That the Directors had devised proper systems to ensure compliance with the provisions of all applicable laws were in place and were adequate and operating effectively.

DECLARATION BY INDEPENDENT DIRECTOR(S) AND RE-APPOINTMENT, IF ANY

The Company has received necessary declaration from each Independent Director under Section 149(7) of the Companies Act, 2013, that he/she meets the criteria of independence laid down in Section 149(6) of the Companies Act, 2013 and Regulation 16(b) of the Securities and Exchange Board of India (Listing Obligations and Disclosure Requirements) Regulations, 2015 (Listing Regulations, 2015).

In accordance with the provisions of the Companies Act, 2013, none of the Independent Directors are liable to retire by rotation.

LISTING ON THE STOCK EXCHANGE

The Company's shares are listed with BSE Limited and the Company has paid the necessary listing fees for the financial year 2018-19.

FIXED DEPOSITS

The Company has not accepted or renewed any Fixed Deposits within the meaning of Section 73 of the Companies Act. 2013.

PARTICULARS OF LOANS, GUARANTEES AND INVESTMENTS

Details of Loans, Guarantees and Investments covered under the provisions of Section 186 of the Companies Act, 2013 are given in the notes to the Financial Statements provided in this Annual Report.

PARTICULARS OF EMPLOYEES

The Statement of particulars of employees under Section 197(12) read with Rule 5(2) of the Companies (Appointment and Remuneration of Managerial Personnel), Rules, 2014 is not provided with as during the financial year under

review, no employee of the Company including Managing Director and Whole Time Directors were in receipt of remuneration in excess of the limits set out in the said rules.

MEETINGS

During the year 6 (Six) Board Meetings and 4 (Four) Audit Committee Meetings were convened and held. The details of which are given in the Corporate Governance Report that forms part of the Annual Report. The maximum interval between any two Meetings did not exceed 120 days, as prescribed under the Companies Act, 2013.

BOARD EVALUATION

Pursuant to the provisions of the Companies Act, 2013 and Regulation 17(10) of the Listing Regulations, 2015, the Board has carried out an annual performance evaluation of its own performance, the Directors individually, the Chairperson's as well as the evaluation of the working of its Audit Committee, Corporate Social Responsibility Committee, Nomination & Remuneration Committee and Stakeholder Relationship Committee. The manner in which the evaluation has been carried out has been explained in the Corporate Governance Report.

FAMILIARISATION PROGRAM TO INDEPENDENT DIRECTORS

Familiarisation Programme has been carried out by the Company for the Independent Directors, details of which has been uploaded on the Company's website i.e. www.anuhpharma.com.

BUSINESS RISK MANAGEMENT

The Company has a robust Business Risk Management (BRM) framework to identify, evaluate business risks and opportunities. This framework seeks to create transparency, minimize adverse impact on the business objectives and enhance the Company's competitive advantage. The business risk framework defines the risk management approach across the enterprise at various levels including documentation and reporting. The framework has different risk models which help in identifying risks trend, exposure and potential impact analysis at a Company level as also separately for business. The Company has adopted Financial Risk Management Policy.

INTERNAL FINANCIAL CONTROL

The Company has in place internal financial controls with reference to the financial statements. The Company has adopted policy on internal financial control system for proper observation of internal financial controls.

POLICIES

Vigil Mechanism / Whistle Blower Policy

The Company has a vigil mechanism named whistle blower policy in accordance with section 177(9) of the Companies Act, 2013 and Listing Regulations, 2015, to deal with instance of fraud and mismanagement, if any. The vigil mechanism/whistle blower policy is uploaded on the Company's website i.e. www.anuhpharma.com.

Nomination and Remuneration Policy

The Board has framed a Nomination and Remuneration Policy for selection and appointment of Directors, Senior Management and their remuneration on the recommendation of the Nomination & Remuneration Committee. The Nomination and Remuneration Policy is uploaded on the Company's website.

Policy against sexual harassment of Woman at workplace

In order to prevent sexual harassment of women at work place a new act the Sexual Harassment of Women at Workplace (Prevention, Prohibition and Redressal) Act, 2013 has been notified. Under the said Act every company is required to set up an Internal Complaints Committee to look into complaints relating to sexual harassment at work place of any women employee.

A policy for prevention of Sexual Harassment of Women at workplace has been adopted and Internal Complaints Committee was also constituted by the Board of Directors of the Company. The policy and the composition of Internal Complaints Committee are uploaded on the Company's website.

Policy for Preservation of Documents

In terms of Regulation 9 of the Listing Regulations, 2015, the Board has adopted this Policy for Preservation of Documents. To determine preservation period for records/documents based on their reference value and legal requirements. The Policy is uploaded on the Company's website.

Policy for Determination of Materiality of any Event or Information

In pursuance of Regulation 30 of the Listing Regulations, 2015, the Company has adopted the policy for determination of materiality of any event or information based on the criteria mentioned in the said regulation ("Material Information") and that the information has been and is being promptly forwarded to the Stock Exchange. The Policy is uploaded on the Company's website.

Archival Policy

This Policy is framed in compliance with the Regulation 30 of the Listing Regulations, 2015. The policy is uploaded on the Company's website.

AUTHORIZE KEY MANAGERIAL PERSONNEL FOR THE PURPOSE OF DETERMINING MATERIALITY OF AN EVENT OR INFORMATION

The Company has authorized authorize Mr. Ritesh Shah, Whole Time Director and Chief Executive Officer and Ms. Ashwini Ambrale, Company Secretary and Compliance Officer of the Company for the purpose of determining the materiality of an event or information and for making disclosures to Stock exchange(s) under Regulation 30 of the Listing Regulations, 2015.

CONSERVATION OF ENERGY, TECHNOLOGY ABSORPTION, FOREIGN EXCHANGE EARNINGS AND OUTGO {Section 134}

The particulars relating to conservation of energy, technology absorption, foreign exchange earnings and outgo is annexed as "Annexure - 1" to the Directors' Report.

CORPORATE SOCIAL RESPONSIBILITY INITIATIVES

Pursuant to Section 135 of the Companies Act, 2013 and the Rules made thereunder, the Board of Directors has constituted the Corporate Social Responsibility (CSR) Committee under the Chairmanship of Mr. Jasvantlal G. Shah, Non-Executive Independent Director. The other Members of the Committee are Mr. Bipin N. Shah, Managing Director and Mr. Arun L. Todarwal, Non-Executive Independent Director. The CSR policy of the Company is uploaded on the Company's website. Other details of the CSR activities undertaken by the Company as required under Section 135 of the Companies Act, 2013 i.e. CSR Report is annexed as "Annexure - 2" to the Directors' Report.

EXTRACT OF ANNUAL RETURN

The details forming part of the extract of the Annual Return in form MGT 9 is annexed as "Annexure - 3" to the Directors' Report.

PARTICULARS OF CONTRACTS OR ARRANGEMENTS WITH RELATED PARTY

All related party transactions that were entered into during the financial year were on an arm's length basis and were in the ordinary course of business. All Related Party Transactions are placed before the Audit Committee and the Board for approval. Policy on Transactions with Related Parties as approved by the Board is uploaded on the Company's website.

Particulars of contracts or arrangements with related parties referred to in Section 188(1) of the Companies Act, 2013, in the prescribed Form AOC-2, is annexed as "Annexure - 4" to the Directors' Report..

RATIO OF DIRECTORS' REMUNERATION TO MEDIAN EMPLOYEES' REMUNERATION AND OTHER DISCLOSURES

The table containing the names and other particulars of ratio of Directors' Remuneration to Median Employees' Remuneration in accordance with the provisions of Section 197(12) of the Companies Act, 2013, read with Rule 5(1) of the Companies (Appointment and Remuneration of Managerial Personnel) Rules, 2014, is annexed as "Annexure - 5" to the Directors' Report.

SIGNIFICANT MATERIAL ORDERS PASSED BY THE REGULATORS OR COURTS

There are no significant material orders passed by the Regulators / Courts which would impact the going concern status of the Company and its future operations.

MANAGEMENT DISCUSSION AND ANALYSIS

Management Discussion and Analysis Report is attached separately to this report.

CORPORATE GOVERNANCE

Your Company continue to imbibe and emulate the best corporate governance practices aimed at building trust among all stakeholders - shareholders, employees, customers, suppliers and others. Your Company believes that fairness, transparency, responsibility and accountability are the four key elements of corporate governance. The Corporate Governance Report presented in a separate section forms an integral part of this Annual Report.

AUDITORS' OBSERVATIONS AND MANAGEMENT'S REPLY

Emphasis of Matter

We draw attention to the following matter in Note No. 46 to the financial statements:

As per section 135 of the Act, the Company was required to incur/spend ₹ 64.25 lakhs (including Previous Year ₹ 2.81 lakhs) on Corporate Social Responsibility ("CSR") during the financial year 2017-2018. However, during the financial year 2017-2018 the Company has spent ₹ 57.42 lakhs. Hence, the unspent amount of CSR expenditure is ₹ 6.83 lakhs.

Management's Reply: CSR Commitments for the financial year 2017-18 was not fulfilled because of delay in approved projects, the Company would spend the same in the next financial year and that CSR contribution would not be counted as next year's CSR commitments.

AUDITORS

In accordance with the provisions of Section 139 of the Companies Act, 2013 read with Rule 3 of the Companies (Audit and Auditors) Rules, 2014, M/s. Jayantilal Thakkar & Co., Chartered Accountants (Firm Registration Number 104133W), were appointed as Statutory Auditors of the Company in the 57th Annual General Meeting held on September 22, 2017 to hold office from the conclusion of the 57th Annual General Meeting till the conclusion of the 62nd Annual General Meeting of the Company.

COST AUDITORS & COST AUDIT REPORT

In accordance with the provisions of Section 148 of the Companies Act, 2013 read with the Companies (Audit and Auditors) Rules, 2014, the Board has, on the recommendation of the Audit Committee, re-appointed CMA Mr. Ankit Kishor Chande, having Membership No. 34051 for conducting the audit of cost records of bulk drugs maintained by the Company for the financial year 2018-19 at a remuneration of 1,10,000/- (Rupees One Lakh Ten Thousand Only) plus service tax as applicable and re-imbursement of out of pocket expenses as may be incurred by him for conducting the Cost Audit for the financial year 2018-19.

In view of the requirements of Section 148 of the Companies Act, 2013, the Company has obtained from the Cost Auditor written consent along with certificates with respect to compliance with the conditions specified under Rule 6(1A) of the Companies (cost records and audit) Rules, 2014.

In terms of the provisions of Section 148(3) of the Companies Act, 2013 read with Rule 14 of the Companies (Audit and Auditors) Rules, 2014, the remuneration payable to the Cost Auditor is required to be ratified by the Members of the Company. Accordingly, a resolution seeking Members' ratification for the remuneration payable to the Cost Auditor forms part of the Notice convening the ensuing Annual General Meeting.

The Company has filed the Cost Audit Report for the financial year ended March 31, 2017 submitted by Girikrishna Maniar, Cost Auditor on 5th October, 2017. The Cost Audit Report for the financial year ended March 31, 2018 shall be filed in due course.

SECRETARIAL AUDITOR

Pursuant to the provisions of Section 204 of the Companies Act, 2013 and the Companies (Appointment and Remuneration of Managerial Personnel) Rules, 2014, the Company has re-appointed M/s. Ragini Chokshi & Co., (Firm Registration Number 92897) Company Secretaries to undertake the Secretarial Audit of the Company for the financial year 2018-19.

The Secretarial Audit Report issued by M/s. Ragini Chokshi & Co., Secretarial Auditor of the Company for the year ended March 31, 2018 is annexed as "Annexure - 6" to the Directors' Report.

ACKNOWLEDGEMENT

Your Directors would like to express their sincere appreciation for the assistance and cooperation received from our bankers, employees, auditors and consultants during the period under review. The Directors sincerely appreciate the high degree of professionalism, commitment and dedication displayed by employees at all levels. The Directors also place on record their gratitude to the Members for their continued support and confidence.

By Order of the Board

Sd/-

Jasvantlal G. Shah Chairman (DIN: 00372600)

Registered Office:

3-A, Shiv Sagar Estate, North Wing, Dr. Annie Besant Road, Worli, Mumbai - 400 018

Place: Mumbai. Date: May 25, 2018

ANNEXURE '1' TO THE DIRECTORS' REPORT

(Under Section 134 of the Companies Act, 2013)

1. CONSERVATION OF ENERGY:

Form for Disclosure of Particulars with respect to Conservation of Energy.

A. Power and fuel consumption:

	1.	Electricity	Current Year 2017-18	Previous Year 2016-17
		(a) Purchased		
		Units	3614572	2997834
		Total amount (₹ In lakhs)	295.12	238.77
		Rate/unit (₹ In lakhs)	8.16	7.96
		(b) Own generation		
		Rate/Unit (₹ In lakhs)	Nil	Nil
	2.	Coal	Nil	Nil
	3.	Light Diesel Oil		
		Quantity (KL)	266.82	164.21
		Total cost (₹ In lakhs)	91.82	50.81
		Average rate per ltr. (₹ In lakhs)	34.41	30.94
	4.	Other/Internal generation	N. A.	N. A.
B.	Со	nsumption per unit of production		
	Ele	ectricity KWH	5.26	5.10
	Lig	ht Diesel Oil Ltrs.	0.39	0.28
	Coa	pal	N.A.	N.A.
	Oth	her	N.A.	N.A.
2. TE	CHN	NOLOGY ABSORPTION		
A.	Res	search & Development (R&D)	Nil	Nil
B.	Tec	chnology absorption, adoption and innovation	Nil	Nil

3. FOREIGN EXCHANGE EARNINGS AND OUTGO

- A. **Earnings**: The FOB value of export of the Company during the year aggregated to ₹ 10,428 lakhs as against ₹ 8,456 lakhs in the previous year.
- B. **Outgo**: The CIF value of outgo in foreign exchange of the company by way of imports, payment of commission, exhibition and traveling expenses aggregated to ₹ 14,138 lakhs during the year as against ₹ 13,513 lakhs in the previous year.



ANNEXURE - '2' TO THE DIRECTORS' REPORT

ANNUAL REPORT ON CORPORATE SOCIAL RESPONSIBILITY (CSR) ACTIVITIES

[Pursuant to Section 134(3)(o) of the Companies Act, 2013 read with Rule 8(1) of the Companies (Corporate Social Responsibility Policy) Rules, 2014]

1	A brief outline of the Company's CSR policy including overview of projects or programs proposed to be undertaken and a reference to the web-link to the CSR policy and projects or programs.	undertaken by the Company few directly and few through implementing agency. The Company has framed a CSR Policy in compliance with the provisions of the Companies Act, 2013 and the same is placed on the Company's website and the			
2	Composition of CSR Committee	web link for the same is www.anuhpharma.com 1. Mr. Jasvantlal G. Shah - Chairman & Independent Director			
		2. Mr. Arun Todarwal, Member & Independent Director			
		3. Mr. Bipin Shah, Member & Managing Director			
3	Average net profit of the company for last three financial years	₹ 30,72,09,325/-			
4	Prescribed CSR Expenditure (two per cent. of the amount as in item 3 above)	₹ 61,44,186/-			
5	Details of CSR spent during the financial year.				
	(1) Total amount to be spent for the F.Y. 2017-18	₹ 61,44,186/-			
	(2) Amount unspent, if any;	₹ 4,02,386/-			
	(3) Reason unspent CSR amount:	CSR Commitments for the financial year 2017-18 was not fulfilled because of delay in approved projects, the Company would spend the same in the next financial year and that CSR contribution would not be counted as next year's CSR commitments.			
	(4) Manner in which the amount spent during the financial year	As per statement herein below			

MANNER IN WHICH THE CSR AMOUNT SPENT DURING THE FINANCIAL YEAR 2017-18 IS DETAILED BELOW:

Sr. No.	CSR Projects / Activities Identified	Sector in which the project is covered	Locations	Amount Outlay (Budget) Project or Programs wise	Amount Spent on the project or programs	Cumulative Expenditure Up to reporting period	Amount spent: Direct or through implementing agency*
				₹ Lakhs	₹ Lakhs	₹ Lakhs	
1.	Donation given to Shabri Chhatralaya	Providing Education	Local Area	4	4	4	Through Implementing Agency - K. M. Sonawala Charitable Trust, Kaprada
2.	Donated Bubble CPAP with Humidifier, machine to be used for new born babies to BYL Nair Hospital	Providing Medical Aid	Local Area	5.25	5.25	9.25	Through Implementing Agency- Sevantilal Kantilal Trust, Mumbai
3.	Donation Given to the United Orphanage for the Disabled	0	Local Area	1.15	1.15	10.4	Direct

	CSR Projects / Activities Identified	Sector in which the project is covered	Locations	Amount Outlay (Budget) Project or Programs wise	Amount Spent on the project or programs	Cumulative Expenditure Up to reporting period	Amount spent: Direct or through implementing agency*
				₹ Lakhs	₹ Lakhs	₹ Lakhs	
4.	Donation Given to the H. H. Mehta Charitable Trust towards Bakri Eid Jiv Raksha Abhiyan	Animal Welfare	Local Area	0.48	0.48	10.88	Direct
5.	Donation given to In Defense of Animals, India	Animal Welfare	Local Area	0.25	0.25	11.13	Direct
6.	Donation given to Rotary Sanskardham Academy & Kelavani Mandal	Promoting Education	Local Area	3	3	14.13	Direct
	Donation given to Thane Belapur Industries Association	Promoting Education	Local Area	0.10	0.10	14.23	Direct
8.	Donation of Dividend received on HDFC Charity Fund for Cancer Cure	Providing Medical Aid	Local Area	1.94	1.94	16.17	Direct
9.	Donation given to Leprosy Mission Trust India	Providing Medical Aid	Local Area	0.10	0.10	16.27	Direct
10.	Donation given to Nana Palkar Smruti Samiti for the purpose of funding the cost of Dialyser and Tubing	Providing Medical Aid	Local Area	5.15	5.15	21.42	Direct
11.	Donation given to Maharashtra Sport Education Academy	Promoting Education	Local Area	0.25	0.25	21.67	Through Implementing Agency – Maharashtra Sports Education Academy, Tarapur
	Donation given to Shivtej Yuva Pratishthan, Boisar for distribution of study material	Promoting Education	Local Area	0.15	0.15	21.82	Through Implementing Agency - Sevantilal Kantilal Trust, Mumbai
13.	Donation given to Malabar Hill Rotary Foundation for upgradation and refurbishment of the Endoscopy Department, KEM Hospital	Providing Medical Aid	Local Area	0.10	0.10	21.92	Through Implementing Agency - Malabar Hill Rotary Foundation

	CSR Projects / Activities Identified	Sector in which the project is covered	Locations	Amount Outlay (Budget) Project or Programs wise	Amount Spent on the project or programs	Cumulative Expenditure Up to reporting period	Amount spent: Direct or through implementing agency*
				₹ Lakhs	₹ Lakhs	₹ Lakhs	
14.	Donation given to Rotary Club Bombay Charities Trust No. 3	Promoting Education	Local Area	0.50	0.50	22.42	Through Implementing Agency - Rotary Club Bombay Charities Trust No. 3
15.	Donation given to Patan Jain Mandal for the construction of Science College at Patan, Gujatat	Promoting Education	Local Area	30	30	52.42	Through Implementing Agency - Sevantilal Kantilal Trust, Mumbai
16.	Donation given to Swajan Foundation towards Anaaj Vitaran Yojana for Kidney Dialysis Patients	Eradicating Hunger	Local Area	5	5	57.42	Through Implementing Agency - Swajan Foundation, Mumbai

ANNEXURE - '3' TO THE DIRECTORS' REPORT

FORM NO. MGT - 9

EXTRACT OF ANNUAL RETURN AS ON THE FINANCIAL YEAR ENDED MARCH 31, 2018

[Pursuant to Section 92(3) of the Companies Act, 2013, and Rule 12(1) of the Companies (Management and Administration) Rules, 2014]

I. REGISTRATION AND OTHER DETAILS

details

i) CIN L24230MH1960PLC011586

ii) Registration Date 19/02/1960

iii) Name of the Company Anuh Pharma Limited

iv) Category / Sub-Category of the Company Public Company Limited by Shares

v) Address of the Registered Office and contact 3-A Shivsagar Estate, North Wing,

Tel: 91-22-6622 7575; Fax: 91-22-6622 7600

Email ID: anuh@sk1932.com Website: www.anuhpharma.com

vi) Whether listed Company Yes

vii) Name, address and contact details of Registrar M/s Bigshare Services Pvt. Ltd. and Transfer Agent, if any 1st Floor, Bharat Tin Works Build

1st Floor, Bharat Tin Works Building, Opp. Vasant Oasis, Makwana Road, Marol, Andheri East Mumbai 400059

Tel: +91-22-62638200; Fax: +91-22-62638299

Dr. Annie Besant Road, Worli, Mumbai - 400 018

Email: investor@bigshareonline.com Website: www.bigshareonline.com

II. PRINCIPAL BUSINESS ACTIVITIES OF THE COMPANY

All th	All the business activities contributing 10% or more of the total turnover of the Company shall be stated:-								
SR.	Name and Description of		NIC Code of the	% to total turnover of					
No.	main products / services		Product / Service	the Company					
1	1 Manufacture of pharmaceuticals, medicinal 210 100								
	chemical and botanical products								

III. PARTICULARS OF HOLDING, SUBSIDIARY AND ASSOCIATE COMPANIES -

Sr. No.	NAME AND ADDRESS OF THE COMPANY	CIN/GIN	HOLDING/ SUBSIDIARY/ ASSOCIATE	% of shares held	Applicable Section
			NA		

IV. SHARE HOLDING PATTERN (Equity Share Capital Breakup as percentage of Total Equity)

(i) Category-wise Share Holding

Category of Shareholders		Shares held of the year -					held at the 6 - 31/03/2018		% Change
	Demat	Physical	Total	% of Total Shares	Demat	Physical	Total	% of Total Shares	during the year
A. Promoters									
(1) Indian									
a) Individual/ HUF	9318332	0	9318332	37.19	9327984	0	9327984	37.23	0.04
b) Central Govt	0	0	0	0	0	0	0	0	0.00
c) State Govt(s)	0	0	0	0	0	0	0	0	0.00
d) Bodies Corp.	0	0	0	0	0	0	0	0	0.00
e) Bank/FI	0	0	0	0	0	0	0	0	0.00
f) Any Other (Specify)									

Category of Shareholders		Shares held of the year -					held at the 6 31/03/2018		% Change
	Demat	Physical	Total		Demat	Physical	Total		
(i) Directors' relatives	0	0	0	0	0	0	0	0.00	0.00
(ii) Group companies	47922	0	47922	0.19	47922	0	47922	0.19	0.00
(iii) Promoters' Immediate Relatives	8558722	4000	8562722	34.17	8571072	0	8571072	34.21	0.03
Sub-Total (A)(1):-	17924976	4000	17927976	71.55	17946978	0	17946978	71.63	0.07
(2) Foreign									
a) NRIs-Individuals	3600	0	3600	0.01	3600	0	3600	0.01	0.00
b) Other Individuals	0	0	0	0	0	0	0	0.00	0.00
c) Bodies Corp.	0	0	0	0	0	0	0	0.00	0.00
d) Bank/Fl	0	0	0	0	0	0	0	0.00	0.00
e) Any Other (Specify)									
Sub-total (A) (2):-	3600	0	3600	0.01	3600	0	3600	0.01	0.00
Total Share Holder of Promoters (A)=(A)(1)+(A)(2)	17928576	4000	17931576	71.57	17950578	0	17950578	71.64	0.07
B. Public Shareholding									
1. Institutions									
a) Mutual Funds	0	0	0	0	0	0	0	0	0
b) Bank/ Fl	0	0	0	0	150	0	150	0.00	0.00
c) Central Govt	0	0	0	0	0	0	0	0.00	0.00
d) State Govt(s)	0	0	0	0	0	0	0	0.00	0.00
e) Venture Capital Funds	0	0	0	0	0	0	0	0.00	0.00
f) Insurance Companies	0	0	0	0	0	0	0	0.00	0.00
g) Flls	0	0	0	0	0	0	0	0.00	0.00
h) Foreign Venture Capital Funds	0	0	0	0	0	0	0	0.00	0.00
i) Others (specify)									
k) Foreign Portfolio Investor	0	0	0	0	0	0	0	0.00	0.00
Alternate Investment Fund	73389	0	73389	0.29	150	0	150	0.00	(0.29)
Sub-total (B) (1) :-	73389	0	73389	0.29	150	0	150	0.00	(0.29)
2. Non- Institutions									
a) Bodies Corp.	453215	14400	467615	1.87	414488	14400	428888	1.71	(0.15)
i) Indian									
ii) Overseas									
b) Individuals									
i) Individual shareholders holding nominal share capital upto ₹ 1 lakh	4542253	196990	4739243	18.93	4664587	176190	176190	19.32	0.41
ii) Individual shareholders holding nominal share capital in excess of ₹ 1 Lakh	1570244	86400	1656644	6.61	1515122	86400	1601522	6.39	(0.22)

Category of Shareholders			d at the beg 01/04/2017			of Shares l			% Change
	Demat	Physical	Total	% of Total Shares	Demat	Physical	Total	% of Total Shares	during the year
c) Others (specify)									
Non Resident Indians (NRI)	106711	0	106711	0.43	133163	0	133163	0.53	0.11
Non Resident Indians (Repat)	700	0	700	0.00	9061	0	9061	0.04	0.03
Non Resident Indians (Non-Repat)	48160	0	48160	0.19	54293	0	54293	0.22	0.02
Trusts	0	0	0	0	0	0	0	0.00	0.00
Clearing Members	26208	0	26208	0.10	32265	0	32265	0.13	0.02
Directors' Relatives	4754	0	4754	0.02	4754	0	4754	0.02	0.00
Employees	0	0	0	0	0	0	0	0.00	0.00
Foreign Nationals	0	0	0	0	0	0	0	0.00	0.00
Overseas Bodies corporates	0	0	0	0	0	0	0	0.00	0.00
Unclaimed Suspense Account	0	0	0	0	0	0	0	0.00	0.00
IEPF	0	0	0	0	549	0	549	0.00	0.00
Qualified Foreign Investor	0	0	0	0	0	0	0	0.00	0.00
Sub-total (B) (2):-	6753245	297790	7051035	28.14	6828282	276990	7105272	28.36	0.22
Total Public Shareholding (B)=(B)(1)+(B)(2)	6826634	297790	7124424	28.43	6828432	276990	7105422	28.36	(0.07)
Total (A)+(B)	24754210	301790	25056000	100.00	24779010	276990	25056000	100.00	0.00
C. Shares held by Custodian for GDRs & ADRs	0	0	0	0	0	0	0	0	0.00
Grand Total (A+B+C)	24754210	301790	25056000	100.00	24779010	276990	25056000	100.00	0.00

(ii) Shareholding of Promoters

Sr. No.	NAME	Sharehold	ling at the be year 01/04/2	eginning of the	Sharehol	ding at the e 31/03/201	nd of the year 8	% Change in shareholding
		Number of Shares	% Shares of the Company	% of Shares Pledged/ encumbered to total shares	Number of Shares	% Shares of the Company	% of Shares Pledged/ encumbered to total shares	during the year
1	Amisha D Kocha	50430	0.2013	0.0000	50930	0.2033	0.0000	0.0020
2	Anila Vinod Shah	10600	0.0423	10600.0000	11400	0.0455	11400.0000	0.0032
3	Aruna Navnit Shah	1260	0.0050	0.0000	1260	0.0050	0.0000	0.0000
4	Bharat Nemchand Shah (HUF)	352107	1.4053	0.0000	352107	1.4053	0.0000	0.0000
5	Bharat Nemchand Shah	751416	2.9989	0.0000	761568	3.0395	0.0000	0.0405
6	Bharati Bipin Shah	4868700	19.4313	0.0000	4868700	19.4313	0.0000	0.0000
7	Bijal Kaushal Shroff	66666	0.2661	0.0000	66666	0.2661	0.0000	0.0000
8	Bipin Nemchand Shah	1559930	6.2258	0.0000	1559930	6.2258	0.0000	0.0000

Sr. No.	NAME	Sharehold	ding at the be year 01/04/2	eginning of the	Sharehold	ding at the e 31/03/201	nd of the year 8	% Change in shareholding
		Number of Shares	% Shares of the Company	% of Shares Pledged/ encumbered to total shares	Number of Shares	% Shares of the Company	% of Shares Pledged/ encumbered to total shares	during the year
9	Bipin Nemchand Shah (HUF)	2123550	8.4752	0.0000	2123550	8.4752	0.0000	0.0000
10	Chandrika K. Shah	4341	0.0173	0.0000	4341	0.0173	0.0000	0.0000
11	Damyanti N Shah	14283	0.0570	0.0000	14283	0.0570	0.0000	0.0000
12	Dina Satish Shah	650821	2.5975	0.0000	650321	2.5955	0.0000	-0.0020
13	Gaurav Satish Shah	800172	3.1935	0.0000	800172	3.1935	0.0000	0.0000
14	Harshit Bharat Shah	22140	0.0884	0.0000	22140	0.0884	0.0000	0.0000
15	Hemant Babubhai Choksi	6291	0.0251	0.0000	6291	0.0251	0.0000	0.0000
16	Indu K Mody	7200	0.0287	0.0000	7200	0.0287	0.0000	0.0000
17	Japosha Trading LLP	47922	0.1913	0.0000	47922	0.1913	0.0000	0.0000
18	Ketan Lalitkumar Shah	260100	1.0381	0.0000	260100	1.0381	0.0000	0.0000
19	Kinjal Siddharth Jhaveri	77790	0.3105	0.0000	77790	0.3105	0.0000	0.0000
20	Kiran Piyush Shah	3167	0.0126	0.0000	3367	0.0134	0.0000	0.0008
21	Lalitkumar Popatlal Shah	2206392	8.8058	0.0000	2206392	8.8058	0.0000	0.0000
22	Madhurika Narendra Shah	3000	0.0120	0.0000	3000	0.0120	0.0000	0.0000
23	Mahesh Kantilal Shah	45000	0.1796	0.0000	45000	0.1796	0.0000	0.0000
24	Mrudula Jayantilal Shah	584964	2.3346	0.0000	584964	2.3346	0.0000	0.0000
25	Mrudula Praful Shah	29550	0.1179	0.0000	29550	0.1179	0.0000	0.0000
26	Mukesh Kantilal Shah	3600	0.0144	0.0000	3600	0.0144	0.0000	0.0000
27	Neela Pradeep Shah	400	0.0016	0.0000	500	0.0020	0.0000	0.0004
28	Nina Vijay Shah	10096	0.0403	0.0000	10096	0.0403	0.0000	0.0000
29	Panna Mahesh Shah	50000	0.1996	0.0000	50000	0.1996	0.0000	0.0000
30	Praful Kantilal Shah	115166	0.4596	0.0000	115166	0.4596	0.0000	0.0000
31	Prafulla Lalitkumar Shah	1483500	5.9207	0.0000	1483500	5.9207	0.0000	0.0000
32	Riddhi Kalapi Shah	62546	0.2496	0.0000	62546	0.2496	0.0000	0.0000
33	Ritesh Bipin Shah	574752	2.2939	0.0000	577702	2.3056	0.0000	0.0118
34	Rohan Mahesh Shah	20000	0.0798	0.0000	20000	0.0798	0.0000	0.0000
35	Rohit Kirtilal Shah	4600	0.0184	0.0004	-	-	-	(0.0004)

Sr. No.	NAME	Sharehold	ling at the be year 01/04/2	eginning of the	Sharehold	ding at the e 31/03/201	nd of the year 8	% Change in shareholding
		Number of Shares	% Shares of the Company	% of Shares Pledged/ encumbered to total shares	Number of Shares	% Shares of the Company	% of Shares Pledged/ encumbered to total shares	during the year
36	Rupa Paresh Shah	750	0.0030	0.0000	750	0.0030	0.0000	0.0000
37	Samir Jayantilal Shah	411251	1.6413	0.0000	421251	1.6812	0.0000	0.0399
38	Surekha Bharat Shah	45873	0.1831	0.0000	45873	0.1831	0.0000	0.0000
39	Urmila Kirtilal Shah	11550	0.0461	0.0000	11550	0.0461	0.0000	0.0000
40	Urvashi Manoj Sanghavi	3600	0.0144	0.0000	3600	0.0144	0.0000	0.0000
41	Vikram Kirtilal Shah	500	0.0020	0.0000	500	0.0020	0.0000	0.0000
42	Vinoo K. Shah	400	0.0016	0.0000	-	-	-	0.0000
43	Vivek Bipin Shah	585000	2.3348	0.0000	585000	2.3348	0.0000	0.0000
		17931376	71.5652	10600.0000	17950578	71.6418	11400.0000	0.0766

(iii) Change in Promoters' Shareholding (Please specify, if there is no change)

Sr. No.	Date of Change	beginnir	nolding at the ng of the year – /04/2017	Reasons	during	Shareholding the year – 3/2018
		No. of Shares	% of total shares of the Company		No. of Shares	% of total shares of the Company
	wise Increase / (Decrease) in ase / (Decrease) (E.g. Allotme		specifying t	he reasons for		
	At the beginning of the Year	17932576	71.5700		17932576	71.5700
1	04/07/2017	0	0.0000	Same	17932576	71.5700
2	14/04/2017	0	0.0000	Same	17932576	71.5700
3	21/04/2017	0	0.0000	Same	17932576	71.5700
4	28/04/2017	0	0.0000	Same	17932576	71.5700
5	05/05/2017	0	0.0000	Same	17932576	71.5700
6	05/12/2017	0	0.0000	Same	17932576	71.5700
7	19/05/2017	0	0.0000	Same	17932576	71.5700
8	26/05/2017	0	0.0000	Same	17932576	71.5700
9	06/02/2017	0	0.0000	Same	17932576	71.5700
10	06/09/2017	0	0.0000	Same	17932576	71.5700
11	16/06/2017	0	0.0000	Same	17932576	71.5700
12	23/06/2017	0	0.0000	Same	17932576	71.5700
13	30/06/2017	200	0.0008	Buy	17932776	71.5708
14	07/07/2017	0	0.0000	Same	17932776	71.5708
15	14/07/2017	0	0.0000	Same	17932776	71.5708
16	21/07/2017	0	0.0000	Same	17932776	71.5708
17	28/07/2017	0	0.0000	Same	17932776	71.5708
18	08/04/2017	0	0.0000	Same	17932776	71.5708
19	08/11/2017	989	0.0039	Buy	17933765	71.5747



Sr. No.	Date of Change	beginniı	holding at the ng of the year – 1/04/2017	Reasons	during	Cumulative Shareholding during the year – 31/03/2018		
		No. of Shares	% of total shares of the Company		No. of Shares	% of total shares of the Company		
	wise Increase / (Decrease) in ase / (Decrease) (E.g. Allotmer				r specifying t	he reasons for		
	, , , ,				4=000=0=	_,		
20	18/08/2017	0	0.0000	Same	17933765	71.5747		
21	25/08/2017	8398	0.0335	Buy	17942163	71.6082		
22	09/01/2017	613	0.0024	Buy	17942776	71.6107		
23	09/08/2017	0	0.0000	Same	17942776	71.6107		
24	15/09/2017	0	0.0000	Same	17942776	71.6107		
25	18/09/2017	0	0.0000	Same	17942776	71.6107		
26	22/09/2017	400	0.0016	Sell	17942376	71.6091		
27	29/09/2017	600	0.0024	Sell	17941776	71.6067		
28	30/09/2017	0	0.0000	Same	17941776	71.6067		
29	10/06/2017	1500	0.0060	Sell	17940276	71.6007		
30	13/10/2017	7852	0.0313	Buy	17948128	71.6321		
31	20/10/2017	0	0.0000	Same	17948128	71.6321		
32	27/10/2017	0	0.0000	Same	17948128	71.6321		
33	31/10/2017	200	0.0008	Sell	17947928	71.6313		
34	11/03/2017	100	0.0004	Buy	17948028	71.6317		
35	11/10/2017	0	0.0000	Same	17948028	71.6317		
36	17/11/2017	0	0.0000	Same	17948028	71.6317		
37	24/11/2017	0	0.0000	Same	17948028	71.6317		
38	12/01/2017	0	0.0000	Same	17948028	71.6317		
39	12/08/2017	0	0.0000	Same	17948028	71.6317		
40	15/12/2017	0	0.0000	Same	17948028	71.6317		
41	22/12/2017	0	0.0000	Same	17948028	71.6317		
42	29/12/2017	400	0.0016	Sell	17947628	71.6301		
43	30/12/2017	0	0.0000	Same	17947628	71.6301		
44	01/05/2018	0	0.0000	Same	17947628	71.6301		
45	01/12/2018	0	0.0000	Same	17947628	71.6301		
46	19/01/2018	0	0.0000	Same	17947628	71.6301		
47	26/01/2018	0	0.0000	Same	17947628	71.6301		
48	02/02/2018	0	0.0000	Same	17947628	71.6301		
49	02/09/2018	2950	0.0118	Buy	17950578	71.6418		
50	16/02/2018	0	0.0000	Same	17950578	71.6418		
51	23/02/2018	0	0.0000	Same	17950578	71.6418		
52	03/02/2018	0	0.0000	Same	17950578	71.6418		
53	03/09/2018	0	0.0000	Same	17950578	71.6418		
54	16/03/2018	0	0.0000	Same	17950578	71.6418		
55	23/03/2018	0	0.0000	Same	17950578	71.6418		
56	30/03/2018	0	0.0000	Same	17950578	71.6418		
57	31/03/2018	0	0.0000	Same	17950578	71.6418		
31	At the end of the Year	U	0.0000	Jame	17930370	71.0410		

(iv) Shareholding Pattern of top ten Shareholders (Other than Directors, Promoters and Holders of GDRs and ADRs):

Sr. No.	For Each of the Top 10 Shareholders	Shareholding at the beginning of the year (01.04.2017) / End of the year (31.03.2018)		Date	Increase/ (Decrease) in Shareholding	Reason	Cumulative Shareholding during the year	
		No. of Shares	% of total shares of the Company				No. of Shares	% of total shares of the Company
1	KISHAN GOPAL MOHTA	228,000	0.91	31/03/2017	0	Transfer	228,000	0.91
		228,000	0.91	31/03/2018	0	Transfer	228,000	0.91
2	JASMINE SAMIR SHAH	166,140	0.66	31/03/2017	0	Transfer	166,140	0.66
		166,140	0.66	31/03/2018	0	Transfer	166,140	0.66
3	ASHOK J THAWANI	133,320	0.53	31/03/2017	0	Transfer	133,320	0.53
		133,320	0.53	31/03/2018	0	Transfer	133,320	0.53
4	AADISHU SECURITIES PRIVATE LTD	122,748	0.49	31/03/2017	0	Transfer	122,748	0.49
				21/04/2017	-13872	Transfer	108,876	0.43
				31/03/2018	0	Transfer	108,876	0.43
5	AMIT ASHOK THAWANI	109,589	0.44	31/03/2017	0	Transfer	109,589	0.44
				13/10/2017	-7998	Transfer	101,591	0.41
				27/10/2017	-12608	Transfer	88,983	0.36
				03/11/2017	-10251	Transfer	78,732	0.31
				10/11/2017	-8484	Transfer	70,248	0.28
				08/12/2017	-611	Transfer	69,637	0.28
				15/12/2017	-2214	Transfer	67,423	0.27
				22/12/2017	-15258	Transfer	52,165	0.21
				29/12/2017	-10100	Transfer	42,065	0.17
				30/12/2017	-1000	Transfer	41,065	0.16
				05/01/2018	-3757	Transfer	37,308	0.15
				12/01/2018	-2000	Transfer	35,308	0.14
				02/02/2018	1000	Transfer	36,308	0.14
		36,308	0.14	31/03/2018	0	Transfer	36,308	0.14
6	DHANISHTA RITESH SHAH	90,000	0.36	31/03/2017	0	Transfer	90,000	0.36
		90,000	0.36	31/03/2018	0	Transfer	90,000	0.36
7	HEMRUCHI VIVEK SHAH	90,000	0.36	31/03/2017	0	Transfer	90,000	0.36
		90,000	0.36	31/03/2018	0	Transfer	90,000	0.36
8	ASHWINI KUMAR PURI	83,810	0.33	31/03/2017	0	Transfer	83,810	0.33
				21/04/2017	-1000	Transfer	82,810	0.33
				28/04/2017	-3000	Transfer	79,810	0.32
				16/06/2017	-6000	Transfer	73,810	0.29
				08/09/2017	-9800	Transfer	64,010	0.26
				08/12/2017	-2000	Transfer	62,010	0.25
				15/12/2017	-2000	Transfer	60,010	0.24
				22/12/2017	-2000	Transfer	58,010	0.23
				12/01/2018	-3000	Transfer	55,010	0.22
		55,010	0.22	31/03/2018	0	Transfer	55,010	0.22
9	MARWADI SHARES AND FINANCE LTD.	85,865	0.34	31/03/2017	0	Transfer	85,865	0.34
				07/04/2017	-375	Transfer	85,490	0.34
				14/04/2017	222	Transfer	85,712	0.34
				21/04/2017	846	Transfer	86,558	0.35

Shares shares of the Shares sh	Sr. No.	For Each of the Top 10 Shareholders	Shareholding at the beginning of the year (01.04.2017) / End of the year (31.03.2018)		Date	Increase/ (Decrease) in Shareholding	Reason	Cumulative Shareholding during the year	
05/05/2017				shares of the					% of total shares of the Company
12/05/2017					28/04/2017	292	Transfer	86,850	0.35
19/05/2017 70 Transfer 86,481 26/05/2017 -51671 Transfer 34,810 02/06/2017 -2801 Transfer 31,669 09/06/2017 -340 Transfer 31,669 16/06/2017 -70 Transfer 31,599 23/06/2017 1090 Transfer 32,689 30/06/2017 -970 Transfer 32,689 07/07/2017 50655 Transfer 82,374 14/07/2017 -370 Transfer 82,004 12/07/2017 -50 Transfer 82,004 21/07/2017 -50 Transfer 82,314 28/07/2017 -46755 Transfer 82,314 04/08/2017 -46755 Transfer 82,314 11/08/2017 -1426 Transfer 36,985 11/08/2017 -1426 Transfer 37,972 25/08/2017 -1000 Transfer 37,972 01/09/2017 -5 Transfer 37,972 01/09/2017 -5 Transfer 37,972 01/09/2017 -50 Transfer 37,457 22/09/2017 -50 Transfer 37,457 22/09/2017 -15 Transfer 37,457 22/09/2017 -15 Transfer 37,457 22/09/2017 -15 Transfer 37,597 22/10/2017 -9185 Transfer 37,597 22/10/2017 -9185 Transfer 30,928 22/11/2017 -46 Transfer 30,928 22/11/2017 -46 Transfer 30,928 22/11/2017 -40 Transfer 30,928 22/11/2017 -40 Transfer 30,928 22/11/2017 -40 Transfer 30,928 22/11/2017 -40 Transfer 30,920 31/10/2017 -40 Transfer 30,920 31/10/2017						11	Transfer	86,861	0.35
28(05)2017 -51671 Transfer 34,810 02(06)2017 -2801 Transfer 32,009 09(06)2017 -340 Transfer 31,699 18(06)2017 -70 Transfer 31,599 23(06)2017 -1090 Transfer 31,719 23(06)2017 -970 Transfer 31,719 07(07)2017 -50655 Transfer 32,889 14(07)2017 -370 Transfer 82,374 14(07)2017 -370 Transfer 82,004 21(07)2017 -50 Transfer 82,004 21(07)2017 -50 Transfer 82,004 28(07)2017 -360 Transfer 82,314 04(08)2017 -46755 Transfer 35,559 11(08)2017 -132 Transfer 36,985 18(08)2017 -132 Transfer 36,985 18(08)2017 -133 Transfer 36,972 25(08)2017 -1000 Transfer 37,972 01(09)2017 -5 Transfer 37,977 15(09)2017 -250 Transfer 37,507 22(09)2017 -50 Transfer 37,507 22(09)2017 -50 Transfer 37,457 29(09)2017 -50 Transfer 37,507 29(09)2017 -50 Transfer 37,507 29(09)2017 -50 Transfer 37,507 29(09)2017 -50 Transfer 37,507 29(09)2017 -50 Transfer 37,457 29(09)2017 -50 Transfer 37,507 29(09)2017 -50 Transfer 37,457 29(09)2017 -50 Transfer 37,602 29(10)2017 -96 Transfer 30,902 29(11)2017 -40 Transfer 30,902 29(11)2017 -40 Transfer 30,902 29(11)2017 -1390 Transfer 28,210 29(11)2017 -1390 Transfer 28,210 29(11)2017 -1390 Transfer 28,210 29(11)2018 -1500 Transfer 22,010						-450	Transfer	86,411	0.34
02/06/2017					19/05/2017	70	Transfer	86,481	0.35
09/06/2017 -340 Transfer 31,669 18/06/2017 -70 Transfer 31,599 23/06/2017 1090 Transfer 32,689 30/06/2017 1090 Transfer 32,689 30/06/2017 1090 Transfer 32,689 30/06/2017 1090 Transfer 32,74 40/07/2017 50655 Transfer 82,374 14/07/2017 -370 Transfer 82,004 21/07/2017 -30 Transfer 81,954 28/07/2017 360 Transfer 82,314 04/06/2017 -46755 Transfer 36,985 11/08/2017 1426 Transfer 36,985 11/08/2017 -13 Transfer 36,972 25/08/2017 1000 Transfer 37,972 01/09/2017 -5 Transfer 37,967 08/09/2017 -250 Transfer 37,967 08/09/2017 -250 Transfer 37,422 08/10/2017 185 Transfer 37,442 08/10/2017 -30 Transfer 37,442 08/10/2017 -30 Transfer 37,967 29/09/2017 -30 Transfer 37,967 20/10/2017 -38 Transfer 37,967 20/10/2017 -98 Transfer 38,17 31/10/2017 -97 Transfer 39,928 03/11/2017 -200 Transfer 30,928 04/11/2017 -408 Transfer 30,928 04/11/2017 -408 Transfer 30,928 04/11/2017 -408 Transfer 30,920 08/12/2017 -180 Transfer 30,900 15/12/2017 -2090 Transfer 30,900 15/12/2017 -1390 Transfer 30,900 29/12/2017 -1390 Transfer 24,600 29/12/2017 -1390 Transfer 23,210 05/01/2018 -1200 Transfer 22,010					26/05/2017	-51671	Transfer	34,810	0.14
16/06/2017 -70 Transfer 31,599					02/06/2017	-2801	Transfer	32,009	0.10
23/06/2017 1090 Transfer 32,689 30/06/2017 -970 Transfer 31,719 77/07/2017 50655 Transfer 82,374 14/07/2017 -370 Transfer 82,004 21/07/2017 -50655 Transfer 82,004 21/07/2017 -50 Transfer 82,004 21/07/2017 -50 Transfer 82,314 28/07/2017 -300 Transfer 82,314 28/07/2017 -46755 Transfer 82,314 30,08/2017 -46755 Transfer 35,559 11/08/2017 -1426 Transfer 36,985 18/08/2017 -13 Transfer 36,985 18/08/2017 -1000 Transfer 37,972 25/08/2017 -50 Transfer 37,972 30,09/2017 -5 Transfer 37,972 30,09/2017 -210 Transfer 37,757 30,09/2017 -250 Transfer 37,507 22/09/2017 -50 Transfer 37,442 30,09/2017 -15 Transfer 37,442 30,09/2017 -15 Transfer 37,442 31/0/2017 -30 Transfer 37,597 31/0/2017 -90 Transfer 37,502 31/10/2017 -91 Transfer 30,928 31/10/2017 -46 Transfer 30,928 31/10/2017 -46 Transfer 30,928 31/10/2017 -46 Transfer 30,928 31/10/2017 -40 Transfer 30,928 31/10/2017 -40 Transfer 30,902 31/12/2017 -40 Transfer 30,902					09/06/2017	-340	Transfer	31,669	0.10
30/06/2017 -970 Transfer 31,719					16/06/2017	-70	Transfer	31,599	0.13
07/07/2017 50655 Transfer 82,374 14/07/2017 -370 Transfer 82,004 21/07/2017 -50 Transfer 81,954 28/07/2017 360 Transfer 82,314 04/08/2017 -46755 Transfer 35,559 11/08/2017 1426 Transfer 36,986 18/08/2017 -13 Transfer 36,986 18/08/2017 -1000 Transfer 37,972 25/08/2017 1000 Transfer 37,967 01/09/2017 -5 Transfer 37,967 08/09/2017 -210 Transfer 37,757 15/09/2017 -250 Transfer 37,457 22/09/2017 -50 Transfer 37,457 22/09/2017 -15 Transfer 37,442 06/10/2017 -15 Transfer 37,442 06/10/2017 -30 Transfer 37,597 20/10/2017 -9185 Transfer 37,502 27/10/2017 -9185 Transfer 37,502 27/10/2017 -9185 Transfer 31,563 10/11/2017 -635 Transfer 30,928 24/11/2017 -46 Transfer 30,928 24/11/2017 -40 Transfer 30,902 15/12/2017 -100 Transfer 30,902 15/12/2017 -100 Transfer 30,902 15/12/2017 -100 Transfer 30,902 15/12/2017 -1200 Transfer 30,902 15/12/2017 -1300 Transfer 30,902						1090	Transfer	32,689	0.13
14/07/2017 -370 Transfer 82,004 21/07/2017 -50 Transfer 81,954 28/07/2017 -360 Transfer 82,314 04/08/2017 -46755 Transfer 35,559 11/08/2017 -1426 Transfer 36,985 18/08/2017 -131 Transfer 36,985 25/08/2017 -100 Transfer 37,972 01/09/2017 -5 Transfer 37,972 08/09/2017 -210 Transfer 37,967 15/09/2017 -250 Transfer 37,575 15/09/2017 -50 Transfer 37,457 22/09/2017 -50 Transfer 37,457 22/09/2017 -15 Transfer 37,457 29/09/2017 -15 Transfer 37,442 06/10/2017 -185 Transfer 37,597 13/10/2017 -95 Transfer 37,597 20/10/2017 -95 Transfer 37,597 20/10/2017 -95 Transfer 37,502 21/10/2017 <t< td=""><td></td><td></td><td></td><td></td><td>30/06/2017</td><td>-970</td><td>Transfer</td><td>31,719</td><td>0.13</td></t<>					30/06/2017	-970	Transfer	31,719	0.13
21/07/2017 -50 Transfer 81,954 28/07/2017 360 Transfer 82,314 04/08/2017 -46755 Transfer 35,559 11/08/2017 1426 Transfer 36,985 18/08/2017 -13 Transfer 36,972 25/08/2017 1000 Transfer 37,972 01/09/2017 -5 Transfer 37,967 08/09/2017 -210 Transfer 37,757 15/09/2017 -250 Transfer 37,507 22/09/2017 -50 Transfer 37,457 22/09/2017 -50 Transfer 37,457 22/09/2017 -50 Transfer 37,457 22/09/2017 -50 Transfer 37,442 06/10/2017 -15 Transfer 37,442 06/10/2017 -15 Transfer 37,507 22/09/2017 -50 Transfer 37,507 22/09/2017 -15 Transfer 37,442 06/10/2017 -95 Transfer 37,507 20/10/2017 -91 Transfer 37,502 27/10/2017 -9185 Transfer 37,502 27/10/2017 -9185 Transfer 29,292 03/11/2017 -9185 Transfer 39,502 27/10/2017 -635 Transfer 30,928 10/11/2017 -635 Transfer 30,928 24/11/2017 -46 Transfer 30,882 01/12/2017 -180 Transfer 30,092 15/12/2017 -180 Transfer 30,092 15/12/2017 -180 Transfer 30,092 15/12/2017 -190 Transfer 30,092 15/12/2017 -190 Transfer 28,812 22/12/2017 -190 Transfer 28,812 22/12/2017 -190 Transfer 28,812 22/12/2017 -190 Transfer 23,210 05/01/2018 -1200 Transfer 23,210					07/07/2017	50655		82,374	0.33
28/07/2017 360 Transfer 82,314 04/08/2017 -46755 Transfer 35,559 11/08/2017 1426 Transfer 36,985 18/08/2017 -13 Transfer 36,972 25/08/2017 1000 Transfer 37,972 01/09/2017 -5 Transfer 37,567 15/09/2017 -200 Transfer 37,507 22/09/2017 -50 Transfer 37,457 29/09/2017 -15 Transfer 37,442 06/10/2017 -18 Transfer 37,627 13/10/2017 -30 Transfer 37,627 13/10/2017 -918 Transfer 37,597 20/10/2017 -918 Transfer 37,597 20/10/2017 -918 Transfer 37,502 27/10/2017 -918 Transfer 37,502 27/10/2017 -918 Transfer 29,292 03/11/2017 2271 Transfer 31,563 10/11/2017 -635 Transfer 30,928 24/11/2017 <					14/07/2017	-370	Transfer		0.33
04/08/2017 -46755 Transfer 35,559 11/08/2017 1426 Transfer 36,985 18/08/2017 -13 Transfer 36,972 25/08/2017 1000 Transfer 37,972 01/09/2017 -5 Transfer 37,967 08/09/2017 -210 Transfer 37,757 15/09/2017 -250 Transfer 37,507 22/09/2017 -50 Transfer 37,457 29/09/2017 -15 Transfer 37,457 29/09/2017 -15 Transfer 37,457 29/09/2017 -15 Transfer 37,422 06/10/2017 -18 Transfer 37,527 13/10/2017 -30 Transfer 37,597 20/10/2017 -95 Transfer 37,597 20/10/2017 -95 Transfer 37,597 20/10/2017 -96 Transfer 37,597 20/10/2017 -918 Transfer 28,317 31/10/2017 -918 Transfer 29,329 03/11/2017 -					21/07/2017	-50	Transfer	81,954	0.30
11/08/2017 1426 Transfer 36,985 18/08/2017 -13 Transfer 36,972 25/08/2017 1000 Transfer 37,972 01/09/2017 -5 Transfer 37,967 08/09/2017 -210 Transfer 37,557 15/09/2017 -250 Transfer 37,507 22/09/2017 -50 Transfer 37,457 22/09/2017 -50 Transfer 37,457 22/09/2017 -50 Transfer 37,457 29/09/2017 -15 Transfer 37,442 306/10/2017 -15 Transfer 37,627 31/10/2017 -30 Transfer 37,627 31/10/2017 -95 Transfer 37,502 27/10/2017 -9185 Transfer 28,317 31/10/2017 -9185 Transfer 29,292 31/10/2017 -75 Transfer 30,928 31/10/2017 -75 Transfer 30,928 31/10/2017 -7635 Transfer 30,928 324/11/2017 -7635 Transfer 30,928 31/10/2017 -7635 Transfer 30,902 31/12/2017 -7635 Transfer 30,902					28/07/2017	360		· ·	0.3
18/08/2017 -13 Transfer 36,972 25/08/2017 1000 Transfer 37,972 01/09/2017 -5 Transfer 37,967 08/09/2017 -210 Transfer 37,757 15/09/2017 -250 Transfer 37,507 22/09/2017 -50 Transfer 37,457 29/09/2017 -15 Transfer 37,442 06/10/2017 185 Transfer 37,627 13/10/2017 -30 Transfer 37,592 20/10/2017 -95 Transfer 37,502 27/10/2017 -9185 Transfer 28,317 31/10/2017 -9185 Transfer 29,292 03/11/2017 -975 Transfer 29,292 03/11/2017 -635 Transfer 30,928 24/11/2017 -635 Transfer 30,928 24/11/2017 -635 Transfer 30,902 15/12/2017 -180 Transfer 30,902 15/12/2017 -209 Transfer 28,812 22/12/2017 <					04/08/2017	-46755	Transfer	35,559	0.14
25/08/2017 1000 Transfer 37,972 01/09/2017 -5 Transfer 37,967 08/09/2017 -210 Transfer 37,757 15/09/2017 -250 Transfer 37,507 22/09/2017 -50 Transfer 37,457 29/09/2017 -15 Transfer 37,442 06/10/2017 185 Transfer 37,627 13/10/2017 -30 Transfer 37,597 20/10/2017 -96 Transfer 37,502 27/10/2017 -9185 Transfer 37,502 27/10/2017 -9185 Transfer 28,317 31/10/2017 975 Transfer 29,292 03/11/2017 -635 Transfer 30,928 10/11/2017 -635 Transfer 30,928 24/11/2017 -46 Transfer 30,882 01/12/2017 -180 Transfer 30,902 15/12/2017 -200 Transfer 30,902 15/12/2017 -200 Transfer 30,902 15/12/2017 -200 Transfer 28,812 22/12/2017 -4212 Transfer 24,600 29/12/2017 -1390 Transfer 23,210 05/01/2018 -150 Transfer 22,010								,	0.15
01/09/2017 -5 Transfer 37,967 08/09/2017 -210 Transfer 37,757 15/09/2017 -250 Transfer 37,507 22/09/2017 -50 Transfer 37,457 29/09/2017 -15 Transfer 37,442 06/10/2017 185 Transfer 37,527 13/10/2017 -30 Transfer 37,597 20/10/2017 -95 Transfer 37,502 27/10/2017 -9185 Transfer 28,317 31/10/2017 975 Transfer 29,292 03/11/2017 2271 Transfer 31,563 10/11/2017 -635 Transfer 30,928 24/11/2017 -46 Transfer 30,882 01/12/2017 200 Transfer 31,082 08/12/2017 -180 Transfer 28,812 22/12/2017 -2090 Transfer 24,600 29/12/2017 -1390 Transfer 23,210 05/01/2018 -1200 Transfer 22,010 12/01/2018 <								,	0.1
08/09/2017 -210 Transfer 37,757 15/09/2017 -250 Transfer 37,507 22/09/2017 -50 Transfer 37,457 29/09/2017 -15 Transfer 37,442 06/10/2017 185 Transfer 37,627 13/10/2017 -30 Transfer 37,597 20/10/2017 -95 Transfer 37,502 27/10/2017 -9185 Transfer 28,317 31/10/2017 975 Transfer 29,292 03/11/2017 975 Transfer 31,563 10/11/2017 -635 Transfer 30,928 24/11/2017 -46 Transfer 30,882 01/12/2017 200 Transfer 30,902 15/12/2017 -180 Transfer 30,902 15/12/2017 -2090 Transfer 28,812 22/12/2017 -4212 Transfer 24,600 29/12/2017 -1390 Transfer 23,210 05/01/2018 -1200 Transfer 22,010 12/01/2018					25/08/2017	1000	Transfer	37,972	0.1
15/09/2017						1		-	0.1
22/09/2017 -50 Transfer 37,457 29/09/2017 -15 Transfer 37,442 06/10/2017 185 Transfer 37,627 13/10/2017 -30 Transfer 37,597 20/10/2017 -95 Transfer 37,502 27/10/2017 -9185 Transfer 28,317 31/10/2017 975 Transfer 29,292 03/11/2017 2271 Transfer 31,563 10/11/2017 -635 Transfer 30,928 24/11/2017 -46 Transfer 30,882 01/12/2017 200 Transfer 31,082 08/12/2017 -180 Transfer 30,902 15/12/2017 -2090 Transfer 28,812 22/12/2017 -4212 Transfer 24,600 29/12/2017 -1390 Transfer 23,210 05/01/2018 -1200 Transfer 21,860						-		-	0.1
29/09/2017								-	0.1
06/10/2017 185 Transfer 37,627 13/10/2017 -30 Transfer 37,597 20/10/2017 -95 Transfer 37,502 27/10/2017 -9185 Transfer 28,317 31/10/2017 975 Transfer 29,292 03/11/2017 2271 Transfer 31,563 10/11/2017 -635 Transfer 30,928 24/11/2017 -46 Transfer 30,882 01/12/2017 200 Transfer 31,082 08/12/2017 -180 Transfer 30,902 15/12/2017 -2090 Transfer 28,812 22/12/2017 -4212 Transfer 24,600 29/12/2017 -1390 Transfer 23,210 05/01/2018 -1200 Transfer 22,010 12/01/2018 -150 Transfer 21,860								-	0.1
13/10/2017 -30 Transfer 37,597 20/10/2017 -95 Transfer 37,502 27/10/2017 -9185 Transfer 28,317 31/10/2017 975 Transfer 29,292 03/11/2017 2271 Transfer 31,563 10/11/2017 -635 Transfer 30,928 24/11/2017 -46 Transfer 30,882 01/12/2017 200 Transfer 31,082 08/12/2017 -180 Transfer 30,902 15/12/2017 -2090 Transfer 28,812 22/12/2017 -4212 Transfer 24,600 29/12/2017 -1390 Transfer 23,210 05/01/2018 -1200 Transfer 22,010 12/01/2018 -150 Transfer 21,860						1	Transfer		0.1
20/10/2017						+		-	0.1
27/10/2017 -9185 Transfer 28,317 31/10/2017 975 Transfer 29,292 03/11/2017 2271 Transfer 31,563 10/11/2017 -635 Transfer 30,928 24/11/2017 -46 Transfer 30,882 01/12/2017 200 Transfer 31,082 08/12/2017 -180 Transfer 30,902 15/12/2017 -2090 Transfer 28,812 22/12/2017 -4212 Transfer 24,600 29/12/2017 -1390 Transfer 23,210 05/01/2018 -1200 Transfer 22,010 12/01/2018 -150 Transfer 21,860								_	0.1
31/10/2017 975 Transfer 29,292								-	0.1
03/11/2017 2271 Transfer 31,563 10/11/2017 -635 Transfer 30,928 24/11/2017 -46 Transfer 30,882 01/12/2017 200 Transfer 31,082 08/12/2017 -180 Transfer 30,902 15/12/2017 -2090 Transfer 28,812 22/12/2017 -4212 Transfer 24,600 29/12/2017 -1390 Transfer 23,210 05/01/2018 -1200 Transfer 22,010 12/01/2018 -150 Transfer 21,860					27/10/2017				0.1
10/11/2017 -635 Transfer 30,928 24/11/2017 -46 Transfer 30,882 01/12/2017 200 Transfer 31,082 08/12/2017 -180 Transfer 30,902 15/12/2017 -2090 Transfer 28,812 22/12/2017 -4212 Transfer 24,600 29/12/2017 -1390 Transfer 23,210 05/01/2018 -1200 Transfer 22,010 12/01/2018 -150 Transfer 21,860									0.1
24/11/2017 -46 Transfer 30,882 01/12/2017 200 Transfer 31,082 08/12/2017 -180 Transfer 30,902 15/12/2017 -2090 Transfer 28,812 22/12/2017 -4212 Transfer 24,600 29/12/2017 -1390 Transfer 23,210 05/01/2018 -1200 Transfer 22,010 12/01/2018 -150 Transfer 21,860								· ·	0.1
01/12/2017 200 Transfer 31,082 08/12/2017 -180 Transfer 30,902 15/12/2017 -2090 Transfer 28,812 22/12/2017 -4212 Transfer 24,600 29/12/2017 -1390 Transfer 23,210 05/01/2018 -1200 Transfer 22,010 12/01/2018 -150 Transfer 21,860									0.12
08/12/2017 -180 Transfer 30,902 15/12/2017 -2090 Transfer 28,812 22/12/2017 -4212 Transfer 24,600 29/12/2017 -1390 Transfer 23,210 05/01/2018 -1200 Transfer 22,010 12/01/2018 -150 Transfer 21,860						1			0.12
15/12/2017 -2090 Transfer 28,812 22/12/2017 -4212 Transfer 24,600 29/12/2017 -1390 Transfer 23,210 05/01/2018 -1200 Transfer 22,010 12/01/2018 -150 Transfer 21,860									0.12
22/12/2017 -4212 Transfer 24,600 29/12/2017 -1390 Transfer 23,210 05/01/2018 -1200 Transfer 22,010 12/01/2018 -150 Transfer 21,860									0.12
29/12/2017 -1390 Transfer 23,210 05/01/2018 -1200 Transfer 22,010 12/01/2018 -150 Transfer 21,860									0.1
05/01/2018 -1200 Transfer 22,010 12/01/2018 -150 Transfer 21,860					· · ·				0.10
12/01/2018 -150 Transfer 21,860						1			0.09
									0.09
19/01/2018 -757 Transfer 21.103						1			0.09
26/01/2018 -5 Transfer 21,098									0.08

Sr. No.	For Each of the Top 10 Shareholders	Shareholding at the beginning of the year (01.04.2017) / End of the year (31.03.2018)		Date	Increase/ (Decrease) in Shareholding	Reason	Cumulative Shareholding during the year	
		No. of Shares	% of total shares of the Company				No. of Shares	% of total shares of the Company
				02/02/2018	-2005	Transfer	19,093	0.08
				09/02/2018	300	Transfer	19,393	0.08
				23/02/2018	5	Transfer	19,398	0.08
				02/03/2018	100	Transfer	19,498	0.08
				16/03/2018	-150	Transfer	19,348	0.08
				23/03/2018	-150	Transfer	19,198	0.08
				30/03/2018	-100	Transfer	19,098	0.08
		19,098	0.08	31/03/2018	0	Transfer	19,098	0.08
10	NEETA KETAN SHAH	64,000	0.26	31/03/2017	0	Transfer	64,000	0.26
		64,000	0.26	31/03/2018	0	Transfer	64,000	0.26
11	AMIT OMPRAKASH BAGADIA	62,616	0.25	31/03/2017	0	Transfer	62,616	0.25
12	R SRIHARIJANARDHANAM	57,600	0.23	31/03/2017	0	Transfer	57,600	0.23
		57,600	0.23	31/03/2018	0	Transfer	57,600	0.23
13	J.N. SRIDHARAN	57,600	0.23	31/03/2017	0	Transfer	57,600	0.23
		57,600	0.23	31/03/2018	0	Transfer	57,600	0.23

(v) Shareholding of Directors and Key Managerial Personnel

Sr. Nos.	NAME	No. of Shares at the beginning / End of the year	Percentage of total shares of the Company	Date	Increase/ Decrease in	Reason	Cumulative Shareholding during the year		
					shareholding		Number of Shares	Percentage of total shares of the Company	
1	Bipin Nemchand Shah	1559930	6.2258	01/04/2017	0		1559930	6.2258	
		1559930	6.2258	31/03/2018	0		1559930	6.2258	
2	Lalitkumar Popatlal Shah	1919980	7.6628	01/04/2017	0		1919980	7.6628	
		1919980	7.6628	31/03/2018	0		1919980	7.6628	
		286512	1.1435	01/04/2017	0		286512	1.1435	
		286512	1.1435	31/03/2018	0		286512	1.1435	
3	Bharat Nemchand Shah	750416	2.9950	01/04/2017	0		750416	2.9950	
		750416	2.9950	31/03/2018			750416	2.9950	
		1000	0.0040	01/04/2017	0		1000	0.0040	
				13/10/2017	10152	Buy	11152	0.0445	
		11152	0.0445	31/03/2018					
4	Jasvantlal Girdharlal Shah	2304	0.0092	01/04/2017	0		2304	0.0092	
		2304	0.0092	31/03/2018	0		2304	0.0092	
5	Arun Lalchand Todarwal	1550	0.0062	01/04/2017	0		1550	0.0062	
		1550	0.0062	31/03/2018	0		1550	0.0062	
6	Dilip Girdharlal Shah				NIL				
7	Sandeep Madhusudan Joshi				NIL				
8	Rajeshree Trikamlal Gor	900	0.0036	01/04/2017	0		900	0.0036	
		900	0.0036	31/03/2018	0		900	0.0036	

Sr. Nos.	NAME	No. of Shares at the	Percentage of total shares of the Company	Date	Increase/ Decrease in	Reason	Cumulative Shareholding during the year		
		beginning / End of the year			shareholding		Number of Shares	Percentage of total shares of the Company	
9	Samir Jayantilal Shah	411251	1.6413	01/04/2017	0		411251	1.6413	
				08/11/2017	989	Buy	412240	1.6453	
				25/08/2017	8398	Buy	420638	1.6788	
				09/01/2017	613	Buy	421251	1.6812	
		421251	1.6812	31/03/2018	0		421251	1.6812	
10	Ketan Lalitkumar Shah	230700	0.9207	04/01/2017	0		230700	0.9207	
		230700	0.9207	31/03/2018	0		230700	0.9207	
		29400	0.1173	04/01/2017	0		29400	0.1173	
		29400	0.1173	31/03/2018	0		29400	0.1173	
11	Ritesh Bipin Shah	574752	2.2939	04/01/2017	0		574752	2.2939	
				02/09/2018	2950	Buy	577702	2.3056	
		577702	2.3056	31/03/2018	0		577702	2.3056	
12	Vivek Bipin Shah	585000	2.3348	04/01/2017	0		585000	2.3348	
		585000	2.3348	31/03/2018	0		585000	2.3348	
13	Darshan Dhirajlal Rampariya		NIL						
14	Ashwini Shrikant Ambrale				NIL				

V. INDEBTEDNESS

Indebtedness of the Company including interest outstanding/accrued but not due for payment

Particulars	Secured Loans excluding deposits	Unsecured Loans	Deposits	Total Indebtedness
Indebtedness at the beginning of the financial year				
i) Principal Amount	-	-	-	-
ii) Interest due but not paid	-	-	-	-
iii) Interest accrued but not due	-	-	-	-
Total (i+ii+iii)	-	-	-	-
Change in Indebtedness during the financial year				
Addition	-	-	-	-
Reduction	-	-	-	-
Net Change	-	-	-	-
Indebtedness at the end of the financial year				
i) Principal Amount	-	-	-	-
ii) Interest due but not paid	-	-	-	-
iii) Interest accrued but not due	-	-	-	-
Total (i+ii+iii)	-	-	-	-

VI. REMUNERATION OF DIRECTORS AND KEY MANAGERIAL PERSONNEL

A. Remuneration to Managing Director, Whole-time Directors and/or Manager:

(₹ Lakhs)

			Name of MD/\	VTD/ Manager		
Sr. No.	Particulars of Remuneration	Managing Director	Whole Time Director & CEO	Whole Time Director & CEO (R &D)	Manager	Total Amount
		Mr. Bipin N. Shah	Mr. Ritesh B. Shah	Mr. Vivek B. Shah	N.A.	
1	Gross salary					
	(a) Salary as per provisions contained in section 17(1) of the Income-tax Act, 1961	31.58	24.00	22.80	N.A.	78.38
	(b) Value of perquisites u/s 17(2) Income-tax Act, 1961	1.51	0.40	0.40	N.A.	2.31
	(c) Profits in lieu of salary under section 17(3) Income- tax Act, 1961	-	-	-	N.A.	-
2	Stock Option	-	-	-	N.A.	-
3	Sweat Equity	-	-	-	N.A.	-
4	Commission					
	- as % of profit	25.02	-	-	N.A.	25.02
	- others, specify	-	-	-	N.A.	-
5	Others, please specify	-	-	-	N.A.	-
Total	(A)	58.11	24.40	23.20	N.A.	105.71

B. Remuneration to of the Directors:

(₹ Lakhs)

Sr.	Particulars of				Na	me of Directo	rs#			Total Amount	
No.	Remuneration	JGS	ALT	DGS	SMJ	LPS	BNS	RTG	SJS	KLS	(₹)
1.	Independent Directors										
	Fee for attending Board & Committee Meetings	2.10	1.55	1.35	0.90	-	-	-	-	-	05.90
	Commission					Nil					Nil
	Others, please specify					Nil					Nil
	Total (1)	2.10	1.55	1.35	0.90	-	-			-	05.90
2.	Other Non-Executive D	irectors									
	Fee for attending Board & Committee Meetings	-	-		·	0.75	0.95	0.75	0.75	0.60	03.80
	Commission					Nil					Nil
	Others, please specify					Nil					Nil
	Total (2)	-		-	-	0.75	0.95	0.75	0.75	0.60	03.80
	Total (B) = (1+2)	2.10	1.55	1.35	0.90	0.75	0.95	0.75	0.75	0.60	09.70
	Total Managerial Remuneration (A+B)										115.41 [*]

[#] JGS = Jasvantlal G. Shah; ALT = Arun L. Todarwal; DGS = Dilip G. Shah;

SMJ = Sandeep M. Joshi; LPS = Lalitkumar P. Shah; BNS = Bharat N. Shah;

RTG = Rajeshree T. Gor; SJS = Samir J. Shah; KLS = Ketan L. Shah.

^{*} Total remuneration to Managing Director & other Directors (being the Total of A & B)

C. Remuneration to Key Managerial Personnel other than MD/Manager/WTD

(₹ Lakhs)

		Key Manager	ial Personnel		
Sr. No	Particulars of Remuneration	Chief Financial Officer	Company Secretary & Compliance Officer	Total	
		Mr. Darshan D. Rampariya	Ms. Ashwini S. Ambrale		
1	Gross salary				
	(a) Salary as per provisions contained in section 17(1) of the Income-tax Act, 1961	13.61	5.06	18.67	
	(b) Value of perquisites u/s 17(2) Income-tax Act, 1961	0.27	-	0.27	
	(c) Profits in lieu of salary under section 17(3) Incometax Act, 1961		-	-	
2	Stock Option		-	-	
3	Sweat Equity	-	-	-	
4	Commission				
	- as % of profit	-	-	-	
	- Others, specify	-	-	-	
5	Others, please specify	-	-	-	
	Total	13.88	5.06	18.94	

VII. PENALTIES / PUNISHMENT/ COMPOUNDING OF OFFENCES:

Туре	Section of the Companies Act	Brief Description	Details of Penalty / Punishment / Compounding fees imposed	Authority [RD/ NCLT/ COURT]	Appeal made, if any (give details)
A. COMPANY					
Penalty					
Punishment			NIL		
Compounding					
B. DIRECTORS					
Penalty					
Punishment			NIL		
Compounding					
C. OTHER OFFICE	C. OTHER OFFICERS IN DEFAULT				
Penalty					
Punishment			NIL		
Compounding					

ANNEXURE '4' TO THE DIRECTORS' REPORT

PARTICULARS OF CONTRACTS / ARRANGEMENTS MADE WITH RELATED PARTIES - FORM AOC-2

[Pursuant to Clause (h) of Sub-section (3) of Section 134 of the Companies Act, 2013, and Rule 8(2) of the Companies (Accounts) Rules, 2014]

This Form pertains to the disclosure of particulars of contracts / arrangements entered into by the Company with related parties referred to in Sub-section (1) of Section 188 of the Companies Act, 2013 including certain arm's length transactions under third proviso thereto.

Details of contracts or arrangements or transactions not at arm's length basis:

There were no contracts or arrangements or transactions entered in to during the year ended March 31, 2018, which were not at arm's length basis.

Details of material contracts or arrangement or transactions at arm's length basis:

The details of material contracts or arrangement or transactions at arm's length basis for the year ended March 31, 2018 are as follows:

Nature of Transaction	Name of Related party (Amount in ₹ Lakhs)#							
Nature of Transaction	SKHL	SKAE	SKD	EIPL	SKCPL	IPPL		
Sale of Goods	927.55	42	-	-	-	-		
Processing / Testing Charges Received	0.10	-	-	-	-	-		
Service income Received	1.03	-	-	-	-	-		
Commission paid	-	-	-	-	33.47	-		
Purchase of Goods / duty free scrip	9.79	-	0.19	1.60	-	20.43		
Reimbursement (receipt) of expenses	3.83	-	-	11.61	-	-		

[#] Name of related party entities under direct or indirect control or substantial influence:

SKHL : S Kant Healthcare Ltd.,

SKAE : S. K. Age Exports,

SKD : S. K. Distributors,

EIPL : Eskay Iodine Pvt. Ltd.,

SKCPL : S. Kant Chemicals Pvt. Ltd.,

IPPL: Ital Pharchem Pvt. Ltd.

- Above mentioned transactions are based on transfer pricing guidelines of the company.
- Appropriate approvals have been taken for related party transactions.

ANNEXURE - '5' TO THE DIRECTORS' REPORT

RATIO OF DIRECTORS' REMUNERATION TO MEDIAN EMPLOYEES' REMUNERATION AND OTHER DISCLOSURES

[Pursuant to Section 197(12) of the Companies Act, 2013 and Rule 5(1) of Chapter XIII, Companies (Appointment and Remuneration of Managerial Personnel) Rules, 2014]

The information required under section 197 of the Act read with rule 5(1) of the Companies (Appointment and Remuneration of Managerial Personnel) Rules, 2014 are given below:

1. The ratio of the remuneration of each Director to the median remuneration of the employees of the Company for the Financial year 2017-18:

Name of the Directors	Ratio to median Remuneration
Non-Executive Director	
Mr. Jasvantlal Shah - Chairman	0.77
Mr. Dilip Shah	0.50
Mr. Arun Todarwal	0.57
Mr. Sandeep Joshi	0.33
Mr. Lalitkumar Shah	0.28
Mr. Bharat Shah	0.35
Ms. Rajeshree Gor	0.28
Mr. Samir Shah	0.28
Mr. Ketan Shah	0.22
Executive Director	
Mr. Bipin Shah - Managing Director	21.95
Mr. Ritesh Shah - Whole Time Director (CEO)	9.82
Mr. Vivek Shah - Whole Time Director (CEO - R&D)	9.38

2. The percentage increase in Remuneration of each Director and Chief Financial Officer, Chief Executive Officer, Company Secretary in the Financial year 2017-18:

Sr. Nos.	Names	Designations	% increase in Remuneration in the financial year
1.	Mr. Jasvantlal Shah	Chairman - Independent Director	(2.33)
2.	Mr. Dilip Shah	Independent Director	12.50
3.	Mr. Arun Todarwal	Independent Director	(27.91)
4.	Mr. Sandeep Joshi	Independent Director	50.00
5.	Mr. Lalitkumar Shah	Promoter Director	25.00
6.	Mr. Bharat Shah	Promoter Director	5.56
7.	Ms. Rajeshree Gor	Director	25.00
8.	Mr. Samir Shah	Non-executive Director	66.67
9.	Mr. Ketan Shah	Non-executive Director	300.00
10.	Mr. Bipin Shah	Managing Director	6.23

Sr. Nos.	Names	Designations	% increase in Remuneration in the financial year
11.	Mr. Ritesh Shah	Whole Time Director (CEO)	(1.04)
12.	Mr. Vivek Shah	Whole Time Director (CEO - R&D)	(9.91)
13.	Mr. Darshan Rampariya	Chief Financial Officer	19.86
14.	Ms. Ashwini Ambrale	Company Secretary & Compliance Officer	22.67

- 3. The percentage increase in the median Remuneration of employees in the Financial year 2017-18: 56.91%
- 4. The number of permanent employees on the rolls of Company during the year: 195
- 5. Average percentile increase already made in the salaries of employees other than the managerial personnel in the last Financial year and its comparison with the percentile increase in the managerial remuneration and justification thereof and point out if there are any exceptional circumstances for increase in the managerial remuneration: The average annual increase was around 10%. However, during the course of the year, the total increase is approximately 24.75%, after accounting for promotions and increase in hiring salaries for trainees. Increase in the managerial remuneration for the year was 2.89%.
- 6. The key parameters for any variable component of remuneration availed by the Directors: The Members have, at the AGM of the Company on September 12, 2014, approved payment of incentives to the Managing Director minimum 1% of the net profits before tax of the Company as computed under the applicable provisions of the Act.
- 7. The ratio of the remuneration of the highest paid director to that of the employees who are not directors but receive remuneration in excess of the highest paid director during the year: None.
- 8. Affirmation that the remuneration is as per the Nomination and Remuneration Policy of the Company: The Company affirms all the above Remuneration is as per the Nomination and Remuneration Policy of the Company.
- 9. The statement containing particulars of employees as required under section 197(12) of the Act read with Rule 5(2) of the Companies (Appointment and Remuneration of Managerial Personnel) Rules, 2014: Not Applicable to the Company as there are no such employees in receipt of the prescribed remuneration.

ANNEXURE - '6' TO THE DIRECTORS' REPORT

SECRETARIAL AUDIT REPORT FORM NO. MR-3 FOR THE FINANCIAL YEAR ENDED MARCH 31, 2018

[Pursuant to section 204(1) of the Companies Act, 2013 and Rule No. 9 of the Companies (Appointment and Remuneration of Managerial Personnel) Rules, 2014]

To, The Members, Anuh Pharma Limited

We have conducted the Secretarial Audit of the compliance of applicable statutory provisions and the adherence to good corporate practices by **ANUH PHARMA LIMITED (CIN: L24230MH1960PLC011586)** (hereinafter called "the Company"). Secretarial Audit was conducted in a manner that provided us a reasonable basis for evaluating the corporate conducts/statutory compliances and expressing our opinion thereon.

Based on our verification of the Company's books, papers, minute books, forms and returns filed and other records maintained by the Company and also the information provided by the Company, its officers, agents and authorized representatives during the conduct of secretarial audit, we hereby report that in our opinion, the Company has, during the audit period covering the financial year ended March 31, 2018 ("the reporting period") complied with the statutory provisions listed hereunder and also that the Company has proper Board-processes and compliance mechanism in place to the extent, in the manner and subject to the reporting made hereinafter:

We have examined the books, papers, minute books, forms and returns filed and other records maintained by the Company for the financial year ended on March 31, 2018 according to the provisions of:

- (1) The Companies Act, 2013 ("the Act") and the rules made thereunder;
- 2) The Securities Contracts (Regulation) Act, 1956 ('SCRA') and the rules made thereunder;
- 3) The Depositories Act, 1996 and the Regulations and Bye-laws framed thereunder;
- Foreign Exchange Management Act,1999 and the Rules and Regulations made thereunder to the extent of Foreign Direct Investment, Overseas Direct Investment and External Commercial Borrowings; (Not applicable)
- 5) The following Regulations and Guidelines prescribed under the Securities and Exchange Board of India Act, 1992 ('SEBI Act'):
 - The Securities and Exchange Board of India (Substantial Acquisition of Shares and Takeovers)
 Regulations, 2011 Not applicable as there was no Substantial Acquisition of Shares & Takeover
 made during the year
 - The Securities and Exchange Board of India (Prohibition of Insider Trading) Regulations, 2015 Complied
 - c. The Securities and Exchange Board of India (Issue of Capital and Disclosure Requirements) Regulations, 2009 **Not applicable to the Company during the Audit period**.
 - d. The Securities and Exchange Board of India (Employee Stock Option Scheme and Employee Stock Purchase Scheme) Guidelines, 1999 **Not applicable to the Company during the Audit period**.
 - e. The Securities and Exchange Board of India (Issue and Listing of Debt Securities) Regulations, 2008-Not applicable to the Company during the Audit period.
 - f. The Securities and Exchange Board of India (Registrars to Issue and Share Transfer Agents) Regulations, 1993 regarding the Companies Act and dealing with client **Not applicable to the Company during the Audit period**.
 - g. The Securities and Exchange Board of India (Delisting of Equity Shares) Regulations, 2009 Not applicable to the Company during the Audit period.
 - h. Securities and Exchange Board of India (Buy Back of Securities) Regulations, 1998 **Not applicable as** the Company has not bought back any of its securities during the financial year under review.

The following laws, as identified by the management, are specifically applicable to the Company:

- 1. The Factories Act, 1948
- 2. The Drugs and Cosmetics Act, 1940
- 3. The Water (Prevention and Control of Pollution) Act, 1974
- 4. The Air (Prevention and Control of Pollution) Act, 1981
- 5. The Hazardous Waste (Management and Handling) Rules, 1989

- 6. The Standards of Weights & Measures Act, 1976
- 7. The Minimum Wages Act, 1948
- 8. The Payment of Bonus Act, 1965
- 9. The Payment of Gratuity Act, 1972
- 10. The Payment of Wages Act, 1936
- 11. The Petroleum Rules
- 12. The Employees' State Insurance Act, 1948.
- 13. The Employees' Provident Fund and Miscellaneous Provisions Act, 1952
- The Maternity Benefit Act 1961.

We have also examined compliance with applicable clauses of the following:

- a) Secretarial Standards issued by The Institute of Company Secretaries of India.
- Securities and Exchange Board of India (Listing Obligations and Disclosure Requirements) Regulations, 2015

During the period under review the Company has complied with the provisions of the Act, Rules, Regulations, Guidelines, Standards, etc. mentioned above.

We further report that:

The Board of Directors of the Company is duly constituted with proper balance of Executive Directors, Non-Executive Directors and Independent Directors. There were no changes in the composition of the Board of Directors of the Company during the period under review.

Adequate notice was given to all Directors to schedule the Board Meetings, agenda and detailed notes on agenda were sent at least seven days in advance and a system exists for seeking and obtaining further information and clarifications on the agenda items before the Meeting and for meaningful participation at the meeting.

Majority decision is carried through while the dissenting members' views are captured and recorded as part of the minutes.

We further report that there are adequate systems and processes in the company commensurate with the size and operations of the Company to monitor and ensure compliance with applicable laws, rules, regulations, guidelines, standards etc. mentioned above.

We further report that during the audit period there were no instances of:

- (i) Public/Right/Preferential issue of shares/debentures/sweat equity, etc.
- (ii) Redemption/buy-back of securities
- (iii) Major decisions taken by the members in pursuance to section 180 of the Companies Act, 2013
- (iv) Merger/amalgamation/reconstruction, etc.
- (v) Foreign technical collaborations

For Ragini Chokshi & Co. Company Secretaries

Sd/-

Aditi Sanjit Bagul Partner C.P. No. 16469 ACS No. 31399

Place: Mumbai Date: May 25, 2018

MANAGEMENT DISCUSSION AND ANALYSIS

INDUSTRY STRUCTURE & DEVELOPMENTS

Global Pharmaceutical Market

The global pharmaceutical market is expected to reach USD 1.4 trillion by 2020, according to the IMS Institute for Healthcare Informatics. The market will increase at a Compound Annual Growth Rate (CAGR) of 3-6% during the next five years, slowing from the 6.2% annual growth rate that occurred during the past five years. Indian Pharma market is expected to grow to USD 55 billion by 2020 thereby emerging as the 06th largest pharmaceutical market globally by absolute size.

India is home to 10,500 manufacturing units and over 3,000 pharma companies. India exports all forms of pharmaceuticals from API to formulation.

India has also maintained its lead over China in its pharmaceutical exports with a year on year growth of 11.44%. The drug approvals given by the US Food and Administration have nearly doubled from 109 to 201 in the financial year 2015-16 as compared to the financial year 2014-15.

Indian biotechnology industry comprising bio pharmaceuticals, bio services, bio agriculture and bio informatics is expected to grow at the rate of around 30% a year and reach around USD 100 billion by 2025.

Global Bulk Drugs Market

Three segments - Branded Prescription drugs, Over-the-Counter (OTC) drugs and Generic Prescription drugs account for a majority of global bulk drug consumption.

The total global bulk drug consumption is expected to reach USD 205.51 billion by 2020 at a CAGR 6.5% during the forecast period out of which 80% is used for Branded Prescription drugs, 10% for OTC drugs and 10% for Generic Prescription drugs.

Indian Bulk Drug Market

India is expected to be the 3rd largest global markets for Bulk Drugs with a 7.5% increase in market share. There are 1150 bulk drug units producing about 350 important Bulk Drugs. The market analyst forecast the API markets in India to grow at a CAGR of 11% over the period of 2014-2019.

OPPORTUNITIES, THREATS AND OUTLOOK

Anuh Pharma Ltd. will be able to place itself in a strong position by expanding strategically, increasing its manufacturing capacities and enhancing capacities across the organization.

The Company is looking at different opportunities in untapped markets and also across a value chain. It plans for alliances with business associates in the global market, giving a huge boost to the selective products that it already deals in.

We are fully conscious of our responsibility toward our customers. Our efforts are directed toward the fulfillment of customer satisfaction through the quality of products. As the consolidation of this industry gains momentum, the need to develop a dedicated team of skilled manpower assumes urgency and importance.

We will continue to focus on training and motivation of manpower so as to develop teams of qualified and skilled personnel to effectively discharge their responsibilities in a number of projects and activities. It is, in this context, which we have been working towards promoting the skills and professionalism of our employees to cope with and focus on the challenges of change and growth.

Manufacturing

Anuh Pharma Ltd is well positioned to service its existing and potential markets through its manufacturing operations at Tarapur in Maharashtra.

The Company enjoys cGMP approvals and all the facilities are built and operated according to cGMP (current Good Manufacturing Practices).

The Company is approved by EDQM for the products Erythromycin Base, Erythromycin Ethyl Succinate, & Pyrazinamide. The Company has also got approval from WHO PQ Geneva authorities for Pyrazinamide and Sulfadoxine. The Company is also approved by COFEPRIS, Mexico for Erythromycin Stearate, Erythromycin Estolate, Erythromycin Ethyl Succinate.

The Company has also received plant approvals from several MNCs.

Expansion

After acquiring Plot No. E-18 in the Tarapur Industrial Area of MIDC, we have already received Environmental Clerance from Government of Maharshtra and consent to establish from Maharashtra Pollution Control Board and approval of building plans from MIDC authorities.

We hope to commission the new project by March 2019.

Quality

Quality is the key factor for any API business and Anuh Pharma Ltd. enjoys a high reputation for quality. An independent Quality Assurance team headed by Doctorate and Senior Chemists ensures this function. A number of sophisticated instruments like HPLC, GC, IR Spectrophotometer, etc., are installed in QC department.

MEDIUM TERM STRATEGY & LONG TERM STRATEGY

Medium Term Strategy:

Our Company is completing 30 years of start up of production.

All the manufacturing departments, marketing departments etc. are sufficiently matured to take up new challenges in the medium term.

We propose to start 4 (Four) new products in the medium term and apply for regulatory approvals like EDQM, USFDA etc.

For this purpose our R & D department is absolutely ready and they already have a few products queued up to take up for validation batches and commercial batches after commissioning of the new plant in March 2019.

Long Term Strategy:

India is poised to become the 2nd largest producers of API in the world.

Our Company is still dependent on Intermediates mainly from China and other countries we will definitely look forward for backward integration in long term.

We also need to improve the manufacturing processes to reduce the solvent load and formation of other byproducts.

This will also help us in reducing the pollution load and ultimately encouraging the final product cost.

RISKS AND CONCERNS

India imports huge quantity of crude oil and variation in crude oil prices would always be an area of concern. The Company is planning to install greener technologies like briquette fired boilers, economizers etc. to save power and fuel costs.

The volatility of exchange rate of rupee against US dollar can have significant impact on the Company's profitability because approx. 40% of its sales consist of exports. However natural hedge mitigates the risk to large extent due to imports.

Macro economic conditions like currency variations, rise in crude prices and US dollar remittance issues in Africa do affect the export of our country. However, our presence in domestic sector such risks are mitigated to some extent.

INTERNAL CONTROL SYSTEMS & THEIR ADEQUACY

The Company has strong and adequate internal control system suitable to its size and nature of business. We constantly upgrade our systems for incremental improvements.

The Audit Committee of the Board regularly reviews our system. The systems ensure protection of assets and proper recording of transactions. Internal audit is carried out by an independent chartered accountants' firm on quarterly basis.

The internal auditors' reports are regularly received by the Audit Committee. It is a regular practice to review the issues raised by Internal Auditors and statutory auditors by the Audit Committee.

FINANCIAL PERFORMANCE WITH RESPECT TO OPERATIONAL PERFORMANCE

In the bygone fiscal, the Revenue from operation of Anuh Pharma Ltd. increased by 11.19 % to ₹ 24,123 lakhs from ₹ 21,695 lakhs.

The Company generated surplus funds of ₹ 2,342 lakhs in PBT as compared to ₹ 2,758 lakhs in the previous year.

RESEARCH & DEVELOPMENT

During the month of April 2012 the Company had acquired an existing Research & Development Laboratory in Mahape, Navi Mumbai from a Spanish Company. This Research & Development Laboratory has three sections, i.e. Analytical Development Lab, Chemical Synthesis Lab and a Pilot Plant. Each section is equipped with latest and sophisticated equipments and machineries.

This will help us in intensifying our Research & Development activity with a view to enlarge our bulk drugs portfolio.

MATERIAL DEVELOPMENTS IN HUMAN RESOURCES / INDUSTRIAL RELATIONS FRONT INCLUDING NUMBER OF PEOPLE EMPLOYED

Human Resources

Anuh Pharma Ltd. has always acknowledged importance of its human capital and fundamental source of its success. Consequently, the Company's HR department has enabled it to acquire, develop, motivate and maintain its skilled human resource.

The Company worked on its recruitment process at bringing about improvement in:

- 1. Speed at which talent is brought in.
- 2. Quality of talent with respect to competence and compatibility.
- 3. Cost of recruitment

CAUTIONARY STATEMENT

Certain statement in the management discussion and analysis may be forward looking within the meaning of applicable securities law and regulations and actual results may differ materially from those expressed or implied. Factors that would make differences to Company's operations include competition, price realisation, forex market, changes in government policies and regulations, tax regimes, economic development within India and the countries in which the Company conducts business and other incidental factors.

CORPORATE GOVERNANCE REPORT

Report on Corporate Governance Report pursuant to Schedule V of SEBI (Listing Obligations and Disclosure Requirements) Regulations, 2015 (Listing Regulations, 2015) for the financial year 2017-18.

Company's Philosophy on Code of Corporate Governance

The Company believes that Corporate Governance envisages attainment of high level of transparency, accountability, fair and equal treatment of all shareholders, compliance with regulations, and sustainable value creation for all shareholders, ethical practices and integrity thereby assisting the top management of the Company in efficient conduct of its business.

The Company believes that its systems and actions must be integrated for enhancement of corporate performance resulting in maximization of shareholders' value in the long run, protection of the interest of its shareholders and employees and maintenance of cordial relationship with its customers and bankers. The Company gives due emphasis on regulatory compliances.

I. BOARD OF DIRECTORS

(A) Composition and Category of Directors:

The present Board of Directors of the Company comprises of 12 (Twelve) Directors, of which 3 (Three) are Executive Directors, 5 (Five) are Non-Executive Directors out of which 1 (One) is a Woman Director and 4 (Four) are Independent Non-Executive Directors with independent judgment in the deliberation and decision of the Board. The Chairman of the Board is a Non-Executive Independent Director.

(B) Attendance of the Directors at the Board Meetings and 57th AGM

The Board of Directors met 6 (Six) times during the year under review. The Meetings of the Board of Directors were held on various dates as follows:

(1) May 26, 2017 (2) August 09, 2017 (3) September 08, 2017 (3) December 07, 2017 (4) January 12, 2018 (5) February 13, 2018. Detailed agenda notes and the information required to be given in terms of Business on the agenda were circulated in advance to all the Directors of the Company. The Directors including Non-Executive Directors actively participated in the Board Meeting. Attendance of Directors at the Board and Shareholders' Meeting during the financial year 2017-18:

Sr. No.	Name of the Director	Designation	Category #	No. of Board Meetings held during the year	No. of Board Meetings attended during the year	Attendanceat last AGM Held on September 22, 2017
1	Mr. Jasvantlal G. Shah	Chairman	INED	6	6	Yes
2	Mr. Bipin N. Shah	Managing Director	ED	6	6	Yes
3	Mr. Lalitkumar P. Shah	Director	PNED	6	5	Yes
4	Mr. Bharat N. Shah	Director	PNED	6	5	Yes
5	Mr. Dilip G. Shah	Director	INED	6	5	Yes
6	Mr. Arun L. Todarwal	Director	INED	6	4	Yes
7	Mr. Sandeep M. Joshi	Director	INED	6	6	No
8	Ms. Rajeshree T. Gor	Director	NED	6	5	Yes
9	Mr. Samir J. Shah	Director	NED	6	5	Yes
10	Mr. Ketan L. Shah	Director	NED	6	4	Yes
11	Mr. Ritesh B. Shah	Whole Time Director	ED	6	5	Yes
12	Mr. Vivek B. Shah	Whole Time Director	ED	6	5	Yes

^{*}INED - Independent Non - Executive Director, ED - Executive Director, PNED - Promoter Non - Executive Director, NED - Non-Executive Director.



(C) Number of other Directorship(s) or Committees' Membership(s) or Committees' Chairmanship(s)

All the Directors of the Company meet the criteria of maximum number of Directorships as laid down in Section 165 of the Companies Act, 2013 and Listing Regulations, 2015. The details of other Directorship(s) and Committees' Membership(s) and Committees' Chairmanship at the end of the financial year 2017-18 are as follows:

Sr. No.	Name of the Director ¹	No. of Directorships ²	No. of Committee Memberships ³	No. of Committee Chairmanships ³
1	Mr. Jasvantlal G. Shah	NIL	NIL	NIL
2	Mr. Bipin N. Shah	NIL	NIL	NIL
3	Mr. Lalitkumar P. Shah	1	NIL	NIL
4	Mr. Bharat N. Shah	1	NIL	NIL
5	Mr. Dilip G. Shah	2	2	1
6	Mr. Arun L. Todarwal	9	4	5
7	Mr. Sandeep M. Joshi	NIL	NIL	NIL
8	Ms. Rajeshree T. Gor	NIL	NIL	NIL
9	Mr. Samir J. Shah	1	NIL	NIL
10	Mr. Ketan L. Shah	1	NIL	NIL
11	Mr. Ritesh B. Shah	1	NIL	NIL
12	Mr. Vivek B. Shah	NIL	NIL	NIL

Notes:

- 1. Mr. Bipin Shah & Mr. Bharat Shah are brothers, Mr. Lalitkumar Shah is father of Mr. Ketan Shah, Mr. Bipin Shah is father of Mr. Ritesh Shah and Mr. Vivek Shah and Mr. Ritesh Shah and Mr. Vivek Shah are brothers. There is no other inter-se relationship among the Directors.
- 2. Excludes Directorships held in private companies, foreign companies and companies under section 8 of the Companies Act, 2013 and Anuh Pharma Ltd.
- Excludes Committee Memberships / Chairmanships of Anuh Pharma Ltd., private companies, foreign companies and companies under section 8 of the Companies Act, 2013. Only Audit Committees and Stakeholders' Relationship Committees are considered as per the provisions of Regulation 26 of the Listing Regulations, 2015.

(D) Information required under Regulation 36(3) of the Listing Regulations, 2015 on Director seeking appointment / re-appointment:

MR. SAMIR J. SHAH

Name of the Director	Mr. Samir J. Shah
DIN	00157396
A Brief Resume & nature of his expertise in specific functional areas	Mr. Samir Shah aged 51 year is a Commerce Graduate. He has about 3 decades of experience in Pharma Industry and is involved with the SK Group's various business activities like Pharmaceutical formulation manufacturing, exports, distribution etc. He is also actively involved with the charitable activities of the group through Sevantilal Kantilal Trust.
Disclosure of relationships between Directors inter-se	He is a son of Late Shri. Jayantilal P. Shah.
Names of listed entities in which the person also holds the Directorship and the membership of Committees of the Board	NIL
Number of shares held	421251

MR. KETAN L. SHAH

Name of the Director	Mr. Ketan L. Shah
DIN	00083326
A Brief Resume & nature of his expertise in specific functional areas	Mr. Ketan Shah aged 47 years is a Commerce Graduate He has hands on experience of more than 2 Decades in Production Planning, Financing Arrangements, Marketing and Raw Material Sourcing. Under his management, S K group formed other Manufacturing unit in the name and style of Eskay Speciality Chemicals, which is located in Surat Special Economic Zone and is 100% export unit.
Disclosure of relationships between Directors inter-se	He is son of Shri. Lalitkumar P. Shah.
Names of listed entities in which the person also holds the Directorship and the membership of Committees of the Board	NIL
Number of shares held	260100

II. AUDIT COMMITTEE

Terms of Reference:

The terms of Reference to this Committee, *inter-alia*, covers all the matters, specified under Section 177 of the Companies Act, 2013 and also all the matters listed under the Regulation 18 of the Listing Regulations, 2015 with the Stock Exchange such as overseeing the Company's financial reporting process and disclosure of financial information to ensure presentation is correct, sufficient and credible financial statements, recommending the appointment, remuneration and terms of appointment of Auditors of the Company. The Audit Committee has powers, *inter-alia*, to investigate any activity within its terms of reference and to seek information from any employee of the Company as well as seek outside legal and professional advice.

The Audit Committee reviews all the information which is required to be mandatorily reviewed by it under the corporate governance.

Composition of the Audit Committee:

The Audit Committee of the Company comprises of Mr. Jasvantlal G. Shah, Chairman of the Committee, Mr. Arun Todarwal and Mr. Dilip G. Shah, all being Independent Directors and Mr. Bipin N. Shah, who is a Managing Director of the Company. All the Members of the Audit Committee have knowledge on financial matters and the Chairman of the Audit Committee was a Company Secretary in various large Indian and multinational companies.

The Company has appointed M/s. I. O. Dharia & Co., Chartered Accountants, (Firm Registration No. 102460W) as Internal Auditors of the Company for reviewing with the management quarterly and annual financial statements and other matters as covered under the Listing Regulations, 2015 and report to the Audit Committee.

Meetings and Attendance:

The Audit Committee met 4 (Four) times during the year under review. The Meetings were held on various dates as follows:

(1) May 26, 2017 (2) September 08, 2017 (3) December 07, 2017 and (4) February 13, 2018.

The attendance of each member of Audit Committee in the Committee Meetings is given below:

Name of the Director	No. of Meeting held during the year	No. of Meeting attended during the year
Mr. Jasvantlal. G. Shah	4	4
Mr. Arun L. Todarwal	4	3
Mr. Bipin N. Shah	4	4
Mr. Dilip G. Shah	4	4

III. NOMINATION AND REMUNERATION COMMITTEE:

Terms of Reference:

In terms of the provisions Section 178 of the Companies Act, 2013 and Listing Regulations, 2015 the Board has constituted a Nomination and Remuneration Committee. Terms of reference of the Committee are as follows:

- Formulation of the criteria for determining qualifications, positive attributes and independence of a Director;
- Recommend to the Board a policy, relating to the remuneration of the Directors, Key Managerial Personnel and Senior Management;
- c) Formulation of criteria for evaluation of Independent Directors and the Board;
- d) Devising a policy on Board diversity;
- Identifying persons who are qualified to become Directors and who may be appointed in Senior Management in accordance with the criteria laid down, recommend to the Board their appointment and removal.

The Nomination and Remuneration Committee has formulated the Nomination and Remuneration Policy. The Nomination and Remuneration Policy of Anuh Pharma Limited is designed to attract, motivate and retain manpower in a competitive market. The policy reflects the Company's objectives for good Corporate Governance and compliance of Section 178 and other applicable provisions of the Companies Act, 2013.

Composition of the Nomination and Remuneration Committee:

This Committee consists of 3 Directors i.e.

Mr. Arun L. Todarwal - Chairman of the Committee

Mr. Jasvantlal G. Shah - Member

Mr. Bharat N. Shah - Member

Meetings and Attendance:

The Nomination and Remuneration Committee met 3 (Three) times during the year under review. The meetings were held on various dates as follows:

(1) May 26, 2017 (2) December 07, 2017 (3) January 12, 2018.

The attendance of each member of Nomination and Remuneration Committee in the Committee Meetings is given below:

Name of the Director	No. of Meeting held during the year	No. of Meeting attended during the year
Mr. Arun L. Todarwal	3	3
Mr. Jasvantlal. G. Shah	3	3
Mr. Bharat N. Shah	3	2

PERFORMANCE EVALUATION CRITERIA FOR INDEPENDENT DIRECTORS:

The Nomination and Remuneration Committee has formulated the performance evaluation criteria in the Nomination and Remuneration Policy of the Company. Pursuant to the provisions of the Companies Act, 2013 and Regulation 17(10) of the Listing Regulations, 2015, the performance of the Board, its Committees, individual Directors, Chairman and Independent Directors was evaluated on the basis of a structured questionnaire as it was prepared after taking into consideration inputs received from the Directors, covering various aspects of the Board's functioning such as adequacy of the composition of the Board and its Committees, Board culture, execution and performance of specific duties, obligations and governance. The performance evaluation of the Independent Directors was carried out by the entire Board except the Independent Director being evaluated.

The Directors were asked to rate the performance on various parameters including a high degree of commitment to his responsibilities as an Independent Director, appears to be familiar with the business model of the Company and the industry it belongs to, he is aware of his role, rights and responsibilities as an Independent Director, he has been actively participating in the Board/Committee discussions and contributing to the decision-making process, he has been known to take initiative on matters of common interest of the Company and to exhibit sensitivity to the interest of all the stakeholders, he comes across as

a person with expertise and experience, he keeps himself informed on the latest developments in corporate governance.

An Evaluation Report has been prepared by the Nomination and Remuneration Committee based on the evaluation done at the Independent Directors Meeting dated January 12, 2018 and Board Meeting dated January 12, 2018. The Directors expressed their satisfaction with the evaluation process.

IV. REMUNERATION OF DIRECTORS

Details of Remuneration

The Board, within the overall limits approved by the Members, considered the matters with regard to review and approval of remuneration payable to the Executive and Non - Executive Directors of the Company. Details of remuneration to the Directors of the Company for the year ended March 31, 2018 are as follows:

Name of Director	Sitting Fees (₹)	Salary & Perquisites (₹)	
Mr. Bipin N. Shah	N.A.	Salary & Perquisites	33,08,933/-
		Commission	25,02,200/-
		Total	58,11,133/-
Mr. Ritesh Shah	N.A.	Salary & Perquisites	24,39,933/-
		Commission	NIL
		Total	24,39,933/-
Mr. Vivek Shah	N.A.	Salary & Perquisites	23,19,600/-
		Commission	NIL
		Total	23,19,600/-
Mr. Jasvantlal G. Shah	2,10,000/-		
Mr. Lalitkumar P. Shah	75,000/-		
Mr. Bharat N. Shah	95,000/-		
Mr. Dilip G. Shah	1,35,000/-		
Mr. Arun L. Todarwal	1,55,000/-		
Mr. Sandeep M. Joshi	90,000/-		
Ms. Rajeshree T. Gor	75,000/-		
Mr. Samir J. Shah	75,000/-		
Mr. Ketan Shah	60,000/-		

The criteria of making payments to Non-Executive Directors has been mentioned in the Nomination and Remuneration Policy of the Company as formulated by the Nomination and Remuneration Committee which is placed on the website of the Company i.e. www.anuhpharma.com. There has been no change in the Nomination and Remuneration Policy since last financial year.

V. CORPORATE SOCIAL RESPONSIBILITY COMMITTEE:

As required by the provisions of Companies Act 2013, the Corporate Social Responsibility Committee was formed in the Board Meeting held on May 23, 2014.

This Committee consists of 3 Directors i.e.

Mr. Jasvantlal G. Shah - Chairman of the Committee

Mr. Arun L. Todarwal - Member

Mr. Bipin N. Shah - Member



VI. STAKEHOLDER RELATIONSHIP COMMITTEE

The Stakeholder Relationship Committee consists of 4 (Four) Directors details of which are as follows:

Name of the Director	Composition	Designations
Mr. Lalitkumar P. Shah	Non-Executive Director	Chairman of the Committee
Mr. Bharat N. Shah	Non-Executive Director	Member
Mr. Bipin N. Shah	Executive Director - Managing Director	Member
Mr. Jasvantlal. G. Shah	Independent Non - Executive Director	Member

No transfers were pending as on March 31, 2018. The Company has received total 1 complaint during the year under review and the same was resolved satisfactorily. No complaint was pending as on March 31, 2018.

VII. ANNUAL GENERAL MEETINGS:

The details of the last three Annual General Meetings held are as follows:

Financial Year	Venue	Date & Time	Details of Special Resolutions passed	
2014-15	6 th Floor, Babasaheb Dahanukar Hall, Maharashtra Chamber of Commerce, Industry & Agriculture, Oricon House, 12, K. Dubasb	24/07/2015 at 12.00 Noon	Alteration of Memorandum of Association of the Company Alteration of Articles of Association of the Company	
	Marg, Mumbai 400 001		Authorization to the Board of Directors to borrow moneys on behalf of the Company	
			4. Authorisation to the Board of Directors to create mortgage / pledge / hypothecation / charge on all or any of the movable / immovable properties of the Company	
			5. Issue of Bonus Shares.	
2015-16	Hall of Harmony, Nehru Centre, Dr. Annie Besant Road, Worli, Mumbai – 400 018	Dr. Annie Besant Road, Worli, at 03 00 PM		Approval of revision in remuneration of Mr. Bipin N. Shah (DIN: 00083244) Managing Director of the Company
			2. Appointment of Mr. Ritesh B. Shah (DIN: 02496729) as a Whole Time Director of the Company	
			3. Appointment of Mr. Vivek B. Shah (DIN: 02878724) as a Whole Time Director of the Company	
2016-17	Hall of Harmony, Nehru Centre, Dr. Annie Besant Road, Worli, Mumbai – 400 018	22/09/2016 at 03.00 PM	Approval of revision in remuneration of Mr. Bipin N. Shah (DIN: 00083244) Managing Director of the Company	
			2. Approval of revision in remuneration of Mr. Ritesh B. Shah (DIN: 02496729) Whole Time Director of the Company	
			3. Approval of revision in remuneration of Mr. Vivek B. Shah (DIN: 02878724) Whole Time Director of the Company	

No Postal Ballot was conducted during the last financial year 2017-18.

VIII. DISCLOSURES:

Independent Directors' Meeting

During the year under review, the Independent Directors met on January 12, 2018, inter alia, to discuss and review:

- Evaluation of the performance of Non-independent Directors and the Board of Directors as a whole.
- Evaluation of the performance of the chairperson of the Company, taking into account the views of the Executive and Non-Executive Directors.
- Evaluation of the quality, content and timelines of flow of information between the Management and the Board that is necessary for the Board to effectively and reasonably perform its duties.

Vigil Mechanism / Whistle Blower Policy

As required by the provisions of Companies Act 2013 and the Listing Regulations, 2015, the Company has established Vigil Mechanism and adopted Whistle Blower Policy to provide for adequate safeguards against victimization of employees and directors who avail of the vigil mechanism and also provide for direct access to the Chairman of the Audit Committee or the director nominated to play the role of Audit Committee. No employee has been denied access to the Chairman of the Audit Committee.

Code of Conduct

The Company is committed to conducting its business in conformity with ethical standards and applicable laws and regulations. The Code of Conduct for the Directors and Senior Management of the Company has been laid down by the Board and the same is posted on the website of the Company. All the Directors and Senior Management Personnel have affirmed their compliance with the said Code. A declaration by the Chief Executive Officer of the Company to this effect is given below.

Declaration

I, Ritesh Shah, Chief Executive Officer of Anuh Pharma Limited, hereby declare that all the Members of the Board of Directors and the Senior Management Personnel have affirmed compliance with the Code of Conduct, applicable to them as laid down by the Board in terms of Regulation 26(3) of the Listing Regulations, 2015 entered into with the Stock Exchange for the year ended March 31, 2018.

Prohibition of Insider Trading

With a view to regulate trading in securities by the Directors and Designated Employees, the Company has adopted a Code of Conduct for prevention of Insider Trading.

Familiarization Program to Independent Directors

Familiarisation Programme has been carried out by the Company for the Independent Directors details of which has been posted on the Company's website www.anuhpharma.com.

Secretarial Standards relating to the Meetings:

The Institute of Company Secretaries of India (ICSI) has established Secretarial Standards relating to the Meetings of the Board thereof and Annual General Meetings. Approval of the Central Government under subsection (10) of Section 118 of the Companies Act, 2013 has been accorded to the Secretarial Standards (SS) namely SS-1 on Meetings of the Board and SS-2 on General Meetings. The Company shall follow the same.

CEO & CFO Certification

The Chief Executive Officer and Chief Financial Officer of the Company have certified to the Board, inter alia the accuracy of financial statements and adequacy of internal controls for the financial reporting purpose as required under Regulation 17(8) of the Listing Regulations, 2015 for the year ended March 31, 2018. The Compliance Certificate issued by Chief Executive Officer and Chief Financial Officer of the Company as per the provisions of Regulation 17(8) and Part B of Schedule II of the Listing Regulations, 2015 is annexed as 'Annexure A' to the Corporate Governance Report.

Environment, Health and Safety Policy

The Company has adopted Environment, Health and Safety Policy. The same is annexed as 'Annexure B' to the Corporate Governance Report.

Other Disclosures

Disclosures on materially significant related party transactions i.e. transactions of the Company of material nature, with its Promoters, the Directors or the Management, their subsidiaries or relatives etc. that may have potential conflict with the interests of the Company at large. Policy on Transactions with Related Parties as approved by the Board is uploaded on the Company's website i.e. www.anuhpharma.

- Details of non-compliance by the Company, penalties, and strictures imposed on the Company by the Stock Exchanges or SEBI or any statutory authority, on any matter related to capital markets, during the last three years - None.
- Company has complied with all mandatory requirements of the applicable provisions of Listing Regulations, 2015 in respect of Corporate Governance.

MEANS OF COMMUNICATION

The quarterly/half-yearly/annual financial results are normally published in English and Marathi Newspapers viz. in Free Press Journal, and Navshakti respectively. These results are also available on the Company's website i.e. www.anuhpharma.com as well as on the website of BSE Ltd. i.e. www.bseindia.com.

GENERAL SHAREHOLDER INFORMATION

A. Annual General Meeting

Day : Friday

Date : August 03, 2018

Time : 3.00 PM

Venue: Hall of Harmony, Nehru Centre, Dr. Annie Besant Road, Worli, Mumbai – 400 018.

B. Financial Year

The Company follows Accounting financial year which starts from the 1st April and ends on 31st March.

C. Financial Calendar for the financial year 2018-19 (Tentative)

Quarter	Period	Publications of Results
First	April 2018 - June 2018	August 14, 2018
Second	July 2018 - September 2018	November 14, 2018
Third	October 2018 - December 2018	February 14, 2018
Fourth	January 2019 - March 2019 (Full Audited Accounts)	May 30, 2019

D. Date of Book Closure : Tuesday, July 31, 2018 to Friday, August 03, 2018 (Both days

inclusive)

E. Dividend Payment : Dividend of ₹ 2.75/- per share i.e. 55% on the Equity Shares

of face value of ₹ 5/- each of the Company has been recommended for the financial year 2017-18 subject to the approval of the Members at the ensuing 58th Annual General

Meeting of the Company.

E. Listing on Stock Exchanges : The Company's Equity Shares are listed on BSE Limited

and the Company has paid the necessary listing fees for the

financial year 2018-19

F. Stock Code : 506260 on BSE Limited

G. ISIN Number for NSDL & CDSL : INE489G01022

H. Market Price Data : High & Low during each month in the last financial year

(given below)

Month	High (₹)	Low (₹)
April 2017	214.35	192.50
May 2017	208.00	181.00
June 2017	187.60	171.00
July 2017	193.75	170.00
August 2017	180.00	161.00
September 2017	198.00	163.00

Month	High (₹)	Low (₹)
October 2017	190.00	176.00
November 2017	192.20	167.20
December 2017	192.20	168.50
January 2018	194.90	168.50
February 2018	179.60	160.00
March 2018	174.80	151.30

Share price movement vis-à-vis SENSEX:



I. Registrars & Transfer Agent

Bigshare Services Private Limited 1st Floor, Bharat Tin Works Building, Opp. Vasant Oasis, Makwana Road, Marol, Andheri East Mumbai - 400059

Tel: +91-22-62638200: Fax: +91-22-62638299

Email: investor@bigshareonline.com Website: www.bigshareonline.com

J. Share Transfer System:

All transfers received are processed by the Share Transfer Agents and Share Transfer Register is sent to the Company for approval. The Stakeholder Relationship Committee comprising Directors considers and approves the same. Thereafter, the Share Transfer Agents carry out necessary endorsements on the share certificates and dispatch the same to the transferees.

K. Secretarial Audit:

Pursuant to the provisions of Section 204 of the Companies Act, 2013 and the Companies (Appointment and Remuneration of Managerial Personnel) Rules, 2014, the Company has re-appointed M/s. Ragini Chokshi & Co., (Firm Registration No. 92897) Company Secretaries to undertake the Secretarial Audit of the Company for the financial year 2018-19.

The Secretarial Audit Report confirms that the Company has complied with all the applicable provisions of the Companies Act, 2013, Depositories Act, 1996, Listing Regulations, and all the Regulations and Guidelines of the Securities and Exchange Board of India (SEBI), as applicable to the Company. The audit also covers the reconciliation on a quarterly basis, the total admitted capital with NSDL and CDSL, and the total issued and listed capital. The audit has confirmed that the total issued / paid-up capital is in agreement with the aggregate total number of shares in physical form and the total number of dematerialized shares held with NSDL and CDSL.



L. Distribution of Shareholding:

The Distribution of Shareholding as on March 31, 2018 was as under:

Category	No. of Shareholders	% of total Shareholders	No. of Shares Capital held	% of Shareholding
Upto 5000	9344	89.6995	8937295	7.1339
5001 - 10000	475	4.5599	3515835	2.8064
10001 - 20000	293	2.8127	4311505	3.4415
20001 - 30000	90	0.8640	2201660	1.7574
30001 - 40000	45	0.4320	1605385	1.2814
40001 - 50000	33	0.3168	1489795	1.1892
50001 - 100000	74	0.7104	5232780	4.1769
100001 and above	63	0.6048	97985745	78.2134
Total	10417	100.0000	125280000	100.0000

Shareholding Pattern as on March 31, 2018

Category	No. of shareholders	No. of shares	% holding
Indian Promoters	12	9327984	37.2285
Promoters Immediate Relatives	38	8571072	34.2077
Foreign Promoters	1	3600	0.0144
Corporate Bodies	158	428888	1.7117
Clearing Members	30	32265	0.1288
Non Nationalised Banks	1	150	0.0006
Non Resident Indians	281	196517	0.7843
Corporate Bodies (Promoter Co.)	1	47922	1.1913
IEPF	1	549	0.0022
Other Directors	3	4754	0.0190
Public	9891	6442299	25.7116
TOTAL	10417	25056000	100.0000

Dematerialization of Shares: 2,47,79,010 Equity Shares equivalent to 98.89% of the total paid-up Equity Capital have been in dematerialized form as on March 31, 2018.

M. Plant Locations:

Factory:

E-17/3 & 17/4, MIDC, Tarapur, Boisar,

Dist. Palghar - 401 506 Tel: +91-7410055574/75

R & D Division:

A-514, TTC Industrial Area, MIDC, Mahape, Navi Mumbai - 400 701

Tel: +91-22-4119 3333; Fax: +91-22-4119 3300

Email: research@anuhpharma.com

Web: www.aplrnd.com

N. Company Secretary & Compliance Officer

 Name
 : Ms. Ashwini Ambrale

 E-Mail ID
 : anuh@sk1932.com

 Tel. No.
 : +91-22-6622 7575

 Fax No.
 : +91-22-6622 7600

O. Address for Correspondence: 3-A, Shivsagar Estate, North Wing,

Dr. Annie Besant Road, Worli, Mumbai - 400 018

Tel. No. : +91-22-6622 7575
Fax No. : +91-22-6622 7600
Email : anuh@sk1932.com;
Website : www.anuhpharma.com

By Order of the Board

Sd/-

Ashwini Ambrale Company Secretary (M. No.: ACS 32456)

Registered Office:

CIN: L24230MH1960PLC011586 3-A, Shiv Sagar Estate, North Wing,

Dr. Annie Besant Road, Worli, Mumbai - 400 018

Web: www.anuhpharma.com; Email: anuh@sk1932.com

Tel: +91-22 6622 7575; Fax: +91-22 6622 7600

Place: Mumbai Date: May 25, 2018

ANNEXURE - A COMPLIANCE CERTIFICATE

(Pursuant to the Regulation 17 (8) of Securities and Exchange Board of India (Listing Obligations and Disclosure Requirements) Regulations, 2015)

- A. We hereby certify that we have reviewed financial statements and the cash flow statement for the year 2017-18 and that to the best of our knowledge and belief:
 - 1) these statements dose not contain any materially untrue statement or omit any material fact or contain statements that might be misleading:
 - these statements together present a true and fair view of the listed entity's affairs and are in compliance with existing accounting standards, applicable laws and regulations.
- B. There are, to the best of our knowledge and belief, no transactions entered into by the listed entity during the year 2017-18 which are fraudulent, illegal or violative of the listed entity's code of conduct.
- C. We accept responsibility for establishing and maintaining internal controls for financial reporting and that we have evaluated the effectiveness of internal control systems of the listed entity pertaining to financial reporting and we have disclosed to the auditors and the audit committee, deficiencies in the design or operation of such internal controls, if any, of which we are aware and the steps we have taken or propose to take to rectify these deficiencies.
- D. We have indicated to the auditors and the Audit committee:
 - 1) significant changes in internal control over financial reporting during the year 2017-18;
 - significant changes in accounting policies during the year 2017-18 and that the same have been disclosed in the notes to the financial statements; and
 - 3) instances of significant fraud of which we have become aware and the involvement therein, if any, of the management or an employee having a significant role in the listed entity's internal control system over financial reporting.

For Anuh Pharma Limited

For Anuh Pharma Limited

Sd/-

Ritesh Shah Chief Executive Officer Sd/-

Darshan Rampariya Chief Financial Officer

ANNEXURE - B ENVIRONMENT, HEALTH AND SAFETY POLICY

We the management of Anuh Pharma Limited engaged in the Business of Manufacturing Active Pharmaceutical Ingredient (API) declare our intention and commitment to Environment, Health and Safety and compliance with all relevant statutory requirements.

We shall make all necessary arrangements to have organization set-up to carry out the declared policy by clearly assigning the responsibility at different levels to make the policy effective.

We shall strive for the involvement of entire workforce with honest intention of taking into account the health and safety performance of individuals at different levels while considering their career advancement and fixing the responsibility of the contractor, sub contractors, transporters and other agencies entering premises for continual improvement towards our commitment.

We shall adopt relevant techniques and methods, such as safety audits and periodic risk assessment status of environment, health and safety and shall take all the required remedial measures.

We further reiterate our intention to integrate health and safety in all decisions including those dealing with purchase of Plant, Equipments, Machinery and Material as well as selection and placement of personnel and make necessary arrangement of informing, educating, training and retraining of our own employees at different levels and the public, wherever required.

This policy shall be made widely known by making copies available to all workers including contract workers, apprentices, transport workers, suppliers, etc. and by displaying the copies of the policy at conspicuous places in the language understood by majority of workers.

For Anuh Pharma Ltd.

Sd/-

Bipin Shah Managing Director (DIN: 00083244)

Format No: PA/F/032-00 Date : August 04, 2016



CERTIFICATE ON CORPORATE GOVERNANCE

To,
The Members of
ANUH PHARMA LIMITED

We have examined the compliance of conditions of Corporate Governance by **Anuh Pharma Limited** ("the Company") for the year ended March 31, 2018, stipulated under Regulation 17 of SEBI (Listing Obligations and Disclosure Requirements) Regulations, 2015 ('the SEBI Regulations') for the period from April 01, 2017 to March 31, 2018.

The compliance of conditions of Corporate Governance is the responsibility of the management. Our examination was limited to procedures and implementation thereof, adopted by the Company for ensuring the compliance of the conditions of the Corporate Governance. It is neither an audit nor an expression of opinion on the financial statements of the Company.

In our opinion and to the best of our information and according to the explanations given to us, we certify that the Company has in all material aspects complied with the conditions of Corporate Governance as stipulated in the above mentioned SEBI Regulations.

We further state that such compliance is neither an assurance as to the future viability of the Company nor the efficiency or effectiveness with which the management has conducted the affairs of the Company.

For Ragini Chokshi & Co. Company Secretaries

Sd/-

Aditi Sanjit Bagul Partner ACS No. 31399 C.P. No. 16469

Place: Mumbai Date: May 25, 2018

INDEPENDENT AUDITOR'S REPORT

TO THE MEMBERS OF ANUH PHARMA LIMITED

Report on the Financial Statements

We have audited the accompanying financial statements of **ANUH PHARMA LIMITED** ('the Company'), which comprise the balance sheet as at 31st March 2018, the statement of profit and loss (including other comprehensive income), the statement of cash flows and the statement of changes in equity for the year then ended and a summary of the significant accounting policies and other explanatory information.

Management's Responsibility for the Financial Statements

The Company's Board of Directors is responsible for the matters stated in Section 134(5) of the Companies Act, 2013 ("the Act") with respect to the preparation of these financial statements that give a true and fair view of the financial position, financial performance including other comprehensive income, cash flows and changes in equity of the Company in accordance with the Indian Accounting Standards (Ind AS) prescribed under Section 133 of the Act read with the Companies (Indian Accounting Standards) Rules, 2015, as amended, and other accounting principles generally accepted in India.

This responsibility also includes maintenance of adequate accounting records in accordance with the provisions of the Act for safeguarding the assets of the Company and for preventing and detecting frauds and other irregularities; selection and application of appropriate accounting policies; making judgments and estimates that are reasonable and prudent; and design, implementation and maintenance of adequate internal financial controls, that were operating effectively for ensuring the accuracy and completeness of the accounting records, relevant to the preparation and presentation of the financial statements that give a true and fair view and are free from material misstatement, whether due to fraud or error.

Auditor's Responsibility

Our responsibility is to express an opinion on these financial statements based on our audit. In conducting our audit, we have taken into account the provisions of the Act, the accounting and auditing standards and matters which are required to be included in the audit report under the provisions of the Act and the Rules made thereunder and the Order issued under section 143(11) of the Act.

We conducted our audit in accordance with the Standards on Auditing specified under Section 143(10) of the Act. Those Standards require that we comply with ethical requirements and plan and perform the audit to obtain reasonable assurance about whether the financial statements are free from material misstatement.

An audit involves performing procedures to obtain audit evidence about the amounts and the disclosures in the financial statements. The procedures selected depend on the auditor's judgment, including the assessment of the risks of material misstatement of the financial statements, whether due to fraud or error. In making those risk assessments, the auditor considers internal financial control relevant to the Company's preparation of the financial statements that give a true and fair view in order to design audit procedures that are appropriate in the circumstances. An audit also includes evaluating the appropriateness of the accounting policies used and the reasonableness of the accounting estimates made by the Company's Directors, as well as evaluating the overall presentation of the financial statements.

We believe that the audit evidence obtained by us is sufficient and appropriate to provide a basis for our audit opinion on the financial statements.

Opinion

In our opinion and to the best of our information and according to the explanations given to us, the aforesaid financial statements give the information required by the Act in the manner so required and give a true and fair view in conformity with the accounting principles generally accepted in India, of the state of affairs of the Company as at 31st March, 2018, and its profit, total comprehensive income, the changes in equity and its cash flows for the year ended on that date.



Emphasis of Matters

We draw attention to the following matter in Note No. 46 to the financial statements:

As per section 135 of the Act, the Company was required to incur/spend ₹ 64.25 lakhs (including Previous Year ₹ 2.81 lakhs) on Corporate Social Responsibility ("CSR") during the financial year 2017-2018. However, during the financial year 2017-2018 the Company has spent ₹ 57.42 lakhs. Hence, the unspent amount of CSR expenditure is ₹ 6.83 lakhs.

Our opinion is not modified in respect of this matter.

Report on Other Legal and Regulatory Requirements

- As required by the Companies (Auditor's Report) Order, 2016 ("the Order") issued by the Central Government
 of India in terms of section 143(11) of the Act, we give in the Annexure A, a statement on the matters specified
 in the paragraph 3 and 4 of the order, to the extent applicable.
- 2. As required by Section 143(3) of the Act, we report that:
 - (a) we have sought and obtained all the information and explanations which to the best of our knowledge and belief were necessary for the purposes of our audit.
 - (b) in our opinion proper books of account as required by law have been kept by the Company so far as it appears from our examination of those books;
 - (c) the balance sheet, the statement of profit and loss (including other comprehensive income), the statement of cash flows and the statement of changes in equity dealt with by this Report are in agreement with the books of account;
 - (d) in our opinion, the aforesaid financial statements comply with the Indian Accounting Standards specified under Section 133 of the Act;
 - (e) on the basis of the written representations received from the directors as on 31st March 2018 taken on record by the Board of Directors, none of the directors is disqualified as on 31st March 2018 from being appointed as a director in terms of Section 164 (2) of the Act;
 - (f) with respect to the internal financial controls with reference to financial statements of the Company, refer to our separate report in "Annexure B"; and
 - (g) with respect to the other matters to be included in the Auditor's Report in accordance with Rule 11 of the Companies (Audit and Auditors) Rules, 2014, in our opinion and to the best of our information and according to the explanations given to us:
 - the Company has disclosed the impact, if any, of pending litigations on its financial position in its financial statements; Refer Note No. 42 to the financial statements.
 - the Company did not have any long-term contracts including derivative contracts for which there were any material foreseeable losses; and
 - iii. there has been no delay in transferring amounts, required to be transferred, to the Investor Education and Protection Fund by the Company.

FOR JAYANTILAL THAKKAR & CO.

Chartered Accountants (Firm Reg. No. 104133W)

VIRAL A. MERCHANT

Partner

Membership No.116279

Mumbai, India: 25th May, 2018

ANNEXURE 'A' TO THE INDEPENDENT AUDITOR'S REPORT

The Annexure referred to in Independent Auditors' Report to the members of the Company on the financial statements for the year ended 31st March 2018, we report that

- a. The Company has maintained proper records showing full particulars, including quantitative details and situation of fixed assets.
 - b. As explained to us, physical verification of the fixed assets was conducted by the management during the year. In our opinion, the frequency of physical verification is reasonable having regard to the size of the Company and the nature of its assets. No material discrepancies were noticed on such physical verification.
 - c. According to the information and explanations given to us and on the basis of our examination of the records of the Company, the title deeds of immovable properties are held in the name of the Company.
- ii. According to the information and explanations given to us, the physical verification of inventory has been conducted at reasonable intervals by the management. In our opinion, the discrepancies noticed on verification between the physical stocks and the book records were not material.
- iii. In our opinion and according to information and explanations given to us the Company has not granted any loans, secured or unsecured, to any companies, firms, Limited Liability Partnerships or other parties as covered in the register maintained under section 189 of the Act. Accordingly, the provisions of clause 3(iii) (a), (b) and (c) of the order are not applicable.
- iv. In our opinion and according to the information and explanations given to us, the Company has complied with the provisions of section 185 and 186 of the Act, with respect to the loans, investments, guarantees and security made.
- v. The Company has not accepted any deposit from the public to which the provisions of section 73 to section 76 or any other relevant provisions of the Act and rules framed thereunder apply.
- vi. We have broadly reviewed the books of accounts maintained by the Company in respect of products where, pursuant to the Rules made by the Central Government, the maintenance of cost records has been prescribed under sub-section (1) of section 148 of the Act, and are of the opinion that *prima facie*, the prescribed accounts and records have been made and maintained. We have not, however, made a detailed examination of the records with a view to determine whether they are accurate or complete.
- vii. a. According to the records of the company and the information and explanations given to us, the Company is generally regular in depositing with appropriate authorities undisputed statutory dues including Provident Fund, Employees' State Insurance, Income tax, Sales tax, Service tax, Custom Duty, Excise Duty, Value added tax, Goods and Services Tax, Cess and other statutory dues applicable to it. There are no undisputed statutory dues as referred to above as at 31st March, 2018 outstanding for a period of more than six months from the date on which they became payable.
 - b. According to the information and explanations given to us, the dues as on March 31, 2018 in respect of Sales tax and Employees' State Insurance that have not been deposited with the appropriate authorities on account of dispute and the forum where the disputes are pending are given below:

Statement of	f Disputed	l Dues
--------------	------------	--------

Sr. No.	Name of the Statute	Nature of the Dues	Amount (₹ in lakhs)	Financial Year to which the amount relates	Remarks
1.	Bombay Sales Tax Act, 1959	Sales Tax including Interest and Penalty	12.66	1991-1992	The figures in the amount column are as per the orders dated April 10, 2003 of the Assistant Commissioner of Sales
2.	Central Sales Tax Act, 1956	Sales Tax including Interest	6.48	1991-1992	Tax (Appeals), Thane. Thereafter, the Company had preferred an appeal before the Maharashtra Sales Tax
3.	Bombay Sales Tax Act, 1959	Sales Tax including Interest and Penalty	3.97	1992-1993	Tribunal, which has passed its orders on August 27, 2009. However, the Company has not yet received the
4.	Central Sales Tax Act, 1956	Sales Tax including Interest and Penalty	3.92	1992-1993	revised assessment orders giving effect to the above referred Tribunal orders. The Company has filed a Writ Petition before the Honourable High Court of Bombay contesting the Tribunal order, which was accepted on January 27, 2011.
	•	TOTAL	27.03		

- viii. The Company has not defaulted in repayment of any loans or borrowings from any financial institutions, banks, government or debentures holders during the year.
- ix. The Company did not raise any money by way of initial public offer or further public offer (including debt instrument) and term loans during the year. Accordingly, paragraph 3(ix) of the Order is not applicable.
- x. According to the information and explanations given to us, no material fraud by the Company or on the Company by its officers or employees has been noticed or reported during the course of our audit.
- xi. According to the information and explanation given to us and based on our examination of the records of the Company, the company has paid/provided for managerial remuneration in accordance with the requisite approvals mandated by the provisions of section 197 read with Schedule V to the Act.
- xii. In our opinion and according to the information and explanations given to us, the Company is not a Nidhi Company. Accordingly, paragraph 3(xii) of the Order is not applicable.
- xiii. According to the information and explanation given to us and based on our examination of the records of the Company, transactions with the related parties are in compliance with section 177 and 188 of the Act where applicable and details of such transactions have been disclosed in the financial statements as required by the applicable accounting standards.
- xiv. According to the information and explanation given to us and based on our examination of the records of the Company, the Company has not made any preferential allotment or private placement of shares or fully or partly convertible debentures during the year.
- xv. According to the information and explanation given to us and based on our examination of the records of the Company, the Company has not entered into non-cash transactions with directors or persons connected with him/her. Accordingly, paragraph 3(xv) of the Order is not applicable.
- xvi. The Company is not required to be registered under section 45-IA of the Reserve Bank of India Act, 1934.

FOR JAYANTILAL THAKKAR & CO.

Chartered Accountants (Firm Reg. No. 104133W)

VIRAL A. MERCHANT

Partner

Membership No.116279

Mumbai, India: 25th May, 2018

ANNEXURE 'B' TO THE INDEPENDENT AUDITOR'S REPORT

Report on the Internal Financial Controls under Clause (i) of Sub-section 3 of Section 143 of the Companies Act, 2013 ("the Act")

We have audited the internal financial controls over financial reporting of **Anuh Pharma Limited ("the Company")** as of 31st March 2018 in conjunction with our audit of the financial statements of the Company for the year ended on that date.

Management's Responsibility for Internal Financial Controls

The Company's management is responsible for establishing and maintaining internal financial controls based on the internal control over financial reporting criteria established by the Company considering the essential components of internal control stated in the Guidance Note on Audit of Internal Financial Controls over Financial Reporting issued by the Institute of Chartered Accountants of India ('ICAI'). These responsibilities include the design, implementation and maintenance of adequate internal financial controls that were operating effectively for ensuring the orderly and efficient conduct of its business, including adherence to company's policies, the safeguarding of its assets, the prevention and detection of frauds and errors, the accuracy and completeness of the accounting records, and the timely preparation of reliable financial information, as required under the Companies Act, 2013.

Auditors' Responsibility

Our responsibility is to express an opinion on the Company's internal financial controls over financial reporting based on our audit. We conducted our audit in accordance with the Guidance Note on Audit of Internal Financial Controls over Financial Reporting (the "Guidance Note") and the Standards on Auditing, issued by ICAI and deemed to be prescribed under section 143(10) of the Companies Act, 2013, to the extent applicable to an audit of internal financial controls, both applicable to an audit of Internal Financial Controls and, both issued by the Institute of Chartered Accountants of India. Those Standards and the Guidance Note require that we comply with ethical requirements and plan and perform the audit to obtain reasonable assurance about whether adequate internal financial controls over financial reporting was established and maintained and if such controls operated effectively in all material respects.

Our audit involves performing procedures to obtain audit evidence about the adequacy of the internal financial controls system over financial reporting and their operating effectiveness. Our audit of internal financial controls over financial reporting included obtaining an understanding of internal financial controls over financial reporting, assessing the risk that a material weakness exists, and testing and evaluating the design and operating effectiveness of internal control based on the assessed risk. The procedures selected depend on the auditor's judgment, including the assessment of the risks of material misstatement of the financial statements, whether due to fraud or error.

We believe that the audit evidence we have obtained is sufficient and appropriate to provide a basis for our audit opinion on the Company's internal financial controls system over financial reporting.

Meaning of Internal Financial Controls over Financial Reporting

A company's internal financial control over financial reporting is a process designed to provide reasonable assurance regarding the reliability of financial reporting and the preparation of financial statements for external purposes in accordance with generally accepted accounting principles. A company's internal financial control over financial reporting includes those policies and procedures that (1) pertain to the maintenance of records that, in reasonable detail, accurately and fairly reflect the transactions and dispositions of the assets of the company; (2) provide reasonable assurance that transactions are recorded as necessary to permit preparation of financial statements in accordance with generally accepted accounting principles, and that receipts and expenditures of the company are being made only in accordance with authorisations of management and directors of the company; and (3) provide reasonable assurance regarding prevention or timely detection of unauthorised acquisition, use, or disposition of the company's assets that could have a material effect on the financial statements.

Inherent Limitations of Internal Financial Controls over Financial Reporting

Because of the inherent limitations of internal financial controls over financial reporting, including the possibility of collusion or improper management override of controls, material misstatements due to error or fraud may occur and not be detected. Also, projections of any evaluation of the internal financial controls over financial reporting to future periods are subject to the risk that the internal financial control over financial reporting may become inadequate because of changes in conditions, or that the degree of compliance with the policies or procedures may deteriorate.



Mumbai, India: 25th May, 2018

Opinion

In our opinion, to the best of our information and according to the explanations given to us, the Company has, in all material respects, an internal financial controls with reference to financial statements as at 31st March, 2018, based on the internal control over financial reporting criteria established by the Company considering the essential components of internal control stated in the Guidance Note on Audit of Internal Financial Controls Over Financial Reporting issued by the Institute of Chartered Accountants of India

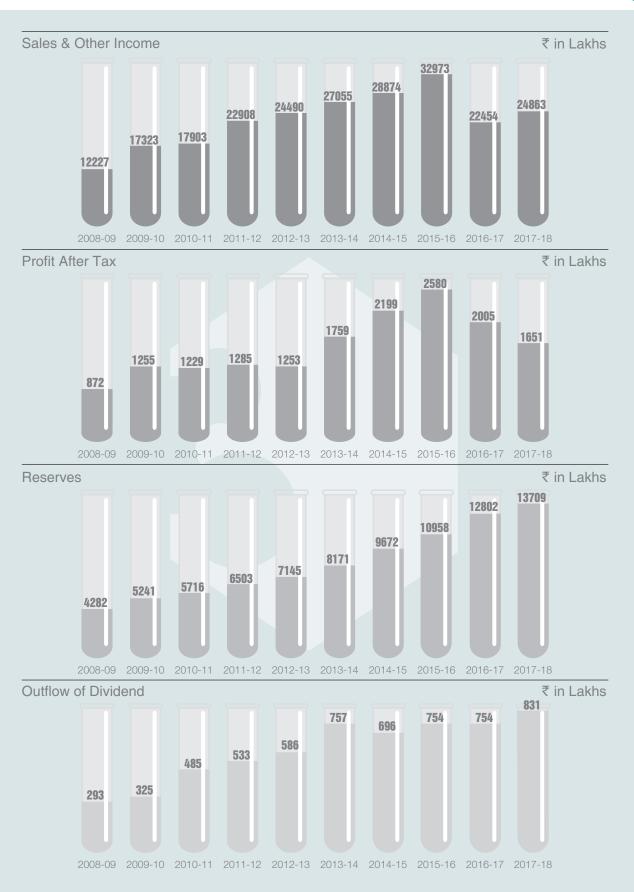
FOR JAYANTILAL THAKKAR & CO.

Chartered Accountants (Firm Reg. No. 104133W)

VIRAL A. MERCHANT

Partner

Membership No.116279





BALANCE SHEET AS AT MARCH 31, 2018

	rticulars	Note No.	As at March 31, 2018	As at March 31, 2017	(₹ in Lakhs) As at March 31, 2016
Ţ	ASSETS				
1	Non-current Assets (a) Fixed Assets				
	(a) Property, Plant and Equipment	2	1,633.00	1,695.47	1,789.43
	(b) Capital work-in-progress	2	591.83	25.84	18.80
	(c) Intangible Assets	3	37.06	37.32	42.26
	()		2,261.89	1,758.63	1,850.49
	(d) Financial Assets				
	(i) Investments	4	3,069.57	3,113.07	2,227.33
	(ii) Loans and Advances (iii) Other Financial Assets	5 6	- 55.76	24.70 55.20	36.60 47.25
	(e) Deferred Tax Assets (Net)	7	114.48	121.68	113.50
	Total Non-Current Assets	'	5,501.70	5,073.28	4,275.17
2	Current Assets		0,001.110	0,070.20	1,270.17
	(a) Inventories (b) Financial Assets	8	3,190.40	2,982.06	2,368.98
	(i) Investments	9	3,556.50	3,925.95	2,200.54
	(ii) Trade receivables	10	7,092.31	5,664.74	7,321.93
	(iii) Cash and cash equivalents	11	379.91	520.30	305.25
	(iv) Other Bank balances	12	420.40	118.75	1,033.10
	(v) Loans and Advances	13	43.04	42.88	47.18
	(vi) Other financial assets	14	213.30	143.74	346.11
	(c) Other current assets	15	521.69	397.95	331.46
	TOTAL CURRENT ASSETS TOTAL ASSETS		<u>15,417.55</u> 20,919.25	13,796.37 18,869.65	<u>13,954.55</u> 18,229.72
I	EQUITY AND LIABILITIES Equity			10,009.03	
	(i) Equity Share Capital	16	1,252.80	1,252.80	1,252.80
	(ii) Other Equity	17	13,708.72	12,802.30	10,958.10
	TOTAL EQUITY		14,961.52	14,055.10	12,210.90
1	Liabilities NON-CURRENT LIABLITIES				
	Provisions	18	94.83	72.70	78.22
2	TOTAL NON-CURRENT LIABLITIES CURRENT LIABLITIES		94.83	72.70	78.22
	(a) Financial Liaiblities	10	244.38		010.77
	(i) Borrowings (ii) Trade Payables	19 20	5,198.38	4,218.30	210.77 5,232.38
	(iii) Other financial liabilities	21	246.36	223.39	182.83
			240.00		
	(b) Other current liabilities	22	44.21	181.35	187.08
	(c) Provisions	23	19.65	13.43	22.57
	(d) Current Tax Liabilities(Net)	24	109.92	105.38	<u>104.97</u>
	TOTAL CURRENT LIABLITIES		5,862.90	4,741.85	5,940.60
	TOTAL EQUITY AND LIABILITIES		20,919.25	18,869.65	18,229.72

SIGNIFICANT ACCOUNTING POLICIES AND NOTES 1 to 48 **TO THE ACCOUNTS**

The Notes referred to above form an iontegral part of the Financial Statements

As per our report of even date attached

For JAYANTILAL THAKKAR & CO.

For ANUH PHARMA LTD.

Chartered Accountants (Firm Reg. No. 104133W)

VIRAL A. MERCHANTBIPIN SHAHJASVANTLAL SHAHDARSHAN RAMPARIYAASHWINI AMBRALEPartnerManaging DirectorChairmanChief Financial OfficerCompany SecretaryMembership No: 116279(DIN: 00083244)(DIN: 00372600)

Mumbai: 25th May, 2018 Mumbai: 25th May, 2018



STATEMENT OF PROFIT AND LOSS FOR THE YEAR ENDED ON MARCH 31, 2018

				(₹ in Lakhs)
Part	iculars	Note No.	As at March 31, 2018	As at March 31, 2017
ı	Revenue from operations	25	24,123.59	21,695.40
П	Other Income	26	738.98	759.07
Ш	Total Revenue (I+II)		24,862.57	22,454.47
IV	Expenses:			
	Cost of materials consumed	27	18,372.29	14,536.70
	Purchases of Stock-in-Trade	28	34.62	350.89
	Changes in inventories of finished goods and work-in-progress	29	(327.74)	173.79
	Employee benefits expense	30	900.11	721.54
	Finance Cost	31	4.05	4.39
	Depreciation and other amortization expense	2 & 3	183.15	196.79
	Excise Duty		315.92	1,080.69
	Other Expenses	32	3,038.46	2,631.08
	Total Expenses		22,520.86	19,695.87
V	Profit before tax (III-IV)		2,341.71	2,758.60
VI	Tax expense:			
	- Current tax		686.00	731.00
	- Deferred tax		4.47	(9.49)
	Income tax earlier financial years			32.03
			690.47	753.54
VII	Profit after Tax (V-VI)		1,651.24	2,005.06
VIII	Other comprehensive Income (OCI) (net of tax)			
	(i) Items that will not be reclassified to profit or loss			
	- Remeasurements of Defined Benefit Plans		7.91	3.78
	- Income tax on above		(2.73)	(1.31)
	(ii) Items that will be reclassified to profit or loss			
	Total Other Comprehensive Income		5.18	2.47
	Total comprehensive income for the period (VII + VIII)		1,656.42	2,007.53
IX	Earnings per equity share:			
	Basic and Diluted	37	6.59	8.00

SIGNIFICANT ACCOUNTING POLICIES AND NOTES TO 1 to 48 THE ACCOUNTS

The Notes referred to above form an iontegral part of the Financial Statements As per our report of even date attached

For JAYANTILAL THAKKAR & CO.

For ANUH PHARMA LTD.

Chartered Accountants (Firm Reg. No. 104133W)

VIRAL A. MERCHANTBIPIN SHAHJASVANTLAL SHAHDARSHAN RAMPARIYAASHWINI AMBRALEPartnerManaging DirectorChairmanChief Financial OfficerCompany Secretary

Membership No: 116279 (DIN: 00083244) (DIN: 00372600)

Mumbai: 25th May, 2018 Mumbai: 25th May, 2018



CASH FLOW STATEMENT

		Year ended on March 31, 2018		Year ended on March 31, 2017	
		₹	₹	₹	₹
(A)	CASH FLOW FROM OPERATING ACTIVITIES:				
	NET PROFIT BEFORE TAX		2,341.71		2,758.60
	Adjustment for:				
	Depreciation and Amortization	183.15		196.79	-
	Finance Costs	4.05		4.39	-
	Interest Income	(44.23)		(76.98)	-
	Market to Market (gain) / loss on investment	222.25		(246.71)	
	Reclassification of net acturial loss on employee defined benefit obligation (net of tax)	-		(2.47)	
	Doubtful Debts Provision written back	(38.59)		-	
	Bad Debts Written Off	125.46		-	
	Dividend Income	(256.97)		(318.29)	-
	Profit on Sale of Investment	(383.20)		(47.48)	-
	(Profit)/ Loss on Sale of Property, Plant and Equipment	-		4.79	-
	Property, Plant and Equipment written off			4.24	
			(188.02)		(481.72)
	OPERATING PROFIT BEFORE WORKING CAPITAL CHANGES		2,153.69		2,276.88
	Adjustment for:				
	Trade and Other Receivables	(1,427.57)		1,657.19	-
	Inventories	(208.34)		(613.08)	-
	Other Financial Assets	(372.28)		1,108.77	
	Loans and Advances	24.54		16.20	-
	Other Current Assets	(123.74)		(66.50)	
	Trade Payables	980.08		(1,014.08)	-
	Other Financial Liabilities	(21.28)		40.54	
	Other current Liabilities	(137.14)		(5.73)	
	Provisions	28.35		(14.65)	
			(1,257.37)		1,108.66
	CASH GENERATED FROM OPERATIONS		896.32		3,385.55
	Direct Taxes (paid)	(713.49)	(713.49)	(773.48)	(773.48)
	NET CASH FROM OPERATIONS		182.83		2,612.07
(B)	CASH FLOW FROM INVESTING ACTIVITIES:				
	(Purchase)/Sale of Investments [net]	573.91		(2,312.69)	
	Purchase of Property, Plant and Equipment and Capital Work in Progress	(686.42)		(118.76)	
	Sale of Property,Plant and Equipment	-		4.80	
	Interest Income	44.23		76.98	
	Dividend Income	256.97		318.29	
	NET CASH USED IN INVESTING ACTIVITIES		188.69		(2,031.39)

CASH FLOW STATEMENT

	Year ended on March 31, 2018		Year ended on March 31, 2017	
	₹	₹	₹	₹
(C) CASH FLOW FROM FINANCING ACTIVITIES:				
Total proceeds from Borrowings (net of repayments):				
Secured Loans/Short Term Borrowings	244.38		(210.77)	
Finance Costs	(4.05)		(4.39)	
Dividend paid (including tax thereon)	(752.24)		(150.47)	
NET CASH USED IN FINANCING ACTIVITIES		(511.91)		(365.63)
NET INCREASE / (DECREASE) IN CASH AND CASH EQUIVALENTS (A + B + C)		(140.39)		215.05
CASH AND CASH EQUIVALENT AS AT THE BEGINNING OF THE YEAR		520.30		305.25
CASH AND CASH EQUIVALENT AS AT THE END OF THE YEAR		379.91		520.30

Notes:

- 1 Cash and Cash Equivalents: as per Note 11.
- 2 Direct Taxes paid on income are treated as arising from Operating Activities and are not bifurcated between Investing and Financing Activities.
- 3 Previous year's figures have been regrouped and/or reclassified, wherever deemed necessary.

As per our report of even date attached

For JAYANTILAL THAKKAR & CO.

For ANUH PHARMA LTD.

Chartered Accountants (Firm Reg. No. 104133W)

VIRAL A. MERCHANTBIPIN SHAHJASVANTLAL SHAHDARSHAN RAMPARIYAASHWINI AMBRALEPartnerManaging DirectorChairmanChief Financial OfficerCompany Secretary

Membership No: 116279 (DIN: 00083244) (DIN: 00372600)

Mumbai: 25th May, 2018 Mumbai: 25th May, 2018



STATEMENT OF CHANGES IN EQUITY FOR THE YEAR ENDED AS AT 31ST MARCH 2018

(a) Equity share capital

	No. of Shares	(₹ in Lakhs)
Balance as at 1st April 2016	25,056,000	1,252.80
Changes in equity share capital	-	-
Balance as at 31st March 2017	25,056,000	1,252.80
Changes in equity share capital	-	-
Balance as at 31 March 2018	25,056,000	1,252.80

(b) Other Equity

(₹ in Lakhs)

Particulars	Reserves and Surplus		rplus	Statement of other comprehensive Income	
	Capital Reserve	General Reserve	Retained earnings	Remeasurements of the net defined benefit Plans	Total other equity
Balance as at 1st April 2016	7.50	7,743.08	3,207.52	-	10,958.10
Total Comprehensive					
Profit for the year	-	-	2,005.06	-	2,005.06
Other comprehensive income for the year	-	-	-	2.47	2.47
Income Tax of Earlier Years	-	-	(10.86)	-	(10.86)
Transactions with owners of the company					
Dividend on Equity Shares	-	-	(125.30)	-	(125.30)
Dividend Distribution Tax	-	-	(27.17)	-	(27.17)
Transferred from Retained Earnings	-	750.00	-	-	750.00
Transferred to General Reserve	-	-	(750.00)	-	(750.00)
Balance as at 31st March 2017	7.50	8,493.08	4,299.25	2.47	12,802.30
Total Comprehensive					
Profit for the year	-	-	1,651.24	-	1,651.24
Other comprehensive income for the year	-	-	-	5.18	5.18
Income Tax of Earlier Years	-	-	3.93	-	3.93
Transactions with owners of the company					
Dividend on Equity Shares	-	-	(626.41)	-	(626.41)
Dividend Distribution Tax	-	-	(127.52)	-	(127.52)
Transferred from Retained Earnings	-	500.00	-	-	-
Transferred to General Reserve	-	-	(500.00)	-	-
Balance as at 31st March 2018	7.50	8,993.08	4,700.49	7.65	13,708.72

As per our report of even date attached

For JAYANTILAL THAKKAR & CO.

For ANUH PHARMA LTD.

Chartered Accountants (Firm Reg. No. 104133W)

VIRAL A. MERCHANTBIPIN SHAHJASVANTLAL SHAHDARSHAN RAMPARIYAASHWINI AMBRALEPartnerManaging DirectorChairmanChief Financial OfficerCompany Secretary

Membership No: 116279 (DIN: 00083244) (DIN: 00372600)

Mumbai: 25th May, 2018 Mumbai: 25th May, 2018

1(a) General information

Anuh Pharma Limited ('the Company') is engaged in the business of manufacturing and selling of "Bulk drugs and chemicals".

The company is a public limited company incorporated and domiciled in India and has its registered office at 3-A, Shivsagar Estate, North Wing, Dr. Annie Besant Road, Worli, Mumbai- 400018, Maharashtra, India.

1(b) Significant Accounting policies

(a) Basis of preparation

- (i) The financial statements have been prepared in compliance with Indian Accounting Standards (Ind AS) notified under Section 133 of the Companies Act, 2013 (the Act) [Companies (Indian Accounting Standards) Rules, 2015] and other relevant provisions of the Act.
- (ii) The financial statements have been prepared on the historical cost basis except for the following assets and liabilities which have been measured at fair value:
 - Financial instruments measured at fair value through profit and loss
 - 2. Defined benefit plans plan assets measured at fair value

(b) Foreign currency translation

(i) Functional and presentation currency

Items included in the financial statements of the Company are measured using the currency of the primary economic environment in which the entity operates ('the functional currency'). The financial statements are presented in Indian rupee (₹), which is the company's functional and presentation currency.

(ii) Transactions and balances

Foreign currency transactions are translated into the functional currency using the exchange rates prevailing at the dates of the transactions. Foreign exchange gains and losses resulting from the settlement of such transactions and from the translation of monetary assets and liabilities denominated in foreign currencies at year end exchange rates.

(c) Revenue recognition

Sale of goods

Revenue is measured at the fair value of the consideration received or receivable. Revenue from sale of goods is recognised when the significant risks and rewards in respect of ownership of products are transferred by the Company. The entity retains neither continuing managerial involvement to the degree usually associated with ownership nor effective control over the goods sold and no significant uncertainty exist regarding the amount of consideration that will be derived from the sale of goods as well as regarding its ultimate collection. Amounts disclosed as revenue are inclusive of excise duty and net of returns.

The Company recognizes revenue when the amount of revenue can be reliably measured, it is probable that future economic benefits will flow to the entity.

Dividend income

Dividend is recognized as revenue when the right to receive payment has been established.

Interest income

Interest income is recognized on time proportion basis taking into account the amount outstanding and rate applicable.

(d) Property, Plant and Equipment (PPE)

i. Recognition and measurement

All items of PPE are measured at cost less accumulated depreciation and any accumulated impairment losses, if any.

The cost of an item of PPE comprises:

- a) its purchase price, including import duties and non-refundable purchase taxes, after deducting trade discounts and rebates.
- b) any costs directly attributable to bringing the asset to the location and condition necessary for it to be capable of operating in the manner intended by management.

Income and expenses related to the incidental operations, not necessary to bring the item to the location and condition necessary for it to be capable of operating in the manner intended by management, are recognised in profit or loss.

The Company has elected to continue with the carrying value of all its property, plant and equipment as recognized in the financial statements as at the date of transition to Ind AS, measured as per the previous GAAP and use that as the deemed cost as at the transition date pursuant to the exemption under Ind AS 101.

Any gain or loss on disposal of an item of PPE is recognised in profit and loss.

ii. Subsequent expenditure

Subsequent expenditure is capitalised only if it is probable that the future economic benefits associated with the expenditure will flow to the Company.

iii. Depreciation

Depreciable amount for assets is the cost of an asset, or other amount substituted for cost, less its estimated residual value.

Depreciation on PPE (other than leasehold land) has been provided based on useful life of the assets in accordance with Schedule II to the Companies Act, 2013, on written down value method except, useful lives and residual value for the following assets, based on independent technical evaluation, which is different from the useful lives and residual values as per Schedule II of the Companies Act, 2013, as under:

Category	Useful Life	Residual Value
Motor Car	5 years	25% of Cost

Leasehold land (other than perpetual leasehold land) are amortised over the lease period.

Depreciation methods, useful lives and residual values are reviewed at each reporting date and adjusted if appropriate.

Profit and loss on disposals are determined by comparing proceeds with carrying amount. These are included in statement of profit and loss.

(e) Intangible assets

Intangible Assets are stated at cost of acquisition net of recoverable taxes less accumulated amortisation/depletion. All costs, including financing costs till commencement of commercial production, net charges on foreign exchange contracts and adjustments arising from exchange rate variations attributable to the intangible assets are capitalised.

The Company has elected to continue with the carrying value of all its intangible assets as recognized in the financial statements as at the date of transition to Ind AS, measured as per the previous GAAP and use that as the deemed cost as at the transition date pursuant to the exemption under Ind AS 101

Subsequent expenditure is capitalized only when it increases the future economic benefits embodied in the specific to which it relates.

(f) Impairment of non-financial assets

Assets that have a definite useful life are tested for impairment whenever events or changes in circumstances indicate that the carrying amount may not be recoverable. Management periodically assesses using, external and internal sources, whether there is an indication that an asset may be impaired.

The recoverable amount is higher of the asset's net selling price or value in use, which means the present value of future cash flows expected to arise from the continuing use of the asset and its eventual disposal. An impairment loss for an asset is reversed if, and only if, the reversal can be related objectively to an event occurring after the impairment loss was recognized. The carrying amount of an asset is increased to its revised recoverable amount, provided that this amount does not exceed the carrying amount that would have been determined (net of any accumulated amortization or depreciation) had no impairment loss been recognized for the asset in prior years.

(g) Borrowing cost

Borrowing costs attributable to the acquisition/construction of qualifying assets are capitalized and form part of the cost of the qualifying assets. A qualifying asset is an asset that necessarily takes a substantial period of time to get ready for its intended use. All other borrowing costs are charged to revenue as an expense.

(h) Operating lease

Lease payments for assets taken on operating lease are recognised in the Statement of Profit and Loss over the lease term.

(i) Income Tax

Provision for income tax is made for both current and deferred taxes. Provision for current income tax is made on the current tax rates based on the assessable income. The Company provides for deferred tax based on the tax effect of timing differences resulting from the recognition of items in the financial statements and in estimating its current tax provision. Deferred tax assets are recognized where there is certainty that there will be sufficient future taxable income available against which such deferred tax assets can be realized.

(i) Inventories

Inventories are measured at lower of cost and net realisable value after providing for obsolescence, if any. Cost of inventories comprises of cost of purchase, cost of conversion and other cost including manufacturing overheads incurred in bringing them to their respective present location and condition. Cost of raw materials, work-in-progress, packing materials, trading and other products are determined on first-in-first-out basis.

(k) Research and development

Revenue expenditure on Research and Development is charged to Profit and Loss Account as incurred. Capital expenditure on assets acquired for Research and Development is added to PPE.

(I) Financial instruments

A financial instrument is any contract that gives rise to a financial asset of one entity and a financial liability or equity instrument of another entity.

Financial assets

Classification

The Company shall classify financial assets as subsequently measured at amortised cost and fair value through profit and loss (FVTPL) on the basis of its business model for managing the financial assets

and the contractual cash flow characteristics of the financial asset.

Cash and cash equivalents

The Company considers all highly liquid financial instruments, which are readily convertible into known amounts of cash that are subject to an insignificant risk of change in value and having original maturities of three months or less from the date of purchase, to be cash equivalents. Cash and cash equivalents consist of balances with banks which are unrestricted for withdrawal and usage.

Financial assets at amortised cost

Financial assets are subsequently measured at amortised cost if these financial assets are held within a business whose objective is to hold these assets to collect contractual cash flows and the contractual terms of the financial assets give rise on specified dates to cash flows that are solely payments of principal and interest on the principal amount outstanding.

Financial assets at fair value through profit or loss

Financial assets are measured at fair value through profit or loss unless they are measured at amortised cost or at fair value through other comprehensive income on initial recognition. The transaction costs directly attributable to the acquisition of financial assets and liabilities at fair value through profit or loss are immediately recognised in statement of profit and loss.

Impairment of financial assets

In accordance with Ind-AS 109, the Company applies expected credit loss (ECL) model for measurement and recognition of impairment loss on the following financial assets and credit risk exposure:

- a) Financial assets that are debt instruments, and are measured at amortised cost e.g. Bonds, securities and deposits.
- b) Trade receivables The application of simplified approach does not require the Company to track changes in credit risk. Rather, it recognises impairment loss allowance based on lifetime ECLs at each reporting date, right from its initial recognition.

Financial liabilities

Classification

The Company classifies all financial liabilities as subsequently measured at amortised cost, except for financial liabilities at fair value through profit and loss.

Initial recognition and measurement

Financial liabilities are classified, at initial recognition, as financial liabilities at fair value through profit or loss.

The Company's financial liabilities include trade and other payables, loans and borrowings.

(m) Employee benefits

i. Short term employee benefits

Short term employee benefits consisting of wages, salaries, social security contributions, ex-gratia and accrued leave, are benefits payable and recognised in 12 months. Short-term employee benefits expected to be paid in exchange for the services rendered by employees are recognised undiscounted during the year as the related service are rendered by the employee.

ii. Defined contribution plans

Company's contribution for the year paid/payable to defined contribution retirement benefit schemes are charged to Statement of Profit and Loss.

The Company's contribution towards provident fund and employee state insurance scheme for certain eligible employees are considered to be defined contribution plan for which the Company made contribution on monthly basis.

iii. Defined benefit plans

Company's liabilities towards defined benefit plans and other long term benefits viz. gratuity and compensated absences expected to occur after twelve months, are determined using the Projected Unit Credit Method. Actuarial valuations under the Projected Unit Credit Method are carried out at the balance sheet date. Actuarial gains and losses are recognised in the Statement of other comprehensive income in the period of occurrence of such gains and losses. The retirement benefit obligation recognised in the balance sheet represents the present value of the defined benefit obligation as adjusted for unrecognised past service cost, and as reduced by the fair value of scheme assets, if any.

(n) Provisions, Contingent Liabilities and Contingent Assets

A provision is recognised if as a result of a past event, the Company has a present obligation (legal or constructive) that can be estimated reliably and it is probable that an outflow of economic benefits will be required to settle the obligation. Provisions are recognised at the best estimate of the expenditure required to settle the present obligation at the balance sheet date. If the effect of time value of money is material, provisions are discounted using a current pre-tax rate that reflects, when appropriate, the risks specific to the liability.

A contingent liability exists when there is a possible but not probable obligation, or a present obligation that may, but probably will not, require an outflow of resources, or a present obligation whose amount cannot be estimated reliably. Contingent liabilities do not warrant provisions but are disclosed unless the possibility of outflow of resources is remote. Contingent assets are neither recognised nor disclosed in the financial statements. However, when the realisation of income is virtually certain, then the related asset is not a contingent asset and its recognition is appropriate.

(o) Earnings per share (EPS)

Basic EPS is computed using the weighted average number of equity shares outstanding during the period. Diluted EPS is computed using the weighted average number of equity and dilutive equity equivalent shares outstanding during the period except where the results would be anti-dilutive.

(p) Key estimates and assumptions

The preparation of financial statements in accordance with Ind AS requires use of estimates and assumptions for some items, which might have an effect on their recognition and measurement in the balance sheet and statement of profit and loss. The actual amounts realised may differ from these estimates.

Estimates and assumptions are required in particular for:

• Determination of the estimated useful lives of tangible assets and intangible assets and the assessment as to which components of the cost may be capitalized.

Useful lives of tangible assets and intangible assets are based on the life prescribed in Schedule II of the Companies Act, 2013. In cases, where the useful lives are different from that prescribed in Schedule II, they are based on management estimate, taking into account the nature of the asset, the estimated usage of the asset, the operating conditions of the asset, past history of replacement, anticipated technological changes, manufacturers' warranties and maintenance support. Assumptions also need to be made, when the Company assesses, whether an asset may be capitalized and which components of the cost of the asset may be capitalised.

Recognition and measurement of defined benefit obligations

The obligation arising from defined benefit plan is determined on the basis of actuarial assumptions. Key actuarial assumptions include discount rate, trends in salary escalation and vested future benefits and life expectancy. The discount rate is determined by reference to market yields at the end of the reporting period on government bonds. The period to maturity of the underlying bonds correspond to the probable maturity of the post-employment benefit obligations.

· Provisions and contingent liabilities

The Company exercises judgment in measuring and recognising provisions and the exposures to contingent liabilities related to pending litigation or other outstanding claims subject to negotiated settlement, mediation, arbitration or government regulation, as well as other contingent liabilities. Judgment is necessary in assessing the likelihood that a pending claim will succeed, or a liability will arise, and to quantify the possible range of the financial settlement. Because of the inherent uncertainty in this evaluation process, actual losses may be different from the originally estimated provision.

(q) Rounding of amounts

All amounts disclosed in the financial statements and notes have been rounded off to the nearest lakhs (upto 2 decimal) as per the requirement of Schedule III, unless otherwise stated.

(r) Standards issued or modified but not yet effective up to the date of issuance of the company's financial statements:

Appendix B to Ind AS 21

Foreign currency transactions and advance consideration: On March 28, 2018, Ministry of Corporate Affairs("MCA") has notified the Companies (Indian Accounting Standards) Amendment Rules, 2018 containing Appendix B to Ind AS 21, Foreign currency transactions and advance consideration which clarifies the date of the transaction for the purpose of determining the exchange rate to use on initial recognition of the related asset, expense or income, when an entity has received or paid advance consideration in a foreign currency. The amendment will come into force from 1 April 2018. The Company is evaluating the requirement of the amendment and the impact on the financial statements. The effect on adoption of Ind AS 21 is expected to be insignificant.

Ind AS 115

In March 2018, the Ministry of Corporate Affairs has notified the Companies (Indian Accounting Standards) Amended Rules, 2018 ("amended rules"). As per the amended rules, Ind AS 115 "Revenue from contracts with customers" supersedes Ind AS 11, "Construction contracts" and Ind AS 18, "Revenue" and is applicable for all accounting periods commencing on or after 1 April 2018.

Ind AS 115 introduces a new framework of five step model for the analysis of revenue transactions. The model specifies that revenue should be recognized when (or as) an entity transfer control of goods or services to a customer at the amount to which the entity expects to be entitled. Further the new standard requires enhanced disclosures about the nature, amount, timing and uncertainty of revenue and cash flows arising from the entity's contracts with customers. The new revenue standard is applicable to the Company from 1 April 2018.

The standard permits two possible methods of transition: Retrospective approach - Under this approach the standard will be applied retrospectively to each prior reporting period presented in accordance with Ind AS 8 - Accounting Policies, Changes in Accounting Estimates and Errors. Retrospectively with cumulative effect of initially applying the standard recognized at the date of initial application (Cumulative catch - up approach).

The effect on adoption of Ind AS 115 is expected to be insignificant.

Note No. 2 Property, Plant and Equipments and Capital Work in Progress as at 31st March, 2018

Property, Plant and Equipment		GROSS BLC	GROSS BLOCK (AT COST)		DEPRECI/	ATION (INCL	DEPRECIATION (INCLUDING AMORTISATION)	'ISATION)	NET B	NET BLOCK
	Balance As at 01.04.2017	Additions During the year 2017-18	Deductions During the year - 2017-18	Balance As at 31.03.2018	Balance upto 01.04.2017	For the Year	Deductions During the year	Total upto 31.03.2018	As At 31.03.2018	As At 31.03.2017
Tangible Assets:										
(a) Land										
- Leasehold	974.77	-	-	974.77	17.13	17.13	-	34.26	940.51	957.64
- Leasehold - (Perpetual Lease)	155.88	•		155.88	•	•	•	•	155.88	155.88
(b) Buildings										
Buliding on Leasehold Land	165.51	•	•	165.51	25.13	21.30	•	46.43	119.08	140.38
Office Premises (see Note 2.1 below)	77.35	-	•	77.35	6.13	5.64	•	11.77	65.58	71.22
Guest House	104.19	-	-	104.20	7.79	7.21	-	12.01	89.19	96.40
Building-Stripper - ETP	-	15.44		15.44	-	1.28	-	1.28	14.16	•
(c) Plant and Equipment										
Plant and Machinery	140.34	43.50	-	183.84	46.49	50.22	-	96.71	87.13	93.85
Plant & Machinery - Stripper - ETP		33.44	-	33.44	-	4.01	-	4.01	29.43	•
Laboratory Equipments	116.19	16.87	-	133.06	41.43	34.69	-	76.12	56.94	74.76
Material Storage & Handling Equipments	4.68	1.34	-	6.02	1.64	1.36	-	3.00	3.02	3.04
(d) Furniture and Fixtures	11.14	-	-	11.14	4.55	5.69	-	7.24	3.90	6.59
(e) Vehicles	73.93	-	-	73.93	15.05	13.51	-	28.56	45.37	58.88
(f) Office Equipment	7.47	1.71	-	9.18	2.01	3.85	-	5.86	3.32	5.47
(g) Others:										
- Electric Installations	21.32	1.08	-	22.40	8.12	5.48	-	13.60	8.80	13.20
- Air Conditioners	24.47	0.56	-	25.03	9.68	6.19	-	15.87	9.16	14.79
- Computer	8.45	1.59	-	10.04	5.07	3.45	-	8.52	1.52	3.38
TOTAL PROPERTY, PLANT AND EQUPMENT	1,885.69	115.55	•	2,001.24	190.22	178.02	•	368.24	1,633.00	1,695.47
CAPITAL WORK IN PROGRESS									591.83	25.84



Notes on Financial Statements for the Financial year ended on March 31, 2018 (Contd..)

Note No. 2 Property, Plant and Equipments and Capital Work in Progress as at 31st March, 2017

Property, Plant and Equipment		GROSS BLO	GROSS BLOCK (AT COST)		DEPREC	ATION (INC	DEPRECIATION (INCLUDING AMORTISATION)	(TISATION)	NET E	NET BLOCK
	Balance As at 01.04.2016	Additions/ Adjustments During the	Deductions/ Adjustments During the	Balance As at 31.03.2017	Balance upto 01.04.2016	For the Year	Deductions During the year	Total upto 31.03.2017	As At 31.03.2017	As At 31.03.2016
Tangible Assets:										
(a) Land										
- Leasehold	973.77	1.00	1	974.77	•	17.13	1	17.13	957.64	973.77
- Leasehold - (Perpetual Lease)	155.88	1	1	155.88	•	1	•	1	155.88	155.88
(b) Buildings										
Buliding on Leasehold Land	165.51	1	•	165.51	•	25.13	•	25.13	140.38	165.51
Office Premises (see Note 2.1 below)	77.35			77.35	•	6.13	•	6.13	71.22	77.35
Guest House	104.19	•	•	104.19	•	7.79	•	7.79	96.40	104.19
(c) Plant and Equipment										
Plant and Machinery	100.97	39.69	0.32	140.34	-	46.49	-	46.49	93.85	100.97
Laboratory Equipments	89.98	26.43	0.22	116.19		41.43	-	41.43	74.76	86.98
Material Storage & Handling Equipments	4.76	-	0.08	4.68	•	1.64	•	1.64	3.04	4.76
(d) Furniture and Fixtures	11.24	0.21	0.31	11.14	-	4.55	-	4.55	6:20	11.24
(e) Vehicles	59.99	27.00	13.06	73.93	-	16.68	1.63	15.05	58.88	59.99
(f) Office Equipment	2.44	5.38	0.35	7.47	-	2.01	-	2.01	5.46	2.44
(g) Others:										
- Electric Installations	17.06	4.47	0.21	21.32	-	8.12	•	8.12	13.20	17.06
- Air Conditioners	23.08	2.12	0.73	24.47	-	9.68	-	9.68	14.79	23.08
- Computer	3.21	5.42	0.18	8.45	-	2.07	-	5.07	3.38	3.21
TOTAL PROPERTY , PLANT AND EQUPMENT	1,789.43	111.72	15.46	1,885.69	•	191.85	1.63	190.22	1,695.47	1,789.43
CAPITAL WORK IN PROGRESS									25.84	18.80
· · · · · · · · · · · · · · · · · · ·					3] :

The Company has availed the deemed cost exemption in relation to property, plant and equipments on date of transition and hence the net block carrying amount has been considered as the gross block carrying amount on that date.

Refer note below for the gross block value and the accumulated depreciation as on 1st April, 2016 under the previous GAAP.

Description	Gross Block as at 1 April 2016	Accumulated Depreciation as at 1 April 2016	Net Block as at 1 April 2016
Property,Plant and Equipment			
(a) Land			
Leasehold	990.90	17.13	973.77
- Leasehold - (Perpetual Lease)	155.88	-	155.88
(b) Buildings			
Buliding on Leasehold Land	469.55	304.04	165.51
Office Premises	147.60	70.25	77.35
Guest House	131.87	27.68	104.19
(c) Plant and Equipment			
Plant and Machinery	611.61	510.64	100.97
Laboratory Equipments	266.17	176.19	89.98
Material Storage & Handling Equipments	44.07	39.31	4.76
(d) Furniture and Fixtures	87.21	75.97	11.24
(e) Vehicles	105.73	45.74	59.99
(f) Office Equipment	14.63	12.19	2.44
(g) Others:			
- Electric Installations	112.35	95.29	17.06
- Air Conditioners	131.87	108.79	23.08
- Computer	15.17	11.96	3.21
TOTAL PROPERTY PLANT AND EQUIPMENT	3,284.61	1,495.18	1,789.43
CAPITAL WORK IN PROGRESS	18.80		18.80

- 2.1 Office Premises includes value of shares of a co-operative society.
- 2.2 Some of the Motor Vehicles are held in the name of the Director of the Company.
- 2.3 From April 1, 2014, Depreciation on Tangible Fixed Assets is provided on pro-rata basis on the written down value method over the useful lives of assets as prescribed in Part C of Schedule II of the Companies Act, 2013. The Management of the Company estimates the useful lives and residual value for the following assets, based on independent technical evaluation, which is different from the useful lives and residual values as per Part C of Schedule II of the Companies Act, 2013, as under:

Category	Useful Life	Residual Value
Motor Car	5 years	25% of Cost

Notes on Financial Statements for the Financial year ended on March 31, 2018 (Contd...) NOTE NO. 3 INTANGIBLE ASSETS AS AT 31st MARCH, 2018

(₹ in Lakhs)

Intangible assets										
Intangible assets	Balance As at 01.04.2017	Additions/ Adjustments During the year 2017-18	During the	Balance As at 31.03.2018	Balance upto 01.04.2017	For the Year	Deductions During the year	Total upto 31.03.2018	As At 31.03.2018	As At 31.03.2017
Computer software	42.26	4.88	-	47.14	4.94	5.13	-	10.07	37.06	37.32
TOTAL INTANGIBLE	42.26	4.88	-	47.14	4.94	5.13	-	10.07	37.06	37.32

NOTE NO. 3 INTANGIBLE ASSETS AS AT 31st MARCH, 2017

(₹ in Lakhs)

Intangible assets										
Intangible assets	Balance As at 01.04.2016	Additions/ Adjustments During the year 2016-17	Deductions/ Adjustments During the year - 2016-17		Balance upto 01.04.2016	Year	Deductions During the year	Total upto 31.03.2017	As At 31.03.2017	As At 31.03.2016
Computer software	42.26	-	-	42.26	-	4.94	-	4.94	37.32	42.26
TOTAL INTANGIBLE	42.26	-	-	42.26	-	4.94		4.94	37.32	42.26

The Company has availed the deemed cost exemption in relation to intangible assets on date of transition and hence the net block carrying amount has been considered as the gross block carrying amount on that date.

Refer note below for the gross block value and the accumulated depreciation as on 1st April, 2016 under the previous GAAP.

Description	Gross Block as at 1 April 2016	Accumulated Depreciation as at 1 April 2016	Net Block as at 1 April 2016
Intangible Assets			
Computer software	57.89	15.63	42.26
TOTAL INTANGIIBLE ASSETS	57.89	15.63	42.26

NOTE 4: INVESTMENTS

	La	

Part	iculars	As at March 31, 2018	As at March 31, 2017	As at March 31, 2016
(a)	Investments in bonds (at Amortised Cost)	180.75	180.75	180.75
(b)	Investments in Mutual Funds (At Fair Value through Profit and Loss Account)	2,888.82	2,932.32	2,046.58
	Total	3,069.57	3,113.07	2,227.33

b. Details of Investments

Sr.	Name of the Body Corporate/	No	. of Shares / U	nits			(₹ in Lakhs)
No.	Mutual Fund	As at March 31, 2018	As at March 31, 2017	As at March 31, 2016	As at March 31, 2018	As at March 31, 2017	As at March 31, 2016
(i)	Investments in Bonds						
	(Quoted, Fully paid up) (At Amortised Cost)						
	Indian Railway Finance Corporation Ltd. 8.10% Tax Free 15 Years Bonds of ₹ 1000 each	4,350	4,350	4,350	43.50	43.50	43.50
	National Highway Authority of India 8.30% Tax Free 15 Years Bonds of ₹ 1000 each	2,472	2,472	2,472	24.72	24.72	24.72
	Power Finance Corporation Ltd. 8.30% Tax Free 15 Years Bonds of ₹ 1000 each	5,696	5,696	5,696	56.96	56.96	56.96
	Indian Railway Finance Corporation Ltd. 7.28% Tax Free 15 Years Bonds of ₹ 1000 each	4,530	4,530	4,530	45.30	45.30	45.30
	Power Finance Corporation Ltd. 7.35% Tax Free 15 Years Bonds of ₹ 1000 each	1,027	1,027	1,027	10.27	10.27	10.27
	Total				180.75	180.75	180.75
(ii)	Investments in Mutual Funds (see	Note 9)					
	(Unquoted Fully Paid-up) (At Fair V	alue through F	Profit and Loss	Account)			
	HDFC FMP 378D March 2014(1) Growth option Series-29-Direct of HDFC Mutual Fund		·	1,000,000	•	-	118.47
	HDFC FMP 370D April 2014(3) Series 31- Growth option - Direct of HDFC Mutual fund	-	-	2,000,000	-	-	235.97
	HDFC FMP 441D February 2014(1) Series 29- Growth option - Direct of HDFC Mutual fund	-	-	1,000,000	-	-	120.62
	HDFC FMP 453D February 2014(1) Series 29- Growth option - Direct of HDFC Mutual fund	-	-	1,000,000	-	-	120.76
	HDFC FMP 1135D March 2015(1) Growth option Series-33-Direct of HDFC Mutual Fund	-	1,000,000	1,000,000	-	119.45	109.17



Sr.	Name of the Body Corporate/	No	of Shares / U	nits			(₹ in Lakhs)
No.	Mutual Fund	As at March 31, 2018	As at March 31, 2017	As at March 31, 2016	As at March 31, 2018	As at March 31, 2017	As at March 31, 2016
	HDFC FMP 371D May 2014(1) Series 31- Growth option - Direct of HDFC Mutual fund	-	2,000,000	2,000,000	-	253.29	233.88
	HDFC FMP 1126D July 2015(1) Series 34- Growth option - Direct of HDFC Mutual fund	-	2,000,000	2,000,000	-	231.67	211.74
	HDFC FMP 1108D September 2015(1) Series 34- Growth option - Direct of HDFC Mutual fund	-	2,000,000	2,000,000	-	228.56	208.93
	HDFC FMP 1127D May 2016(1) Series 36- Growth option - Direct of HDFC Mutual fund	2,000,000	2,000,000	-	238.86	219.97	-
	HDFC FMP 1218D December 2016(1) Series 37- Growth option - Direct of HDFC Mutual fund	5,000,000	5,000,000	-	549.65	507.05	-
	HDFC FMP 1199D January 2017(1) Series 37- Growth option - Direct of HDFC Mutual fund	2,000,000	2,000,000	-	218.64	202.10	-
	HDFC Charity Fund for Cancer Cure- Arbitrage Plan- Regular 100% Dividend Donation Payout option -of HDFC Mutual fund	300,000	300,000	-	30.09	30.07	-
	HDFC FMP 1158D February 2018(1) Series 39- Growth option - Direct of HDFC Mutual fund	2,000,000	-	-	202.56	-	-
	HDFC Prudence Fund Dividend option of- Direct HDFC Mutual Fund	3,976,460	3,180,627	1,083,781	1,387.86	1,140.16	294.03
	HDFC Corporate Debt Opportunities Fund - Growth option of- Direct HDFC Mutual Fund	1,748,790	-	1,288,663	261.16	-	393.01
	Total				2,888.82	2,932.32	2,046.58
4.1	The current portion of Long Term Inv	estments is refl	ected under Cu	irrent Investme	nts (see Note 9	3).	

NOTE NO. 5: LOANS AND ADVANCES

(₹ in Lakhs)

Partic	culars		As at March 31, 2018	As at 31, 2017	As at March 31, 2016
Unse	cured, considered good				
(i)	Loans & Advances to Employees		-	1.80	6.10
(ii)	Loans & Advances to Others		-	22.90	30.50
		Total		24.70	36.60
NOTE	NO. 6 : OTHER FINANCIAL ASSETS				
Secur	rity Deposits		55.76	55.20	47.25
		Total	55.76	55.20	47.25
NOTE	NO. 7 : DEFERRED TAX ASSETS (NET)				
Defer	red Tax Asset		118.53	122.99	113.50
Defer	red Tax Liability		(4.05)	(1.31)	-
		Total	114.48	121.68	113.50
NOTE	NO. 8 : INVENTORIES				
(As C	ertified by the Management)				
(At lov	wer of Cost and Net Realisable Value)				
(a) Ra	aw materials		2,107.08	2,227.62	1,441.92
(b) W	ork-in-Progress		326.00	204.30	83.74
(c) Fi	nished Goods		746.93	540.89	835.24
(d) Lig	ght Diesel Oil		2.71	3.81	2.10
(e) Pa	acking Materials		7.68	5.44	5.98
		Total	3,190.40	2,982.06	2,368.98
NOTE	9: INVESTMENTS				
					(₹ in Lakhs)
Partic	culars		As at March 31, 2018	nt March , 2017	As at March 31, 2016
	tments in Mutual Funds air Value through Profit and Loss Accou	nt)			
(i)	Current Investments		2,934.89	3,281.88	2,200.54
		Total	2,934.89	3,281.88	2,200.54
(ii)	Current portion/maturity of Long-term Investigation	stments	621.61	644.07	-
		Total	3,556.50	3,925.95	2,200.54



Details of Current Investments

Sr. No.	Name of the Body Corporate / Mutual Fund	No.	of Shares / U	Jnits			(₹ in Lakhs)		
	Particulars	As at March 31, 2018	As at March 31, 2017	As at March 31, 2016	As at March 31, 2018	As at March 31, 2017	As at March 31, 2016		
(i)	Current Investments								
	Investments in Mutual Funds								
	(Unquoted Fully Paid-up) (At Fair Value through Profit and Loss Account)								
	HDFC Floating Rate Income Fund- Short Term Plan- Wholesale Option- Weekly Dividend Payout of HDFC Mutual Fund-		848,785	93,936	-	86.14	9.55		
	HDFC Floating Rate Income Fund- Short Term Plan- Wholesale Option- Growth of HDFC Mutual Fund-	5,320,266	·	6,869,669	1,609.04	-	1,789.12		
	HDFC Equity Savings Fund- Growth option Direct of HDFC Mutual Fund	1,390,209	-	-	502.06	-	-		
	HDFC Arbitrage Fund- Wholesale Plan- Normal Dividend- Direct Plan	-	1	3,786,983	-	-	401.87		
	HDFC Arbitrage Fund- Wholesale Plan- Montly Dividend- Direct Plan	7,827,702	30,444,296	-	823.79	3,195.74	1		
					2,934.89	3,281.88	2,200.54		
(ii)	Current portion/maturity of Long-term Investments								
	(Unquoted Fully Paid-up) (At Fair Value through Profit and Loss Account)								
	HDFC FMP 378D March 2014(1) Growth option Series-29-Direct of HDFC Mutual Fund	-	1,000,000	-	-	128.29	1		
	HDFC FMP 370D April 2014(3) Series 31- Growth option - Direct of HDFC Mutual fund	-	2,000,000	-		254.96	-		
	HDFC FMP 441D February 2014(1) Series 29- Growth option - Direct of HDFC Mutual fund		1,000,000	-	-	130.36	-		
	HDFC FMP 453D February 2014(1) Series 29- Growth option - Direct of HDFC Mutual fund	-	1,000,000	-	-	130.46	-		
	HDFC FMP 1135D March 2015(1) Series 33- Growth option - Direct of HDFC Mutual fund	1,000,000	-	-	128.13	-	-		
	HDFC FMP 1126D July 2015(1) Series 34- Growth option - Direct of HDFC Mutual fund	2,000,000	-	-	248.55	-	-		
	HDFC FMP 1108D September 2015(1) Series 34- Growth option - Direct of HDFC Mutual fund	2,000,000	-	-	244.93	-	-		
					621.61	644.07	-		
	Total				3,556.50	3,925.95	2,200.54		



Notes on Financial Statements for the Financial year ended on March 31, 2018 (Contd..) NOTE NO. 10: TRADE RECEIVABLE

(₹	in	La	kł	าร
11		Lu	1	ı

					(₹ in Lakhs)
Par	ticulars		As at March 31, 2018	 March 2017	As at March 31, 2016
	de Receivables outstanding for a period n Six Months (Unsecured)	l less			
(a)	Considered good		7,002.95	5,447.85	7,077.80
(b)	Considered doubtful		-	38.59	21.44
Les	s: Provision for Doubtful Debts		-	(38.59)	(21.44)
			7,002.95	5,447.85	7,077.80
	de Receivables outstanding for a period eeding Six Months (Unsecured)	ı			
(a)	Considered good		89.36	216.89	244.13
		Total	7,092.31	5,664.74	7,321.93
ПОТ	E NO.11 : CASH AND CASH EQUIVALE	NTS			
Bal	ances with banks		377.99	515.09	303.16
Cas	sh on hand		1.92	5.21	2.09
		Total	379.91	520.30	305.25
тои	E NO. 12 : OTHER BANK BALANCE				
(i)	In Fixed Deposits (under lien)				
	Within 3 months maturity		299.97	99.99	1,014.66
	With more than 3 months but upto 12 mo maturity	onths	99.99	-	-
			399.96	99.99	1,014.66
(ii)	In Unclaimed Dividend Accounts		20.44	18.76	18.44
		Total	420.40	118.75	1,033.10
ПОТ	E NO. 13 : LOANS AND ADVANCES				
(Un	secured, considered good)				
Loa	ns and Advances to Employees		16.96	14.08	15.93
Loa	ns and Advances to others		26.08	28.80	31.25
		Total	43.04	42.88	47.18

NOTE NO. 14: OTHER FINANCIAL ASSETS

(₹in	

Particulars	As at March 31, 2018	As at March 31, 2017	As at March 31, 2016
Interest Receivable	1.92	2.13	1.33
Interest accrued but not due on non current investments	6.70	6.70	6.10
Interest accrued but not due on fixed deposits	1.58	0.98	10.30
Export Incentives receivable	203.10	133.93	328.38
Total	213.30	143.74	346.11

NOTE NO. 15: OTHER CURRENT ASSETS

(₹ in Lakhs)

Particulars		As at March 31, 2018	 at March I, 2017	As at March 31, 2016
Prepaid Expenses		46.76	49.50	39.38
Other Advances recoverable		3.83	21.30	19.07
Balances with Customs and Excise Authorities		59.02	325.88	271.74
GST /VAT /Excise /Service Tax Receivables		412.08	1.27	1.27
	Total	521.69	397.95	331.46

NOTE NO. 16: EQUITY SHARE CAPITAL

(₹ in Lakhs)

		(< in Lakiis)
As at March 31, 2018	As at March 31, 2017	As at March 31, 2016
₹	₹	₹
5,100.00	5,100.00	5,100.00
1,252.80	1,252.80	1,252.80
1,252.80	1,252.80	1,252.80
1,252.80	1,252.80	1,252.80
	31, 2018 ₹ 5,100.00 1,252.80	31, 2018 31, 2017 ₹ ₹ 5,100.00 5,100.00 1,252.80 1,252.80 1,252.80 1,252.80

16.1 Reconciliation of number of Shares outstanding at the beginning and end of the year

Particulars	201	7-18	2016-2017		
	Number	(₹ in Lakhs)	Number	(₹ in Lakhs)	
Equity Shares :					
Shares outstanding at the beginning of	25,056,000	1,252.80	25,056,000	1,252.80	
the year					
Shares outstanding at the end of the	25,056,000	1,252.80	25,056,000	1,252.80	
year					

16.2 Shareholders holding more than 5% of the Share Capital

Name of Shareholder	As at March 31, 2018	As at March 31, 2017	As at March 31, 2016
Equity Shares :			
Bharti Bipin Shah	4,868,700	4,868,700	4,868,700
% Holding	19.43	19.43	19.43
Bipin Nemchand Shah (HUF)	2,123,550	2,123,550	2,123,550
% Holding	8.48	8.48	8.48
Lalitkumar Popatlal Shah	1,919,880	2,206,392	1,919,880
% Holding	7.66	8.81	7.66
Bipin Nemchand Shah	1,559,930	1,559,930	1,559,930
% Holding	6.23	6.23	6.23
Prafulla Lalitkumar Shah	1,368,000	1,483,500	1,368,000
% Holding	5.46	5.92	5.46

16.3	Particulars	2016-2017	2015-2016	2014-2015	2013-2014	2012-2013
	Number of Equity Shares					
	Fully paid-up by way of bonus shares	-	16,704,000	-	-	-

- 16.4 The company has only one class of Equity Shares having a par value of ₹ 5 per share. Each holder of equity share is entitled to one vote per share. The company declares and pays dividend in Indian rupees. The dividend proposed by the Board of Directors is subject to approval of the shareholders in the ensuing Annual General Meeting.
- 16.5 The shareholders of the Company had approved the sub-division of Equity Shares of the Company having nominal/face value of ₹ 10 each into Equity Shares having nominal/face value of ₹ 5 each at the Extraordinary General Meeting ("EGM") held on June 9, 2006.

Consequently, the Authorised, Issued and Paid-up Share Capital were divided from ₹ 10 per Equity share to ₹ 5 per Equity Share.

NOTE NO. 17: OTHER EQUITY

Par	ticulars	As at March 31, 2018	As at March 31, 2017	As at March 31, 2016
a.	Capital Reserves			
	Opening Balance	7.50	7.50	7.50
	Add: Addition during the year	-	-	-
	Closing Balance	7.50	7.50	7.50
b.	General Reserve			
	Opening Balance	8,493.08	7,743.08	7,078.28
	Add: Transfer from Statement of Profit and Loss in current year	500.00	750.00	1,500.00
	Less: Utilised for issue of fully paid-up bonus Equity Shares	-	-	835.20
	Closing Balance	8,993.08	8,493.08	7,743.08



Par	ticulars		As at March 31, 2018	As at March 31, 2017	As at March 31, 2016
c.	Retained Earnings				
	Opening balance		4,299.25	3,207.52	2,586.34
	Add: Net Profit/(Net Loss) for the	current year	1,651.24	2,005.06	2,711.09
	Add: Income tax adjustments of e	earlier years	3.93	(10.86)	13.23
	Less: Appropriations:				
	Final Dividend		(626.41)	(125.30)	-
	Tax on Final Dividend		(127.52)	(27.17)	-
	Interim Dividend		-	-	(501.12)
	Tax on Interim Dividend		-	-	(102.02)
	Transfer to General Reserve		(500.00)	(750.00)	(1,500.00)
	Closing Balance		4,700.49	4,299.25	3,207.52
d.	Other Comprehensive Income (
	Remesurement of the net defined	benefit plans			
	Opening Balance		2.47	-	-
	Movement during the year		5.18	2.47	
	Closing Balance		7.65	2.47	-
		Total	13,708.72	12,802.30	10,958.10
ПОЛ	E NO. 18 : PROVISIONS				
Pro	vision for employee benefits				
	Gratuity		54.51	46.47	43.60
	Leave Encashment		40.32	26.23	34.62
		Total	94.83	72.70	78.22
пол	E NO. 19 : BORROWINGS				
Sec	cured Loan From Banks				
Buy	vers Credit (In Foreign Currency) (se	ee Note No. 45)	244.38	-	210.77
		Total	244.38		210.77
NOT	E NO. 20 : TRADE PAYABLES				
Mic	ro, Small and Medium Enterprises ((see Note No.40)			
Tra	de Payables		5,198.38	4,218.30	5,232.38
		Total	5,198.38	4,218.30	5,232.38



NOTE NO. 21: OTHER FINANCIAL LIABILITIES

Particulars	As at March 31, 2018	As at March 31, 2017	(₹ in Lakhs) As at March 31, 2016
Interest accrued but not due on borrowings	1.88	-	-
Unpaid dividends (see Note below)	20.44	18.76	18.44
Other Payable	224.04	204.63	164.39
Total	246.36	223.39	182.83
21.1 There is no amount due and outstanding to be credited	ed to the Investor E	ducation & Protect	ion Fund.
NOTE NO. 22 : OTHER CURRENT LIABILITIES			
Duties & Taxes (including tds,gst,vat,excise,service tax etc)	22.60	72.90	79.64
Advance received from customers	13.22	101.23	103.25
Other Payable	8.39	7.22	4.19

NOTE NO. 23: PROVISIONS

(₹ in Lakhs)

187.08

181.35

44.21

				,
Particulars		As at March 31, 2018	 t March 2017	As at March 31, 2016
Provision for employee benefits				
Leave Encashment		4.75	4.05	13.74
Gratuity		14.90	9.38	8.83
	Total	19.65	13.43	22.57
NOTE NO. 24 : CURRENT TAX LI	IABILITIES (NET)			
Provision for Income Tax (Net of	Advance Tax)	109.92	105.38	104.97

Total

NOTE NO. 25: REVENUE FROM OPERATIONS

Particulars		ear ended ch 31, 2018	Year ended March 31, 2017
Sale of Products			
Bulk drugs and Chemicals		23,852.28	21,416.16
Other operating revenues		271.31	279.24
To	otal	24,123.59	21,695.40



Notes on Financial Statements for the Financial year ended on March 31, 2018 (Contd...) NOTE NO. 26: OTHER INCOME

				(₹ in Lakhs)
Pari	ticulars		Year ended	Year ended
Into	rest Income :		March 31, 2018	March 31, 2017
(i)	On Fixed deposits with Bank		24.00	53.10
(ii)	On Non Current Investments (tax-free)		14.36	14.36
(iii)	On Others		5.87	11.00
()				9.52
			44.23	76.98
Divi	dend Income from Investments in Mutual Funds		256.97	318.29
Net	gain on sale of investments:			
(i)	From Current Investments		31.19	10.04
(ii)	From Non Current Investments		352.01	
				37.44
			383.20	47.48
	k to Market Gain on Mutual Fund Investments (As	per Ind AS)	•	246.71
	it on sale of Property, Plant and Equipment		-	0.14
	eign Exchange Gain		-	48.24
	er non-operating income: cellaneous Income		15.99	20.81
	btful Debts Provision written back		38.59	20.61
	dry balances written back		30.59	-
Suli	dry balances written back			0.42
			54.58	21.23
		Total	738.98	759.07
NOT	E NO. 27 : COST OF MATERIAL CONSUMED			
	t of Raw Material Consumed		18,252.07	14,417.92
	king Material Consumed		106.72	107.42
Con	sumable Stores Consumed		13.50	11.36
		Total	18,372.29	14,536.70
NOT	E NO. 28 : PURCHASE OF STOCK IN TRADE			
Pur	chases			
	drugs and Chemicals		34.62	350.89
		Total	34.62	350.89
NOT	E NO. 29: CHANGES IN INVENTORIES OF FINI	SHED COODS AND I	WORK IN PROCE	=======================================
		SHED GOODS AND	WORK IN PROGR	iE33
-	ening Stock :			
	k-in-Progress		204.30	83.74
Finis	shed Goods		540.89	835.24
			745.19	918.98
Les	s : Closing Stock			3.5.50
	k-in-Progress		326.00	204.30
	-			



Finished Goods			746.93	
				540.89
			1,072.93	745.19
Net (Increase) / Decrease in Inventories			(327.74)	173.79
NOTE NO. 30 : EMPLOYEE BEBEFIT EXPESNES				
				(₹ in Lakhs)
Particulars			r ended	Year ended
		March	31, 2018	March 31, 2017
Salaries and wages			833.38	661.46
Contribution to provident and other funds			39.69	40.09
Staff welfare expenses			27.04	19.99
	Total		900.11	721.54
NOTE NO. 31 : FINANCE COST				
Interest expenses			4.05	3.54
Other borrowing costs			-	0.85
	Total		4.05	4.39
NOTE NO. 32 : OTHER EXPENSES				
Lahoratory Evnances			63.48	59.35
Laboratory Expenses Power and Fuel			409.20	306.90
Rent & Society Maintenance charges			34.15	33.45
Repairs and Maintenance to:			04.10	00.10
Machineries			185.12	116.68
Building			54.03	33.98
Others			56.41	86.94
Insurance Charges			31.38	28.08
Rates and Taxes			9.19	11.88
Processing & Micronising Charges			700.47	871.80
Foreign Exchange Loss			1.95	-
Testing Charges			2.50	5.17
Travelling & Conveyance Expenses			35.98	32.95
Shipment and Export Expenses			150.10	129.83
Freight and Forwarding			42.99	24.63
Motor Vehicle Expenses			44.19	40.83
Bank Charges			41.06	67.63
Postage, Telegram and Telephone Expenses			17.60	16.57
Brokerage and Commission			333.82	290.58
Membership Fees and Subscription			1.35	1.61
Sales Promotion Expenses			24.19	25.18
Professional Charges Donation			45.72 0.04	34.75 0.02
Miscellaneous Expenses			341.91	318.03
Loss on sale of Property, Plant and Equipment			-	4.93
Property, Plant and Equipment written off				4.24
Mark to Market loss on Mutual Fund Investments (As per Ind AS)			222.25	
Bad Debts Written Off			125.46	_
Provision for Doubtful Debts			-	17.15

Prior Period Expenditure	-	0.02
Corporate Social Responsibility ("CSR") Expenditure (see Note 46)	57.42	58.21
Auditor's Remuneration (see Note 43)	6.50	9.79
Total	3,038.46	2,631.08

NOTE NO. 33

First - time adoption of Ind AS

I. Transition to Ind AS

These are the company's first financial statements prepared in accordance with Ind AS.

The accounting policies set out in note 1(b) have been applied in preparing the financial statements for the year ended 31 March 2018, the comparative information presented in these financial statements for the year ended 31 March 2017 and in the presentation of an opening Ind AS balance sheet at 1 April 2016 (the Company's date of transition). In preparing its opening Ind AS balance sheet, the Company has adjusted the amount reported previously in financial statements prepared in accordance with the accounting standards notified under Companies (Accounting Standards) Rules, 2006 (as amended) and other relevant provisions of the Act (previous GAAP or Indian GAAP). An explanation of how the transition from previous GAAP to Ind AS has affected the company's financial position and financial performance is set out in the following tables and notes.

II. Exemptions from retrospective application

Ind AS 101 allows first-time adopters certain exemptions from the retrospective application of certain requirements under Ind AS. The Company has applied the following exemptions:

Deemed cost for Property, Plant and Equipment (PPE) and Intangible assets

Ind AS 101 permits a first time adopters to continue with the carrying value for all its property, plant and equipment and intangible assets as recognised in the financial statements as at the date of transition to Ind AS, measured as per the previous GAAP and use that as its deemed cost as at the date of transition.

Accordingly, the company has elected to measure all of its PPE and intangible asset at their previous GAAP carrying values.

The remaining voluntary exemptions as per Ind AS 101 - First time adoption either do not apply or are not relevant to the Company.

III. Exceptions from full retrospective application:

a) Estimates

Upon an assessment of the estimates made under Indian GAAP, the Company has concluded that there was no necessity to revise such estimates under Ind AS, except where estimates were required by Ind AS and not required by Indian GAAP.

The company made estimate for following items in accrodance with Ind AS at the date of transition as these were not required under previous GAAP:

Investment in Mutual Fund instruments carried at FVTPL.

b) Classification and measurement of financial assets

The Company has classified and measured the financial assets on the basis of facts and circumstances that exist at the date of transition to Ind AS.

The remaining mandatory exceptions either do not apply or are not relevant to the Company.

IV. Reconciliations under Ind AS 101

(a) Reconciliation of Equity as at 31st March 2017

Particulars	Notes to first-time adoption	I GAAP*	Effects of transition to Ind AS	Ind AS
ASSETS				
Non current assets:				
Property, Plant and Equipment		1,695.47	-	1,695.47
Capital work-in-progress		25.84	-	25.84
Intangible assets		37.32	-	37.32
Financial Assets:				
i. Investments	1	2,875.59	237.48	3,113.07
ii. Loans and Advances		24.70	-	24.70
iii. Other financial assets		55.20	-	55.20
Deferred tax assets		122.99	(1.31)	121.68
Total non current assets		4,837.11	236.17	5,073.28
Current assets:				
Inventories		2,982.06	-	2,982.06
Financial Assets:				
i. Investments	1	3,781.79	144.16	3,925.95
ii. Trade receivables		5,664.74	-	5,664.74
iii. Cash and cash equivalents		520.30	-	520.30
iv. Other Bank balances		118.75	-	118.75
v. Loans		42.88	-	42.88
vi. Other financial assets		143.74	-	143.74
Other current assets		397.95	-	397.95
Total current assets		13,652.21	144.16	13,796.37
Total assets		18,489.32	380.33	18,869.65
EQUITY AND LIABILITIES				
Equity:				

(₹ in Lakhs)

Particulars	Notes to first-time adoption	I GAAP*	Effects of transition to Ind AS	Ind AS
Equity Share Capital		1,252.80	-	1,252.80
Other Equity		12,421.97	380.33	12,802.30
Total equity		13,674.77	380.33	14,055.10
LIABILITIES				
Non-current Liabilities				
Provisions		72.70	-	72.70
Total Non current liabilities		72.70	-	72.70
Current Liabilities:				
Financial liabilities				
i. Borrowings		-	-	-
ii. Trade payables		4,218.30	-	4,218.30
iii. Other financial liabilities		223.39	-	223.39
Other current liabilities		181.35	-	181.35
Provisions		13.43	-	13.43
Current Tax Liabilities(Net)		105.38	-	105.38
Total current liabilities		4,741.85	-	4,741.85
Total liabilities		4,814.55	-	4,814.55
Total equity and liabilities		18,489.32	380.33	18,869.65

^{*} The Indian GAAP figures have been reclassified to confirm to Ind AS presentation requirements for the purpose of this note

(b) Reconciliation of Equity as at 1st April 2016

Particulars	Notes to first-time adoption	I GAAP*	Effects of transition to Ind AS	Ind AS
ASSETS				
Non current assets				
Property, Plant and Equipment		1,789.43	-	1,789.43
Capital work-in-progress		18.80	-	18.80
Other Intangible assets		42.26	-	42.26
Financial Assets:				
i. Investments	1	2,102.67	124.66	2,227.33
ii Loans and Advances		36.60	-	36.60

Particulars	Notes to first-time adoption	I GAAP*	Effects of transition to Ind AS	Ind AS
iii. Other financial assets		47.25	-	47.25
Deferred tax assets		113.50	-	113.50
Total non current assets		4,150.51	124.66	4,275.17
Current assets				
Inventories		2,368.98	-	2,368.98
Financial Assets				
i. Investments	1	2,194.53	6.01	2,200.54
ii. Trade receivables		7,321.93	-	7,321.93
iii. Cash and cash equivalents		305.25	-	305.25
iv. Other Bank balances		1,033.10	-	1,033.10
v. Loans and Advances		47.18	-	47.18
vi. Other financial assets		346.11	-	346.11
Other current assets		331.46	-	331.46
Total current assets		13,948.54	6.01	13,954.55
Total assets		18,099.05	130.67	18,229.72
EQUITY AND LIABILITIES				
Equity				
Equity Share Capital		1,252.80	-	1,252.80
Other Equity		10,674.99	283.12	10,958.10
Total equity		11,927.79	283.12	12,210.90
LIABILITIES				
Non-current Liabilities				
Provisions		78.22	-	78.22
Total non current liabilities		78.22	-	78.22
Current Liabilities				
Financial liabilities				
i. Borrowings		210.77	-	210.77
ii. Trade payables		5,232.38	-	5,232.38
iii. Other financial liabilities		182.83	-	182.83
Other current liabilities		187.08	-	187.08
Provisions	2	175.02	(152.45)	22.57
Current Tax Liabilities(Net)		104.97	-	104.97
Total current liabilities		6,093.05	(152.45)	5,940.60

(₹ in Lakhs)

Particulars		Notes to first-time adoption	I GAAP*	Effects of transition to Ind AS	Ind AS
	Total liabilities		6,171.27	(152.45)	6,018.82
То	tal equity and liabilities		18,099.05	130.67	18,229.72

^{*} The Indian GAAP figures have been reclassified to confirm to Ind AS presentation requirements for the purpose of this note

(c) Reconciliation of profit or loss for the year ended 31st March 2017

Part	iculars	Notes to first-time adoption	I GAAP*	Effects of transition to Ind AS	Ind AS
1	Revenue from operations		21,695.40	-	21,695.40
II	Other income	1	508.09	250.98	759.07
Ш	Total Income (I + II)		22,203.49	250.98	22,454.47
IV	Expenses				
	Cost of material consumed		14,536.70	-	14,536.70
	Purchase of stock in trade		350.89	-	350.89
	Changes in inventories of finished goods and work in progress		173.79	-	173.79
	Employee Benefits Expenses	3	717.77	3.77	721.54
	Finance costs		4.39	-	4.39
	Depreciation and amortisation expense		196.79	-	196.79
	Excise Duty		1,080.69	-	1,080.69
	Other expenses		2,631.08	-	2,631.08
	Total Expenses (IV)		19,692.10	3.77	19,695.87
V	Profit before tax (III-IV)		2,511.39	247.21	2,758.60
VI	Income Tax expense				
	Current tax		731.00	-	731.00
	Deferred tax		(9.49)	-	(9.49)
	Income tax of earlier financial years		32.03	-	32.03
	Total tax expense		753.54	•	753.54
VII	Profit after tax (V-VI)		1,757.85	247.21	2,005.06
VIII	Other Comprehensive Income/ (loss)			-	
А	(i) Items that will not be reclassified to profit or loss				
	 Remeasurement of defined benefit obligations 	3	-	3.78	3.78
	- Income tax on above		-	(1.31)	(1.31)
	(ii) Items that will be reclassified to profit or loss		-	-	

(₹ in Lakhs)

Part	iculars	Notes to first-time adoption	I GAAP*	Effects of transition to Ind AS	Ind AS
	Other Comprehensive Income/ (loss)		-	2.47	2.47
IX	Total Comprehensive Income/(loss) (VII+VIII) (Comprising Profit and Other Comprehensive Income for the period)		1,757.85	249.68	2,007.53

^{*} The Indian GAAP figures have been reclassified to confirm to Ind AS presentation requirements for the purpose of this note

(d) Reconciliation of Total Equity as at 31st March 2017 and 1st April 2016

(₹ in Lakhs)

Particulars	Footnote ref.	•	As on arch 2017	As on 1 April 2016
Net worth under IGAAP			13,674.77	11,927.79
Summary of Ind AS adjustments				
Fair valuation of investments in mutual funds	1		377.86	130.66
Proposed dividend on equity shares and tax thereon reversed to retained earnings	2		-	152.45
Remeasurement of defined benefit obligations	3		3.78	-
Deferred tax on above adjustments	3		(1.31)	-
Total Ind AS adjustments			380.33	283.11
Net worth under Ind AS			14,055.10	12,210.90

(e) Reconciliation of Comprehensive income for the year ended on 31st March 2017

(₹ in Lakhs)

Particulars	Footnote ref.	As on 31 March 2017
Comprehensive income under IGAAP		1,757.85
Summary of Ind AS adjustments		
Fair valuation of investments in mutual funds	1	250.99
Deferred tax on above adjustments	3	(1.31)
Total Ind AS adjustments		249.68
Comprehensive income under Ind AS		2,007.53

(f) Reconciliation of statement of Cash Flow;

There are no material adjustments to the statement of cash flow as reported under previous GAAP.

(q) Notes to the reconciliation:

1 Fair valuation of investments in mutual funds

Under previous GAAP, invesments in mutual funds were classified as long term investments or current investments based on the intended holding period and realisability. Current investments were measured at lower of cost or market price as of each reporting date while long term investments were measured at cost reduced for dimunition. Under Ind AS, these invesments are required to be measured at fair value. The resulting fair value changes of these investments have

been recognised in retained earnings as at the date of transition and subsequently in the profit or loss for the year ended 31 March 2017.

2 Proposed dividend

Under Indian GAAP, proposed dividends are recognised as a liability in the period to which they relate, irrespective of when they are declared. Under Ind-AS, a proposed dividend is recognised as a liability in the period in which it is declared by the company (usually when approved by shareholders in a general meeting) or paid. In the case of the Company, the declaration of dividend occurs after transition date. Therefore, the liability recorded for this dividend has been derecognised against retained earnings.

3 Remeasurement of post employment benefit obligation

Under Ind AS,remeasurements i.e. acturial gains and losses and the return on plan assets, excluding amounts included in the net interest expense on the net defined benefit liability are recognised in other comprehensive income (net of deferred tax) instead of profit and loss under the previous GAAP.

NOTE NO.34

i) Tax Reconciliation

(a) The Income tax expense consists of the following:

(₹ in Lakhs)

Particulars		Year ended 31st March, 2018	Year ended 31st March, 2017
Current income tax		686.00	731.00
Deferred tax expense		4.47	(9.49)
	Tax expense for the year	690.47	721.51

(b) Amounts recognised in other comprehensive income

(₹ in Lakhs)

Particulars	Year ended 31st March, 2018	Year ended 31st March, 2017
Items that will not be reclassified to profit or lo	ess	
Remeasurement of post employment benefit obligations		
Before tax	7.91	3.78
Tax (expense) benefit	(2.73)	(1.31)
Net of tax	5.18	2.47

The reconciliation of estimated income tax expenses at statutory income tax rate to income tax expense reported in statement of Profit and loss is as follows:

Particulars	Year ended 31st March, 2018	Year ended 31st March, 2017
Profit before tax	2,341.71	2,758.60
Indian statutory income tax rate	34.608%	34.608%
Expected income tax expenses	810.42	954.69

Tax effect of adjustments to reconcile expected income tax expense to reported income tax expenses:-

Income exempt from income taxes	(194.19)	(109.85)
Additional allowances/deductions	(33.42)	(65.12)
Effect of non-deductible expenses / non taxable Income (Net) for the purpose of Income Tax	89.79	(58.21)
Impact of differencial tax rate	17.87	
Total Income Tax expenses	690.47	721.51
Effective Tax Rate	29.486%	26.155%

ii) Deferred Tax Disclosure

(a) Movement in deferred tax balances

(₹ in Lakhs)

Particulars		Net balance as at 1 st April, 2017	Recognised in profit or loss	ognised 1 OCI	Net Deferred tax asset / liability as at 31st March, 2018
Deferred tax asse	t/ (liabilites)				
Property, Plant and	d Equipment	65.62	(7.39)	-	58.23
Employee benefits	5	43.41	1.12	(2.73)	41.80
Other items		12.65	1.80		14.45
Tax assets	s/ (liabilities)	121.68	(4.47)	(2.74)	114.48

(b) Movement in deferred tax balances

(₹ in Lakhs)

Particulars	Net balance as at 1st April, 2016	Recognised in profit or loss	Recognised in OCI	Net Deferred tax asset / liability as at 31st March, 2017
Deferred tax asset/ (liabilities)				
Property, Plant and Equipment	54.36	11.26	-	65.62
Employee benefits	46.49	(1.77)	(1.31)	43.41
Other items	12.65	-	-	12.65
Tax assets/ (liabilities)	113.50	9.49	(1.31)	121.68

The company offsets tax assets and liabilities if and only if it has a legally enforceable right to set off current tax assets and current tax liabilities and the deferred tax assets and deferred tax liabilities relate to income taxes levied by the same tax authority.

Significant management judgement is required in determining provision for income tax, deferred income tax assets and liabilities and recoverability of deferred income tax assets. The recoverability of deferred income tax assets is based on estimates of taxable income in which the relevant entity operates and the period over which deferred income tax assets will be recovered.

NOTE NO.35

Financial instruments - Fair values and risk management

A. Accounting classification and fair values

The following table shows the carrying amounts and fair values of financial assets and financial liabilities, including their levels in the fair value hierarchy. It does not include fair value information for financial assets and financial liabilities not measured at fair value if the carrying amount is a reasonable approximation of fair value.

			As at 31st March 2018	larch 2018			(₹ in Lakhs)
		Carrying amount	unt		Fair value	alue	
Financial assets	Fair value through	Amotised Cost	Total	Level 1	Level 2	Level 3	Total
	profit and loss						
Cash and cash equivalents (Including other bank balances)		800.31	31 800.31	•	•		•
Mutual Fund	6,445.31	-	- 6,445.31	•	6,445.31	•	6,445.31
Loans		- 43.04	43.04	•	•	•	•
Trade and other receivables		- 7,092.31	7,092.31	•	•	•	•
Other financial assets		- 213.30	30 213.30	•	•	•	•
Bonds		- 180.75	75 180.75	•	•	•	•
Security deposit		- 55.76	6 55.76	•	•	•	•
TOTAL	6,445.31	8,385.47	14,830.78	'	6,445.31		6,445.31
Financial liabilities							
Other financial liabilities		246.36	36 246.36	•	•	•	•
Short term borrowings		- 244.38	38 244.38	•	•	•	•
Trade and other payables		- 5,198.38	5,198.38	•	•	•	•
TOTAL		5,689.12	5,689.12				

Notes on Financial Statements for the Financial year ended on March 31, 2018 (Contd...)

			As at 31s⁴ March 2017	arch 2017			(₹ in Lakhs)
		Carrying amount			Fair value	alue	
Financial assets	Fair value through	Amotised Cost	Total	Level 1	Level 2	Level 3	Total
	profit and loss						
Cash and cash equivalents (Including other bank balances)	1	639.05	639.05	1	1	1	1
Mutual Fund	6,858.27	ı	6,858.27	ı	6,858.27	ı	6,858.27
Loans		67.58	67.58	1	ı	ı	
Trade and other receivables	•	5,664.74	5,664.74	1	•	1	
Other financial assets	•	143.74	143.74	1	1	1	1
Bonds	-	180.75	180.75	1	ı	ı	ı
Security deposit	1 0 0 0	25.20	55.20		' C		' I
	6,858.27	6,751.05	13,609.32		6,858.27		6,858.27
Other financial liabilities	1	223 39	223 39		' '		
Short term borrowings	,)	1	1	1	1
Trade and other payables	'	4,218.30	4,218.30	1	1	1	1
TOTAL	•	4,441.69	4,441.69	'	•		
			As at 1st April 2016	pril 2016			(₹ in Lakhs)
		Carrying amount			Fair value		
	Fair value	Amotised	Total	Level 1	Level 2	Level 3	Total
Financial assets	through	Cost					
	profit and loss						
Cash and cash equivalents (Including		1,338.35	1,338.35	1	1	1	1
other bank balances) Mutual Fund	4.247.12		4,247.12	'	4,247.12	1	4,247.12
Loans		83.78	83.78	1		•	
Trade and other receivables		7,321.93	7,321.93	1	•	1	1
Other financial assets		346.11	346.11	1	1	1	
Bonds		180.75	180.75	1	•	1	1
Security deposit		47.25	47.25				
TOTAL	4,247.12	9,318.17	13,565.29	•	4,247.12	•	4,247.12
Financial liabilities Other financial liabilities		182 83	182 83	,	1	ı	1
Short term borrowings		210.77	210.77	1	1	1	1
les		5,232.38	5,232.38				'
TOTAL	•	5,625.98	5,625.98	•	•	•	

Fair values for financial instruments carried at amortised cost approximates the carrying amount, accordingly the fair values of such financial assets and financial liabilities have not been disclosed separately.

B. Measurement of fair values

Ind AS 107, 'Financial Instrument - Disclosure' requires classification of the valuation method of financial instruments measured at fair value in the Balance Sheet, using a three level fair-value-hierarchy (which reflects the significance of inputs used in the measurements). The hierarchy gives the highest priority to un-adjusted quoted prices in active markets for identical assets or liabilities (Level 1 measurements) and lowest priority to un-observable inputs (Level 3 measurements). Fair value of derivative financial assets and liabilities are estimated by discounting expected future contractual cash flows using prevailing market interest rate curves. The three levels of the fair-value-hierarchy under Ind AS 107 are described below:

Level 1: Level 1 Heirarchy includes financial instruments measured using quoted prices.

Level 2: The fair value of financial instruments that are not traded in an active market are determined using valuation techniques which maximise the use of observable market data and rely as little as possible on entity specific estimates. If all significant inputs required to fair value an instrument are observable, the instrument is included in level 2.

Level 3: If one or more of the significant inputs are not based on observable market data, the instrument is included in level 3. e.g. unlisted equity securities.

Transfers between Levels

There have been no transfers between Levels during the reporting periods

The following tables show the valuation techniques used in measuring Level 2 and Level 3 fair values, as well as the significant unobservable inputs used.

Financial instruments measured at fair value

Туре	Valuation techniq	ue Significant unobservable inputs	signi	ter-relationship between ficant unobservable inputs d fair value measurement
Level 2:				
Mutual Fund	Net Asset Value	Not applicable		Not applicable

There are no transfers betweeen the levels

C. Financial risk management

The Company has exposure to the following risks arising from financial instruments:

- Credit risk;
- Liquidity risk; and
- Market risk

i. Risk management framework

The Company's board of directors has overall responsibility for the establishment and oversight of the Company risk management framework. The board of directors is responsible for developing and monitoring the Company risk management policies.

The Company's risk management policies are established to identify and analyse the risks faced by the Company, to set appropriate risk limits and controls and to monitor risks and adherence to limits. Risk management policies and systems are reviewed regularly to reflect changes in market conditions and the Company's activities. The Company, through its training and management standards and procedures, aims to maintain a disciplined and constructive control environment in which all employees understand their roles and obligations.

The audit committee oversees how management monitors compliance with the company's risk management policies and procedures, and reviews the adequacy of the risk management framework in relation to the risks faced by the Company. The audit committee is assisted in its oversight role by internal audit. Internal audit undertakes both regular and adhoc reviews of risk management controls and procedures, the results of which are reported to the audit committee.

ii. Credit risk

Credit risk is the risk of financial loss to the Company if a customer or counterparty to a financial instrument fails to meet its contractual obligations, and arises principally from the Company's receivables from customers and investments in debt securities, cash and cash equivalents, mutual funds, bonds etc.

The carrying amount of financial assets represents the maximum credit exposure.

Trade and other receivables

Around 45% of the sales are export sales. For major part of the sales, customer credit risk is managed by requiring domestic and export customers to pay advances before transfer of ownership, therefore substantially eliminating the Company's credit risk in this respect.

Based on prior experience and an assessment of the current economic environment, management believes that no provision is required for credit risk wherever credit is extended to customers.

Impairment

The ageing of trade and other receivables that were not impaired was as follows:

(₹ in Lakhs)

			(till Lakino)
Particulars	As at 31st March, 2018	As at 31st March, 2017	As at 1st April, 2016
Neither past due nor impaired	6,293.63	5,074.26	5,904.86
Past due but not impaired			
Past due 1-90 days	709.31	331.52	1,114.94
Past due 91-180 days	50.35	80.66	79.44
Past due 181-270 days	-	83.11	-
Past due 271–365 days	39.02	9.73	-
Past due more than 365 days	-	85.46	222.69
	7,092.31	5,664.74	7,321.93

Management believes that the unimpaired amounts that are past due by more than 6 months are still collectible in full, based on historical payment behaviour.

Provision for doubtful debts movement

	(₹ in Lakhs)
Particulars	
Balance as at April 1, 2016	21.44
Impairment loss recognised	17.15
Amounts written off	<u>-</u>
Balance as at March 31, 2017	38.59
Impairment loss recognised	86.87
Amounts written off	125.46
Balance as at March 31, 2018	

Concentration of credit risk

At 31st March 2018, the carrying amount of the Company's most significant customer is ₹ 2,574 lakhs (31st March, 2017 : ₹ 2,489 lakhs; 1st April, 2016 : ₹ 2,665 lakhs)

Loan to others

The credit worthiness of the counter party is evaluated by the management on an ongoing basis and is considered to be good. The Company did not have any amounts that were past due but not impaired. The Company has no collateral in respect of these loans.

Investment in mutual funds and bonds

The investment in mutual funds, Government bonds are entered into with credit worthy fund houses, Government of India and financial institution respectively. The credit worthiness of these counter parties are evaluated by the management on an ongoing basis and is considered to be good. The Company does not expect any losses from non-performance by these counter-parties.

Cash and cash equivalents

Credit risk from balances with banks is managed by the Company's treasury department in accordance with the company's policy. Investment of surplus funds are made in mainly in mutual funds with good returns and within approved credit ratings.

Other than trade and other receivables, the Company has no other financial assets that are past due but not impaired.

iii. Liquidity risk

Liquidity risk is the risk that the Company will not be able to meet its financial obligations as they become due. The Company manages its liquidity risk by ensuring, as far as possible, that it will always have sufficient liquidity to meet its liabilities when due, under both normal and stressed conditions, without incurring unacceptable losses or risk to the Company's reputation. The Company has obtained fund and non-fund based working capital lines from two banks. The Company also constantly monitors funding options available in the debt and capital markets with a view to maintaining financial flexibility.

As at 31st March, 2018, the Company had working capital of ₹ 9554.66 lakhs, including cash and cash equivalents of ₹ 379.91 lakhs and highly marketable current investments of ₹ 3556.50 lakhs. As at 31st March, 2017, the Company had working capital of ₹ 9054.52 lakhs, including cash and cash equivalents of ₹ 520.30 lakhs and highly marketable current investments of ₹ 3925.95 lakhs. As at 1st April, 2016 the Company had working capital of ₹ 8013.95 lakhs, including cash and cash equivalents of ₹ 305.25 lakhs and highly marketable current investments of ₹ 2200.54 lakhs.

Exposure to liquidity risk

The table below analyses the Company's financial liabilities into relevant maturity groupings based on their contractual maturities:

			Contractual cash flows				
As at 31st March 2018	Carrying amount	Total	1 year or less	1-2 years	2-5 years	More than 5 years	
Non-derivative financial liabilities							
Current							
Secured borrowings	244.38	244.38	244.38	-	-	-	
Trade and other payables	5,198.38	5,198.38	5,198.38		-		
Other financial liabilities	224.03	224.03	224.03		-		
Unpaid Dividend	20.44	20.44	20.44	•	-	•	
Interest accrued but not due	1.88	1.88	1.88	-	-	-	

(₹ in Lakhs)

			Contractual cash flows				
As at 31st March 2017	Carrying amount	Total	1 year or less	1-2 years	2-5 years	More than 5 years	
Non-derivative financial liabilities							
Current							
Secured borrowings	-	-	-	-	-	-	
Trade and other payables	4,218.30	4,218.30	4,218.30	-	-	-	
Other financial liabilities	204.64	204.64	204.64	-	-	-	
Unpaid Dividend	18.76	18.76	18.76	-	-	-	

(₹ in Lakhs)

		Contractual cash flows				
As at 31st March 2016	Carrying amount	Total	1 year or less	1-2 years	2-5 years	More than 5 years
Non-derivative financial liabilities						
Current						
Secured borrowings	210.77	210.77	210.77	-	-	-
Trade and other payables	5,232.38	5,232.38	5,232.38	-	-	-
Other financial liabilities	164.40	164.40	164.40	-	-	-
Unpaid Dividend	18.44	18.44	18.44	-	-	-

iv. Market risk

Market risk is the risk of loss of future earnings, fair values or future cash flows that may result from adverse changes in market rates and prices (such as interest rates, foreign currency exchange rates) or in the price of market risk-sensitive instruments as a result of such adverse changes in market rates and prices. Market risk is attributable to all market risk-sensitive financial instruments, all foreign currency receivables and payables and all short term and long-term debt. The Company is exposed to market risk primarily related to foreign exchange rate risk, interest rate risk and the market value of its investments. Thus, the Company's exposure to market risk is a function of investing and borrowing activities and revenue generating and operating activities in foreign currencies.

a) Currency risk

The company is exposed to currency risk to the extent that there is a mismatch between the currencies in which sales, purchase, other expenses and borrowings are denominated and the functional currency of the company. The functional currency of the company is Indian Rupees (INR). The currencies in which these transactions are primarily denominated is USD.

Exposure to currency risk

The summary quantitative data about the Company's exposure to currency risk as reported to the management of the Company is as follows:

(₹ in Lakhs)

Particulars	As 31st Mar			ch, 2017 As at 1st April, 2016		
	EUR	USD	EUR	USD	EUR	USD
Financial assets (A)						
Trade receivables	-	3,671.98	-	2,408.67	240.95	2,649.18
		3,671.98		2,408.67	240.95	2,649.18
Financial liabilities(B)						
Secured Loans	-	244.38			-	210.77
Trade payables	-	3,858.14	3.83	3,402.17	0.38	3,822.43
	-	4,102.52	3.83	3,402.17	0.38	4,033.19
Net statement of financial position exposure (A-B)	-	(430.54)	(3.83)	(993.50)	240.58	(1,384.01)

Sensitivity analysis

The strenghtening / weakening of the respective foreign currencies with respect to functional currency of Company would result in increase or decrease in profit or loss and equity as shown in table below. This analysis assumes that all other variables, in particular interest rates, remain constant. The following analysis has been worked out based on the exposures as of the date of statements of financial position.

(₹ in Lakhs)

Particulars		Profit / (loss)						
	Strengthening / Weakening %	Strengthening	Weakening					
As at 31st March, 2018								
EUR	2%	-	-					
USD	3%	(12.92)	12.92					

(₹ in Lakhs)

Particulars		Profit / (loss)	
	Strengthening / Weakening %	Strengthening	Weakening
As at 31st March, 2017			
EUR	2%	(0.08)	0.08
USD	3%	(29.81)	29.81

(Note: The impact is indicated on the profit/loss before tax basis)

b) Interest rate risk

Interest rate risk is the risk that the fair value or future cash flows of a financial instrument will fluctuate because of changes in interest rates.

For details of the Company's short-term loans and borrowings, including interest rate profiles, refer to Note of these financial statements.

(₹ in Lakhs)

Particulars	As at 31st March, 2018	As at 31st March, 2017	As at 1st April, 2016
Fixed-rate instruments			
Financial assets	580.71	280.74	1,195.41
Financial liabilities	(244.38)	-	(210.77)
	336.33	280.74	984.64

Interest rate sensitivity - fixed rate instruments

The company's fixed rate borrowings are carried at amortised cost. They are therefore not subject to interest rate risk as defined in IND AS 107, since neither the carrying amount nor the future cash flow will fluctuate because of a change in market interest rates.

NOTE NO. 36

Capital Management

The Company's policy is to maintain a strong capital base so as to maintain investor, creditor and market confidence and to sustain future development of the business. Management monitors the return on capital as well as the level of dividends to ordinary shareholders.

The Company monitors capital using a ratio of 'net debt' to 'equity'. For this purpose, net debt is defined as total debt, comprising loans and borrowings less cash and cash equivalents and current investments.

The Company's net debt to equity ratio as at 31st March 2018, 31st March 2017 and 1st April 2016 was as follows.

(₹ in Lakhs)

Particulars		As at 31st March, 2018		s at ch, 2017	As at 1st April, 2016
Current Borrowings		244.38		-	210.77
Gross Debt		244.38		-	210.77
Less - Cash and Cash Equivalents		379.91		520.30	305.25
Less - Current Investments		3,556.50		3,925.95	2,200.54
	Net debt	(3,692.03)	(4	1,446.25)	(2,295.02)
	Total equity	14,961.52	1	4,055.10	12,210.90
Net debt to Equity ratio*					

^{*}Since Net debt to Equity ratio result is negative, the same is shown as nil.

NOTE NO. 37

Earning Per Share (EPS):

Basic EPS and Diluted EPS amounts are calculated by dividing the profit for the year attributable to equity holders of the company by the weighted average number of Equity shares outstanding during the year.

Particulars	Year ended 31st March, 2018	Year ended 31st March, 2017
Profit attributable to equity holders (₹ in Lakhs)	1,651.24	2,005.06
Weighted average number of shares oustanding during the year	25,056,000	25,056,000
Nominal Value of Equity Shares (in ₹)	5	5
Earning Per Share Basic and Diluted (in ₹)	6.59	8.00

Related Party Disclosures *

(Where transactions have taken place)

I	Rela	ted Party Relationships			
	a)	Key Management Personnel (KMP)	Bipin N. Shah (Managing Director), Ritesh B. Shah (Chief Executive officer), Vivek B. Shah (Chief Executive Officer. R&D), Darshan D. Rampariya (Chief Financial Officer) and Ahswini Ambrale (Company Secretary).		
	b) Relatives of KMP :		Bharat N. Shah, Bipin N. Shah (HUF)		
	c)	Other Related Parties -(Enterprises- KMP having significant influence/ owned by major shareholders)	S. Kant Pharma Pvt. Ltd (proprietor of Eskay Fine Chemicals), S Kant Healthcare Ltd, S.K. Age Exports, Bharti & Co., Sevantilal Kantilal & Co., Sevantilal Kantilal Pvt. Ltd., Sevak Pharma Pvt. Ltd., S.K. Pharma (Jogeshwari), S.K. Brothers, S.K. Distributors, Eskay Speciality Chemicals, Sevantilal Kantilal Trust, S.K. Logistics, Eskay Iodine Pvt. Ltd., S.Kant Chemicals Pvt. Ltd. and Ital Pharmachem Pvt. Ltd.		

II	Related Party Transactions *							(₹ in Lakhs)
		As	As at 31st March 2018			А	s at 31st Ma	rch 2017
	Transactions	KMP		atives KMP	Entities under direct or indirect control or substantial influence	KMP	Relatives of KMP	Entities under direct or indirect control or substantial influence
	Income							
	Sale of Goods/ Materials	-		-	969.55	-	-	1,216.00
	Processing Charges Received	-		-	-	-	-	5.65
	Testing Charges Received	-		-	0.10	_	-	-
	Service charges received	-		-	1.03	-	-	0.51
	Expenses							
	Commission Paid			-	33.47	-	-	33.88
	Purchases of Raw Material/ Trading Purchase	-			11.59	-	-	22.00
	Purchases of Duty free Scrips	-		-	20.43	-	-	20.71
	Reimbursement (receipt) of Exhibition Expenses	-		-	14.05	-	-	9.49
	Reimbursement (Payment) of Society Maint. Charges	-		-	1.41	-	-	-
	Managing Director's Remuneration	59.76		-	-	-	-	56.25
	Director's Sitting Fees	-		-	-	-	0.90	-
	Salary Paid	71.38		-		71.21	-	-
	CSR Expenditure				35.90	-	-	38.16

Particulars			(₹ in Lakhs)
Outstanding Balances	As at 31st March, 2018	As at 31st March, 2017	As at 1st April, 2016
Assets			
Trade Receivables			
(i) KMP	-	-	-
(ii) Relatives of KMP	-	-	-
(iii) Entities under direct or indirect control or substantial influence	327.05	440.50	167.28
Short Term Loans & Advances			
(i) KMP	-	1.70	1.70
(ii) Relatives of KMP	-	-	-
(iii) Entities under direct or indirect control or substantial influence	-	-	-
Liabilities			
Remuneration payable to KMP	27.54	28.90	41.32
Short Term Provisions for KMP	23.47	25.02	38.18
Trade Payables for Entities under direct or indirect control or substantial influence	32.72	22.08	20.73

Terms and conditions of transactions with related parties

- * All the related party transactions were made on terms equivalent to those that prevail in an arm's length transactions.
- * Parties identified by the Management and relied upon by the auditors.

No amount in respect of related parties have been written off/back or are provided for.

NOTE NO. 39

(₹ in Lakhs)

Leases - Operating leases as lessee:	Year ended 31st March 2018	Year ended 31st March 2017
The company has taken commercial premises under cancellable operating leases:		
The rental expenses recognised in the statement of Profit and Loss for operating leases :		
(a) Minimum Rent	29.90	29.30
(b) Contingent Rent	Nil	Nil

Leases - Finance leases as lessee:

The company has entered into long-term leasing arrangements for land with government authority which are in the nature of finance lease. These arrangements do not involve any material recurring payments, hence other disclosures are not given.

NOTE NO. 40

- a) As at 31st March, 2018, there are no Micro, Small and Medium Enterprises, as defined in the Micro, Small, Medium Enterprises Development Act, 2006, to whom the Company owes dues on account of principal amount together with interest and accordingly no additional disclosures have been made.
- b) The above information regarding Micro, Small and Medium Enterprises has been determined to the extent such parties have been identified on the basis of information available with the Company. This has been relied upon by the auditors.

NOTE NO.41

Employee Benefit obligations

(A) Defined Contribution Plan

The Company has various schemes for long-term benefits such as provident fund and superannuation. In case of funded schemes, the funds are recognised by the Income tax authorities and administered through trustees /appropriate authorities. The Company's defined contribution plans are superannuation and employees' pension scheme (under the provisions of the Employees' Provident Funds and Miscellaneous Provisions Act, 1952) since the Company has no further obligation beyond making the contributions. The liability of the Company on the exempt Provident Fund managed by the trustees is restricted to the interest shortfall if any.

(₹ in Lakhs)

Particulars	Year ended 31st March 2018	Year ended 31st March 2017
Charge to the Statement of Profit and Loss based on contributions:		
Employees' Provident fund	33.22	30.96

(B) Defined Benefit Plan

In accordance with the provisions of the Payment of Gratuity Act, 1972, the Company has a defined benefit plan which provides for gratuity payments. The plan provides a lump sum gratuity payment to eligible employees at retirement or termination of their employment. The amounts are based on the respective employee's last drawn salary and the years of employment with the Company. Liabilities in respect of the gratuity plan are determined by an actuarial valuation, based upon which the Company makes annual contributions to the Group Gratuity cum Life Assurance Schemes administered by the LIC of India, a funded defined benefit plan for qualifying employees. Trustees adminster the contributions made by the Company to the gratuity scheme.

The most recent actuarial valuation of the defined benefit obligation along with the fair valuation of the plan assets in relation to the gratuity scheme was carried out as at March 31, 2018. The present value of the defined benefit obligations and the related current service cost and past service cost, were measured using the Projected Unit Credit Method.

Based on the actuarial valuation obtained in this respect, the following table sets out the details of the employee benefit obligation and the plan assets as at balance sheet date:

(₹ in Lakhs)

Parti	culars	As at 31 March 2018	As at 31 March 2017
		Gratuity	Gratuity
		(Funded plan)	(Funded plan)
(i)	Change in Defined Benefit Obligation		
	Opening defined benefit obligation	106.66	93.32
	Amount recognised in profit and loss		
	Current service cost	11.57	10.58
	Interest cost	7.08	6.93
	Amount recognised in other comprehensive income		
	Actuarial loss / (gain) arising from:		
	Demographic assumptions	-	-
	Financial assumptions	(14.38)	8.87
	Experience adjustment	3.25	(12.23)
	Other (Past Service cost)	14.66	-
	Benefits paid	(1.74)	(0.81)
	Closing defined benefit obligation	127.10	106.66

(₹ in Lakhs)

Parti	culars	As at 31 March 2018	As at 31 March 2017
		Gratuity	Gratuity
		(Funded plan)	(Funded plan)
(ii)	Change in Fair Value of Assets		
	Opening fair value of plan assets	50.81	40.89
	Adjustment to Opening fair value of plan assets	(0.27)	(0.25)
	Amount recognised in profit and loss:		
	Interest income	3.61	3.27
	Amount recognised in other comprehensive income:		
	Actuarial gain / (loss)		
	Return on Plan Assets, Excluding Interest Income	(3.21)	0.42
	Other:		
	Contributions by employer	8.50	7.29
	Benefits paid	(1.74)	(0.81)
	Closing fair value of plan assets	57.69	50.81
(iii)	Plan assets comprise the following		
		Unqouted	Unqouted
	Insurance fund (100%)	57.69	
(iv)	Principal actuarial assumptions used	%	%
	Discount rate	7.72	6.69
	Employee Attrition Rate [Past Service (PS)]:	-	-
	0 to 5	15.00	15.00
	5 to 10	10.00	10.00
	10 to 19	5.00	5.00
	19 to 40	-	-
	Future Salary growth rate	10.00	10.00

(v)	Amount recognised in the Balance Sheet	As at 31st March, 2018	As at 31st March, 2017	As at 1st April, 2016
	Present value of obligations as at year end	127.10	106.66	93.32
	Fair value of plan assets as at year end	57.69	50.81	40.89
	Net (asset) / liability recognised as at year end	69.41	55.85	52.43
	Recognised under:			
	Short term provisions	14.90	9.38	8.83
	Long term provisions	54.51	46.47	43.60
		69.41	55.85	52.43

(vi) Sensitivity analysis

Reasonably possible changes at the reporting date to one of the relevant actuarial assumptions, holding other assumptions constant, would have affected the defined benefit obligation by the amounts shown below.

(₹ in Lakhs)

Particulars	As at 31st N	/larch, 2018	As at 31st March, 2017	
	Increase Decrease		Increase	Decrease
Discount rate (1% movement) - Gratuity	(11.64)	13.92	(11.29)	13.61
Future salary growth (1% movement) - Gratuity	12.09	(10.40)	11.34	(10.25)

The above sensitivity analyses have been calculated to show the movement in defined benefit obligation in isolation and assuming there are no other changes in market conditions at the reporting date. In practice, generally it does not occur. When we change one variable, it affects to others. In calculating the sensitivity, project unit credit method at the end of the reporting period has been applied.

(vii) Expected future cash flows

Particulars	Less than a	Between	Between 2-5 years	Over 5 years	(₹ in Lakhs) Total
As at 31st March, 2018					
Defined benefit obligations (Gratuity)	27.29	9.39	14.71	61.55	112.94
					(₹ in Lakhs)
Particulars	Less than a year	Between 1-2 years	Between 2-5 years	Over 5 years	Total
As at 31st March, 2017					
Defined benefit obligations (Gratuity)	17.92	7.92	13.61	52.67	92.11

Other long-term employee benefits:

Compensated absences are payable to employees at the rate of daily basic salary and other components for each day of accumulated leave partially at the year end and partially on death or on resignation or upon retirement. The charge towards compensated absences for the year ended 31st March, 2018 based on actuarial valuation using the projected accrued benefit method is ₹ 29 lakhs (31st March 2017: ₹ 4 lakhs).

NOTE NO. 42 Contingent Liabilities and Commitments

					(₹ in Lakhs)
		Particulars	As at	As at	As at
			31st March 2018	31st March 2017	1st April 2016
(i)	Con	tingent Liabilities			
	a)	Guarantees given by the Company's bankers on behalf of the Company for the Company	12.73	-	-
	b)	other money for which the Company is contigently liable:			
		(1) Letter of Credit outstanding	2,774.29	1,051.58	2,118.84
		(2) Sales Tax (See Note 42.1)	27.03	27.03	27.03
		(3) Income Tax		<u>-</u> _	0.21
			2,814.05	1,078.61	2,146.08

(₹ in Lakhs)

		Particulars	As at 31st March 2018	As at 31st March 2017	As at 1st April 2016
(ii)	Con	nmitments			
	a)	Estimated amount of contracts remaining to be executed on capital account and not provided for	-	-	-
	b)	Uncalled liability on shares and other investments partly paid	-	-	-
	c)	Other commitments (see Note 42.2)	-	-	-
			2,814.05	1,078.61	2,146.08

- 42.1 The figure of ₹ 27.03 lakhs is as per the orders dated April 10, 2003 of the Assistant Commissioner of Sales Tax (Appeals), Thane. Thereafter, the Company had preferred an appeal before the Maharashtra Sales Tax Tribunal, which has passed its orders on August 27, 2009. However, the Company has not yet received the revised assessment orders giving effect to the above referred Tribunal orders. The Company has filed a Writ Petition before the Honourable High Court of Bombay contesting the Tribunal order.
- 42.2 The Company has imported certain raw materials and chemicals under the Advance Authorisation/License scheme without payment of duty subject to fulfilment of specified export obligations. However, the Company has yet to fulfil certain portion of these export obligations within the stipulated validity period. On a forward basis, the Company's management is confident of fulfilling these export obligations within the stipulated validity period and hence, no provision for the duty payable, in case the export obligation is not fulfilled, has been made in the accounts.

NOTE NO.43

Payment to Auditors

			(₹ in Lakhs)
Particulars		Year ended	Year ended
		31st March 2018	31st March 2017
Statutory Auditors			
- Audit Fees		5.50	5.50
- For Tax Audit		-	1.50
- For Taxation Matters		-	2.25
- For Company Law matters		0.50	-
- For Quarterly-Limited Review/Audit		0.50	0.50
- For Other services - Certification, etc.		-	-
- For reimbursement of expenses			0.04
	Total	6.50	9.79

NOTE NO. 44

Expenditure on In-house research and Development facility

Particulars	Year ended 31st March 2018	(₹ in Lakhs) Year ended 31st March 2017
Research and Development Cost/Expenditure		
- Revenue	288.90	264.34
- Capital	17.27	31.53
Total of Research and Development Cost/Expenditure	306.17	295.87



Notes on Financial Statements for the Financial year ended on March 31, 2018

During the financial year 2012-2013, the Company had set up an in-house Research and Development facility at A-514, TTC Industrial Area, Mahape, Navi Mumbai 400701. This facility has commenced research and development work on May 1, 2012. The facility has been recognised by the Department of Scientific and Industrial Research, Ministry of Science and Technology, Government of India vide its letter dated December 31, 2012 upto December 31, 2015 and vide its letter dated April 1, 2015 upto March 31, 2018.

NOTE NO. 45

Nature of Security in respect of Short Term secured Loan

(₹ in Lakhs)

Particulars	As at	As at	As at
	31st March, 2018	31st March, 2017	1st April, 2016
Buyers Credit (In Foreign Currency)	244.38	-	210.77
Secured by way of hypothecation of Inventories, Receivables, other current assets and on all the present and future movable Plant and Machinery of the Company.			

NOTE NO.46

CORPORATE SOCIAL RESPONSIBILITY (CSR) ACTIVITY:

(₹ in Lakhs)

Particulars	Year ended 31st March 2018	Year ended 31st March 2017
Total Expenditure towards CSR activity	57.42	58.21
Amount required to be spent u/s 135 of Compaines Act, 2013	64.25	61.02
Excess/(Short)	(6.83)	(2.81)

NOTE NO. 47

EVENTS AFTER THE REPORTING PERIOD

The Board of Directors have recommended a final dividend of ₹ 2.75 (55 %) per equity share of ₹ 5/-each. The cash outgo on account of final dividend and dividend tax will be ₹ 830.67 Lakhs.

Previous year's figures have been regrouped/reclassified wherever necessary to correspond with the current year's classification/disclosure.

As per our report of even date attached

For JAYANTILAL THAKKAR & CO.

BIPIN SHAH

JASVANTLAL SHAH DARSHAN RAMPARIYA ASHWINI AMBRALE

For ANUH PHARMA LTD.

Company Secretary

(Firm Reg. No. 104133W) VIRAL A. MERCHANT

Chartered Accountants

Membership No: 116279

Managing Director (DIN: 00083244)

Chairman (DIN: 00372600) Chief Financial Officer

Mumbai: 25th May, 2018

Mumbai: 25th May, 2018

ANUH PHARMA LTD.

CIN: L24230MH1960PLC011586

Registered office: 3-A Shivsagar Estate, North Wing, Dr. Annie Besant Road, Worli, Mumbai 400 018
Tel: +91 22 6622 7575; Fax: +91 22 6622 7600; Website: www.anuhpharma.com; Email: anuh@sk1932.com

ATTENDANCE SLIP

58th Annual General Meeting - Friday, August 03, 2018 at 03.00 P.M.

PLEASE FILL ATTENDANCE SLIP AND HAND IT OVER AT THE ENTRANCE OF THE MEETING HALL Joint Shareholders may obtain additional Slip at the venue of the Meeting.

I hereby record my presence at the 58TH ANNUAL GENERAL MEETING of the Company held on Friday, 03rd August, 2018 at 3.00 PM at Hall of Harmony, Nehru Centre, Dr. Annie Besant Road, Worli, Mumbai - 400018. Name and Registered Address of the Shareholder Name(s) of the Joint Shareholder(s), if any Name of the Proxy/Representative, if any Registered DP ID* Registered Folio No. Registered Client ID* No. of Shares held Signature of the Shareholder/Proxy * Applicable for investors holding shares in electronic form. **PROXY FORM** (FORM NO. MGT - 11) [Pursuant to Section 105(6) of the Companies Act, 2013 and rule 19(3) of the Companies (Management and Administration) Rules, 2014] CIN : L24230MH1960PLC011586 Name of the Company : ANUH PHARMA LTD. : 3-A Shivsagar Estate, North Wing, Dr. Annie Besant Road, Worli, Mumbai 400 018 Registered office Name of the Member(s) Registered Address E-mail ID Folio No. / *Client ID *DP ID I/We, being the Member(s) of shares of Anuh Pharma Ltd., hereby appoint: 1) Name:-Address:-Having Email Id -— or failing him/her 2) Name:-Address:----- or failing him/her Having Email Id -3) Name:-Address:-Having Email Id -

whose signature(s) are appended below as my/our proxy to attend and vote (on a poll) for me/us and on my/our behalf at the **58th Annual General Meeting** of the Company, to be held on Friday, 03rd August, 2018 at 03.00 PM at Hall of Harmony, Nehru Centre, Dr. Annie Besant Road, Worli, Mumbai – 400018 and at any adjournment thereof in respect of such resolutions as are indicated below:

Resolution Nos.	Particulars of Resolution	For	Against
1.	Adoption of Audited Financial Statements and Reports of the Board of Directors and Auditors thereon, for the financial year ended March 31, 2018		
2.	Declaration of Final Dividend on Equity Shares for the financial year 2017-18		
3.	Appointment of a Director in place of Mr. Samir J. Shah (DIN: 00157396) who retires by rotation and, being eligible offers himself for re-appointment		
4.	Appointment of a Director in place of Mr. Ketan L. Shah (DIN: 00083326) who retires by rotation and, being eligible offers himself for re-appointment		
5.	Ratification of remuneration of Mr. Ankit Kishor Chande, Cost Accountants (Certificate of Practice No. 34051) as a Cost Auditor for the financial year 2018-19		
6.	Approval of revision in remuneration of Mr. Bipin N. Shah, Managing Director (DIN: 00083244) of the Company		
7.	Approval of revision in remuneration of Mr. Ritesh Bipin Shah, Whole Time Director & Chief Executive Officer (DIN: 02496729) of the Company		
8.	Approval of revision in remuneration of Mr. Vivek Bipin Shah, Whole Time Director & Chief Executive Officer – R & D (DIN: 02878724) of the Company		

Signed this day of	2018.	Affix a ₹ 1/- Revenue Stamp
		Signature of Shareholder across Revenue Stamp
Signature of first proxy holder	Signature of second proxy holder	Signature of third proxy holder
* Applicable for investors holding shares in ele	notronia form	

$\mbox{\ensuremath{^{\star}}}$ Applicable for investors holding shares in electronic form.

Notes:

- (1) This form of proxy in order to be effective should be duly completed and deposited at the Registered Office of the Company not less than 48 hours before the commencement of the Meeting.
- (2) A Proxy need not be a Member of the Company.
- (3) It is optional to indicate your preference, if you leave the for or against column blank against any or all resolution, your proxy will be entitled to vote in the manner as he / she may deem appropriate.
- (4) A person can act as a proxy on behalf of Members not exceeding fifty and holding in the aggregate not more than 10% of the total Share Capital of the Company carrying voting rights. A Member holding more than 10% of the total Share Capital of the Company carrying voting rights may appoint a single person as proxy and such person shall not act as a proxy for any other person or shareholder.
- (5) Appointing a proxy does not prevent a Member from attending the Meeting in person if he so wishes.
- (6) In the case of joint holders, the signature of any one holder will be sufficient, but names of all the joint holders should be stated.

NOTES

LIST OF API'S MANUFACTURED BY ANUH PHARMA LTD.

MACROLIDES

- Erythromycin 11,12
 Carbonate
- Erythromycin Base

 CEP Available
- Erythromycin Estolate

 Cofepris Certified
- Erythromycin Propionate
- Erythromycin Ethyl Succinate
 - EU GMP Available
 - CEP Available
- Erythromycin Phosphate
- Erythromycin Stearate

 Cofepris Certified

ANTI MALARIAL

- Sulfadoxine
 WHO Prequalified
- Pyrimethamine

EXPECTORANT

Ambroxol HCL

QUINOLONES

Moxifloxacin HCL

HIGHER MACROLIDES

Azithromycin

INTERMEDIATES

- Erythromycin Oxime Base
- Iminoether (Int. of Azithromycin)
- Silylester (Int. of Clarithromycin)

ANTI TB

- Pyrazinamide
 - EU GMP Available
 - CEP Available
- WHO Prequalified
- Isoniazid

ANTI BACTERIAL

- Chloramphenicol
- Chloramphenicol Palmitate

ANTI HYPERTENSION

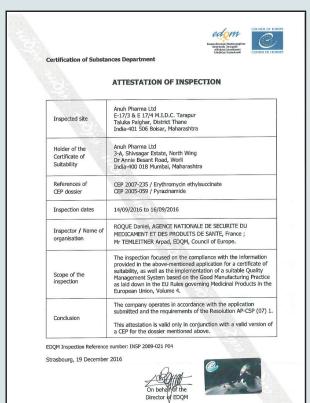
- · Losartan Potassium
- Telmisartan

CORTICOSTEROIDS

- Beclomethasone
 Dipropionate
- Betamethasone Acetate
- Betamethasone Dipropionate
- Betamethasone
 Sodium Phosphate
- Betamethasone
 Valerate
- Clobetasone Butyrate
- Clobetasol Propionate
- Deflazacort
- Dexamethasone Acetate
- Dexamethasone
 Sodium Phosphate
- Mometasone Furoate
- Prednisolone Acetate
- Prednisolone
 Sodium Phosphate
- Halobetasol
 Propionate
- Triamcinolone Base
- Triamcinolone Acetonide
- Methyl Prednisolone



1. EDQM Attestation of Inspection



2. EU GMP Certificate



3. WHO PQ Pyrazinamide



20 AVENUE APPIA - CH-1211 GENEVA 27 - SWITZERLAND - TEL CENTRAL +41 22 791 2111 - FAX CENTRAL +41 22 791 3111 - WWW. WHO. IN

Confirmation of WHO

idrocs: 7 Allée Kastner, CS 30026

Active Pharmaceutical Ingredient Prequalification (CPQ)

10 June 2016 WHOAPI-158 WHO prequalification number: Active pharmaceutical ingredient (API):

FPS/136-01 version 01

Storage conditions

Do not store above 30°C, protect from light

API Manufacturers:

Anuh Pharma. Limited Manufacturing Block - NP-I E17/3 & 17/4 MIDC Tarapur, Biosar Thane - 401506 Maharashtra

API Intermediate manufacturers: (in addition to the API manufacturers above)

This is to confirm that Pyrazinamide, manufactured by Anuh Pharma Ltd, has been prequalified by the World Health Organization (WHO). Further information on the API prequalification procedure can be located on the Prequalification Team - Medicines Assessment web positions that the production of the Proposition of the

API prequalification provides an assurance that the supplied API is of good quality. The comprehensive evaluation procedure has two components: assessment of the API master file (APIMF) to verify compliance with WHO norms and standards, and assessment of the sites of API manufacture to verify compliance with WHO GMP requirements.


The decision to prequalify Pyrazinamide, manufactured by Anuh Pharma Ltd, is particular to the specific details assessed during evaluation, such as sites of manufacture, method of manufacture, control of the API and retest period.

世界卫生组织 • منظمة الصحة العالمية

Organisation mondiale de la Santé • Всемирная организация здравоохр ия • Organización Mundial de la Salud

Page 1 of 6

4. WHO PQ Sulfadoxine



The decision to prequalify Sulfadoxine, manufactured by Anuh Pharma Ltd, is particular to the specific details assessed during evaluation, such as sites of manufacture, method of manufacture, control of the API and retest period.

世界卫生组织 • منظمة الصحة العالمية

Page 1 of 7

Organisation mondiale de la Santé • Всемирная организация здравс


ия • Organización Mundial de la Salud



1. CEP of Erythromycin Ethylsuccinate




2. WHO GMP Certificate



3. CEP of Erythromycin Base



4. CEP of Pyrazinamide



NEW PLOT E-18, BOISAR, TARAPUR – UNDER CONSTRUCTION







ANAAJ VITARAN YOJANA THROUGH IMPLEMENTING AGENCY - SWAJAN FOUNDATION

SERVING SOCIETY..... FOR BETTER TOMORROW





DONATED BUBBLE CPAP WITH HUMIDIFIER TO BYL NAIR HOSPITAL, MUMBAI THROUGH IMPLEMENTING AGENCY - SEVANTILAL KANTILAL TRUST





DONATED PLAY GROUND EQUIPMENTS TO SHABRI CHHATRALAYA, KAPRADA THROUGH IMPLEMENTING AGENCY - SHRI. K. M. SONAWALA CHARITABLE TRUST





CONSTRUCTION OF SCIENCE COLLEGE AT PATAN, NORTH GUJARAT THROUGH IMPLEMENTING AGENCY - SEVANTILAL KANTILAL TRUST



Registered Office:

3-A, Shivsagar Estate, North Wing, Dr. Annie Besant Road, Worli, Mumbai 400 018

Tel: 022 6622 7575 | Fax: 022 6622 7600 | Email: anuh@sk1932.com | Web: www.anuhpharma.com
CIN: L24230MH1960PLC01186

Manufacturing Unit:

E17/3, 17/4, MIDC, Boisar, Tarapur, Taluka, Thane 401 506. Tel: 07410055574/75

R&D Unit:

A-514, TTC Industrial Area, MIDC, Mahape, Navi Mumbai 400 701

Tel: 022 4119 3333 | Fax: 022 4119 3300 | Email: research@anuhpharma.com | Web: www.aplrnd.com